Nevada System of Higher Education Single Audit Report For the Year Ended June 30, 2011



University of Nevada, Reno College of Southern Nevada Western Nevada College University of Nevada, Las Vegas Great Basin College Desert Research Institute

Nevada State College Truckee Meadows Community College System Administration

BOARD OF REGENTS

Jason Geddes, Chair	Reno
Kevin J. Page, Vice Chair I	Las Vegas
Mark Alden	Las Vegas
Andrea Anderson I	Las Vegas
Robert J. Blakely	Las Vegas
Cedric Crear	Las Vegas
Mark W. Doubrava	Las Vegas
Ron Knecht	arson City
James Dean Leavitt	Las Vegas
Kevin C. Melcher	Elko
Jack Lund Schofield	Las Vegas
Rick Trachok	Reno
Michael Wixom I	Las Vegas

ADMINISTRATION

Daniel J. Klaich, LLM	
Neal Smatresk, Ph.D.	President University of Nevada, Las Vegas
Marc Johnson, Ph.D.	President University of Nevada, Reno
Lynn Mahlberg, MBA	President Great Basin College
Carol A. Lucey, Ph.D	President Western Nevada College
Bart Patterson, JD	President Nevada State College
Michael Richards, Ph.D	President College of Southern Nevada
Maria C. Sheehan, EdD	President kee Meadows Community College
Stephen G. Wells, Ph.D	President Desert Research Institute

The Nevada System of Higher Education does not discriminate on the basis of sex, race, color, religion, handicap, or national origin in the educational programs or activities which it operates.

NEVADA SYSTEM OF HIGHER EDUCATION SINGLE AUDIT REPORT

FOR THE YEAR ENDED JUNE 30, 2011 TABLE OF CONTENTS

	<u>PAGE NO.</u>
INTRODUCTION	
Background	1 - 3
FINANCIAL STATEMENTS	
For the year ended June 30, 2011	
(Report of Independent Auditors – pages 9 - 10)	5 - 65
SUPPLEMENTARY SCHEDULE OF EXPENDITURES OF FEDERAL AWARDS FOR	
THE YEAR ENDED JUNE 30, 2011	66 - 178
NOTES TO SUPPLEMENTARY SCHEDULE OF EXPENDITURES OF	
FEDERAL AWARDS	79 – 180
REPORT OF INDEPENDENT AUDITORS ON INTERNAL CONTROL OVER FINANCIAL	
REPORTING AND ON COMPLIANCE AND OTHER MATTERS BASED ON AN AUDIT OF	F
FINANCIAL STATEMENTS PERFORMED IN ACCORDANCE WITH GOVERNMENT	
AUDITING STANDARDS1	81 - 182
REPORT OF INDEPENDENT AUDITORS ON COMPLIANCE WITH REQUIREMENTS	
THAT COULD HAVE A DIRECT AND MATERIAL EFFECT ON EACH MAJOR PROGRA	M
AND ON INTERNAL CONTROL OVER COMPLIANCE IN ACCORDANCE WITH	
OMB CIRCULAR A-133	83 - 185
SCHEDULE OF FINDINGS AND QUESTIONED COSTS FOR THE	
YEAR ENDED JUNE 30, 2011	86 - 221
SUMMARY SCHEDULE OF PRIOR AUDIT FINDINGS	22 - 243

(This Page Intentionally Left Blank)

(AUDIT COMMITTEE 12/01/11) Ref. A-4, Page 4 of 247

NEVADA SYSTEM OF HIGHER EDUCATION SINGLE AUDIT REPORT FOR THE YEAR ENDED JUNE 30, 2011

INTRODUCTION

BACKGROUND

The Nevada System of Higher Education (NSHE) is a state-supported, land grant institution established by the Nevada State Constitution of 1864. It began instruction in 1874. NSHE is fully accredited by the Northwest Association of Schools and Colleges. Nine separate institutions comprise the NSHE and include:

- University of Nevada, Reno (UNR)
- University of Nevada, Las Vegas (UNLV)
- Nevada State College (NSC)
- Desert Research Institute (DRI)
- Truckee Meadows Community College (TMCC)
- College of Southern Nevada (CSN)
- Western Nevada College (WNC)
- Great Basin College (GBC)
- Nevada System of Higher Education Administration

There are eight controllers' offices within the NSHE located in Reno, Carson City, Elko, Las Vegas and Henderson.

The controllers' offices are responsible for the financial management of research grants. The Office of Contracts and Grants within the respective controllers' offices are responsible for the maintenance of financial records and compliance with terms and conditions of the grants that are generally applicable. Compliance with terms and conditions applicable to certain grants and other agreements is the specific responsibility of the relevant principal investigator.

In addition to the controllers' offices, one business center (Business Center North (BCN) in Reno) and purchasing offices at UNLV and CSN provide the purchasing and property management functions for the NSHE institutions.

The major units of UNR include the College of Agriculture, Biotechnology and Natural Resources, College of Business Administration, College of Education, College of Engineering, College of Human and Community Services, College of Liberal Arts, College of Science, Cooperative Extension, Graduate School, Reynolds School of Journalism and the School of Medicine. UNR offers major fields of study leading to baccalaureate and advanced degrees through the academic departments in the various schools and colleges.

UNLV offers major fields of study in different academic departments leading to baccalaureate and advanced degrees through academic departments in the following colleges and schools: Business, Education, Fine Arts, Graduate, Division of Health Sciences, Honors, Hotel Administration, Liberal Arts, Sciences, University College and Urban Affairs. UNLV is also home to a Dental and Law school.

Research activities are conducted primarily at UNR, UNLV and DRI. NSHE has been awarded research grants by various Federal agencies. The primary agencies from which these funds were received during the year ended June 30, 2011 were:

Department of Agriculture

Department of Commerce

Department of Defense

Department of Education

Department of Energy

Department of Veteran Affairs

Environmental Protection Agency

Department of Health and Human Services

Department of Homeland Security

Department of Housing and Urban Development

Department of Interior

Department of Justice

National Aeronautics and Space Administration

National Endowment for the Humanities

National Science Foundation

Department of State

Department of Transportation

In addition, student financial aid funds were received under the Federal campus-based and Pell programs.

(This Page Intentionally Left Blank)

(AUDIT COMMITTEE 12/01/11) Ref. A-4, Page 8 of 247

Nevada System of Higher Education Financial Statements



June 30, 2011 and 2010

BOARD OF REGENTS

Jason Geddes, Chair	Reno
Kevin J. Page, Vice Chair	Las Vegas
Mark Alden	Las Vegas
Andrea Anderson	Las Vegas
Robert J. Blakely	Las Vegas
Cedric Crear	Las Vegas
Mark W. Doubrava	Las Vegas
Ron Knecht.	Carson City
James Dean Leavitt	Las Vegas
Kevin C. Melcher	Elko
Jack Lund Schofield	Las Vegas
Rick Trachok	Reno
Michael Wixom	Las Vegas

ADMINISTRATION

Daniel J. Klaich, LLM
Neal Smatresk, Ph.DPresident University of Nevada, Las Vegas
Marc Johnson, Ph.DPresident University of Nevada, Reno
Lynn Mahlberg, MBA President Great Basin College
Carol A. Lucey, Ph.DPresident Western Nevada College
Bart Patterson, JDPresident Nevada State College
Michael Richards, Ph.D. President College of Southern Nevada
Maria C. Sheehan, EdD. President Truckee Meadows Community College
Stephen G. Wells, Ph.DPresident Desert Research Institute

The Nevada System of Higher Education does not discriminate on the basis of sex, race, color, religion, handicap, or national origin in the educational programs or activities which it operates.

Nevada System of Higher Education Financial Statements and Report of Independent Auditors As of and for the Years Ended June 30, 2011 and 2010

Contents

Report of Independent Auditors1-2
Management's Discussion and Analysis3-1
Financial Statements 13
Statements of Net Assets
Statements of Revenues, Expenses and Changes in Net Assets 14
Statements of Cash Flows
Notes to Financial Statements
Supplemental Information
Combining Schedules of Net Assets
Combining Schedules of Revenues, Expenses and Changes in Net Assets

(This Page Intentionally Left Blank)

(AUDIT COMMITTEE 12/01/11) Ref. A-4, Page 12 of 247



Audit • Tax • Advisory

www.GrantThornton.com

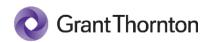
Grant Thornton LLP 100 W Liberty Street, Suite 770 Reno, NV 89501-1965 T 775.786.1520 F 775.786.7091

Report of Independent Certified Public Accountants

Board of Regents Nevada System of Higher Education

We have audited the accompanying financial statements of the Nevada System of Higher Education (the "System"), as of and for the years ended June 30, 2011 and 2010, as listed in the table of contents. These financial statements are the responsibility of the System's management. Our responsibility is to express our opinion on these financial statements based on our audit. We did not audit the financial statements of the DRI Research Foundation, DRI Research Parks, Ltd., Truckee Meadows Community College Foundation, Great Basin College Foundation, College of Southern Nevada Foundation, and the Nevada State College Foundation, which collectively represent 4.6% percent of the assets, 4.5% percent of the net assets and 4.5% percent of the operating revenues of the aggregate discretely presented component units, for the year ended June 30, 2011 and 4.6% percent of the assets, 4.5% percent of the net assets and 5.0% percent of the operating revenues of the aggregate discretely presented component units as of and for the year ended June 30, 2010 as described in Note 22 "System Related Organizations" in the accompanying financial statements. Those financial statements were audited by other auditors whose reports have been furnished to us, and in our opinion, insofar as they relate to the amounts included for those component units is based solely on the reports of other auditors.

We conducted our audits in accordance with auditing standards generally accepted in the United States of America established by the American Institute of Certified Public Accountants and the standards applicable to financial audits contained in Government Auditing Standards, issued by the Comptroller General of the United States. Those standards require that we plan and perform the audit to obtain reasonable assurance about whether the financial statements are free of material misstatement. The financial statements of the Practice Plans, DRI Research Parks, Ltd., DRI Research Foundation, Truckee Meadows Community College Foundation, College of Southern Nevada Foundation, Great Basin College Foundation and Nevada State College Foundation, were not audited in accordance with Government Auditing Standards for the years ended June 30, 2011 and 2010. An audit includes consideration of internal control over financial reporting as a basis for designing audit procedures that are appropriate in the circumstances, but not for the purpose of expressing an opinion on the effectiveness of the System's internal control over financial reporting. Accordingly, we express no such opinion. An audit also includes examining, on a test basis, evidence supporting the amounts and disclosures in the financial statements, assessing the accounting principles used and the significant estimates made by management, as well as evaluating the overall financial statement presentation. We believe that our audits provide a reasonable basis for our opinions.



In our opinion, the financial statements referred to above present fairly, in all material respects, the respective financial position of the business-type activities and the aggregate discretely presented component units of the System, as of June 30, 2011 and 2010, and the respective changes in financial position and cash flows, where applicable, thereof for the year then ended in conformity with accounting principles generally accepted in the United States of America.

In accordance with Government Auditing Standards, we have also issued our report dated November 1, 2011 on our consideration of the System's internal control over financial reporting and on our tests of its compliance with certain provisions of laws, regulations, contracts, and grant agreements and other matters for the year ended June 30, 2011. The purpose of that report is to describe the scope of our testing of internal control over financial reporting and compliance and the results of that testing, and not to provide an opinion on the effectiveness of the System's internal control over financial reporting or on compliance. That report is an integral part of an audit performed in accordance with Government Auditing Standards and should be considered in assessing the results of our audit.

The Management's Discussion and Analysis listed in the table of contents are not a required part of the basic financial statements but are supplementary information required by accounting principles generally accepted in the United States of America. We and the other auditors have applied certain limited procedures, which consisted principally of inquiries of management regarding the methods of measurement and presentation of the required supplementary information. However, we did not audit the information and express no opinion on it.

Our audit was conducted for the purpose of forming opinions on the financial statements that collectively comprise the System's basic financial statements. The accompanying supplementary information listed in the table of contents is presented for purposes of additional analysis and is not a required part of the basic financial statements. The accompanying Schedule of Expenditures of Federal Awards is presented for purposes of additional analysis as required by the U.S. Office of Management and Budget Circular A-133, *Audits of States, Local Governments, and Non-Profit Organizations*, and is also not a required part of the basic financial statements of the System. The supplementary information has been subjected to the auditing procedures applied in the audit of the basic financial statements and, in our opinion, are fairly stated in all material respects in relation to the basic financial statements taken as a whole.

Reno, Nevada November 1, 2011

Grant Thouston LLP

Nevada System of Higher Education

System Administration 5550 West Flamingo Road, Suite C-1 Las Vegas, NV 89103-0137 Phone: 702-889-8426 Fax: 702-889-8492



System Administration 2601 Enterprise Road Reno, NV 89512-1666 Phone: 775-784-4901 Fax: 775-784-1127

rax: //3-/84-112/

MANAGEMENT'S DISCUSSION AND ANALYSIS

This section of the Nevada System of Higher Education's (the "System") annual financial information presents management's discussion and analysis of the financial standing as of June 30, 2011. This section provides a brief overview of noteworthy financial activity, identifies changes in financial position, and assists the reader in focusing on significant financial issues that occurred during the year ended June 30, 2011, with comparative information as of June 30, 2010 and June 30, 2009.

Since this discussion provides summary level financial information, it should be read in conjunction with the System's financial statements and accompanying footnotes that follow this section. Responsibility for the financial statements, footnotes and this discussion rests with System management. All amounts included in this discussion are presented in thousands of dollars.

SYSTEM AND SYSTEM RELATED ORGANIZATIONS

The System is a consolidation of the following 8 institutions of public higher education in Nevada and the Nevada System of Higher Education Administration entity:

University of Nevada, Reno
Desert Research Institute
Truckee Meadows Community College
Western Nevada College
Great Basin College
University of Nevada, Las Vegas
College of Southern Nevada
Nevada State College

This annual financial report and statements include the above institutions of the System as well as certain other organizations, also called component units, that have a significant relationship with the institutions. These component units are related tax exempt organizations primarily founded to foster and promote the growth, progress, and general welfare of the institutions. They exist to solicit, receive and administer gifts and donations for the institutions or, in the case of the University of Nevada School of Medicine Practice Plans, to facilitate patient care activities. The System component units are as follows:

University of Nevada, Reno Foundation
Athletic Association University of Nevada
Athletic Association University of Nevada Endowment Fund
University of Nevada School of Medicine Practice Plans
Desert Research Institute Foundation
Desert Research Institute Research Parks LTD
Truckee Meadows Community College Foundation
Western Nevada College Foundation
Great Basin College Foundation
University of Nevada, Las Vegas Foundation
College of Southern Nevada Foundation
Nevada State College Foundation

Component units issue separate audited or reviewed financial statements from the System.

SYSTEM FINANCIAL HIGHLIGHTS

- Total net assets increased 4.8% from \$2,150,623 to \$2,253,126;
- Capital Assets increased 0.8% from \$1,969,992 to \$1,986,114;
- Operating revenues increased 4.1% from \$731,406 to \$761,162
- Non-operating revenues increased 2.0% from \$736,304 to \$750,691; and
- Operating expenses increased 1.4% from \$1,403,365 to \$1,422,884.

USING THIS REPORT

This report consists of a series of financial statements prepared in accordance with the Governmental Accounting Standards Board Statement No. 35, *Basic Financial Statements-and Management's Discussion and Analysis-for Public Colleges and Universities.* These statements focus on the financial condition of the System, the results of operations, and the cash flows of the System as a whole.

One of the most important questions asked about System finances is whether the System as a whole is better off or worse off as a result of the year's activities. There are three key components to answering this question. They are the Statement of Net Assets; the Statement of Revenues, Expenses and Changes in Net Assets; and the Statement of Cash Flows. These statements present financial information in a form similar to that used by corporations. The System's net assets (the difference between assets and liabilities) is an important gauge of the System's financial health when considered with non-financial facts such as enrollment levels and the condition of the facilities.

The Statement of Net Assets includes all assets and liabilities. It is prepared under the accrual basis of accounting, whereby revenues and assets are recognized when the service is provided and expenses and liabilities are recognized when a third party provides the services, regardless of when cash is exchanged.

The Statement of Revenues, Expenses, and Changes in Net Assets presents the revenues earned and expenses incurred during the year. Activities are reported as either operating or non-operating. All things being equal, a public higher education system's dependency on state appropriations will usually result in operating deficits. This is because the financial reporting model classifies State appropriations as non-operating revenues. The utilization of long-lived assets,

referred to as Capital Assets, is reflected in the financial statements as depreciation, which amortizes the cost of an asset over its expected useful life.

Another important factor to consider when evaluating financial viability is the System's ability to meet financial obligations as they mature and come due. The Statement of Cash Flows presents information related to cash inflows and outflows summarized by operating, capital financing, non-capital financing, and investing activities.

CONDENSED FINANCIAL INFORMATION

ASSETS AND LIABILITIES

The Statement of Net Assets is a point-in-time financial statement presenting the financial position of the System as of June 30, 2011, with a comparison made to June 30, 2010 and June 30, 2009. This Statement presents end-of-year data for Assets (current and non-current), Liabilities (current and non-current), and Net Assets (assets minus liabilities).

System net assets (in \$1,000's)

			Increase/	Percent		Increase/	Percent
	2011	2010	(Decrease)	Change	2009	(Decrease)	Change
Assets							
Current Assets	\$677,583	\$565,081	\$112,502	20%	\$499,493	\$65,588	13%
Capital Assets	1,986,114	1,969,992	16,122	1%	1,915,412	54,580	3%
Other Assets	309,922	312,497	(2,575)	(1)%	318,258	(5,761)	-2%
Total Assets	2,973,619	2,847,570	126,049	4%	2,733,163	114,407	4%
Liabilities							
Current Liabilities	182,353	174,449	7,904	5%	187,725	(13,276)	-7%
Noncurrent Liabilities	538,140	522,498	15,642	3%	543,557	(21,059)	-4%
Total Liabilities	720,493	696,947	23,546	3%	731,282	(34,335)	-5%
Net Assets							
Invested in Capital							
Assets, Net of Debt	1,449,211	1,450,749	(1,538)	0%	1,382,189	68,560	5%
Restricted,							
nonexpendable	85,288	82,088	3,200	4%	80,211	1,877	2%
Restricted, expendable	245,196	250,762	(5,566)	(2)%	237,217	13,545	6%
Unrestricted	473,431	367,024	106,407	29%	302,264	64,760	21%
Total Net Assets	\$2,253,126	\$2,150,623	\$102,503	5%	\$2,001,881	\$148,742	7%

Assets

Total assets of the System increased by \$126 million, or approximately 4.4%. This increase occurred primarily in current assets. The increase in current assets is primarily due to an increase in the valuation of the short-term investments accounts. The increase in capital assets is reflective of System's ongoing priority of improving and expanding facilities to meet increases in enrollment driven student demand.

Liabilities

Total liabilities for the year increased by \$23.5 million; a \$7.9 million increase in current liabilities and \$15.6 million increase in non-current liabilities. The increase in current liabilities was primarily due to a \$3.6 million increase in deferred revenue caused by a shift in the process as institutions transition to Peoplesoft student information software, changes in the deferred revenue associated with grants and contracts and changes in enrollment levels/patterns. The increase in non-current liabilities was primarily driven by an increase in long-term debt as a result of \$32.7 million issuance of bonds for the UNR Living Learning Center.

Net Assets

Net assets are divided into three major categories. The first category, invested in capital assets - net of debt, provides the System's equity in property, plant, and equipment owned by the System. The next category is restricted net assets, which is presented as two subcategories: nonexpendable and expendable. The corpus of nonexpendable restricted resources is only available for investment purposes. Expendable restricted net assets are available for expenditure by the System, but must be spent for purposes as determined by donors and/or external entities that have placed time or purpose restrictions on the use of the assets. The final category is unrestricted net assets that are net assets available to the System for any lawful purpose.

Invested in Capital Assets

Net assets invested in capital assets - net of related debt, represent the System's capital assets net of accumulated depreciation and outstanding principal balances of debt attributable to the acquisition, construction, or improvement of those assets. The \$1.5 million or 0.11% decrease reflects the System's expenditures for development and renewal of its capital assets, offset by depreciation expense on capital assets and a net decrease in long-term debt. The decrease indicates a limited amount of construction of new facilities due to the economic conditions in the State.

Restricted, Nonexpendable/Expendable

The System's endowment funds consist of both permanent endowments and funds functioning as endowments or quasi-endowments.

Permanent endowments are those funds received from donors with the stipulation that the principal remain inviolate and be invested in perpetuity to produce income that is to be expended for the purposes stipulated by the donor.

Unrestricted Net Assets

Unrestricted net assets increased by \$106 million in 2011. Although unrestricted net assets are not subject to externally imposed stipulations, substantially all of the System's unrestricted net assets have been designated for various academic and research programs and initiatives, as well as capital projects. Funds functioning as an endowment consist of unrestricted funds that have been allocated by the System for long-term investment purposes, although amounts are not subject to donor restrictions requiring the System to preserve the principal in perpetuity. Programs supported by the endowment include scholarships, fellowships, professorships, research efforts and other important programs and activities.

System Related Organizations

Component	Entity	Net Assets	(in	\$1.000's)

	2011	2010	Increase/ (Decrease)	Percent Change	2009	Increase/ (Decrease)	Percent Change
Assets							
Current Assets	\$210,991	\$169,182	\$41,809	25%	\$189,677	(20,495)	(11)%
Capital Assets	3,233	2,792	441	16%	6,004	(3,212)	(53)%
Other Assets	220,616	204,685	15,931	8%	158,719	45,966	29%
Total Assets	434,840	376,659	58,181	15%	354,400	22,259	6%
Liabilities							
Current Liabilities	14,060	11,174	2,886	26%	11,421	(247)	(2)%
Non-Current Liabilities	8,806	9,612	(806)	(8)%	8,634	978	11%
Total Liabilities	22,866	20,786	2,080	10%	20,055	731	4%
Net Assets							
Invested in Capital	2,603	1,890	713	38%	2,961	(1,071)	(36)%
Assets Net of Debt							
Restricted, Nonexpendable	170,457	183,692	(13,235)	(7)%	154,267	29,425	19%
Restricted, Expendable	187,860	122,600	64,260	52%	128,335	(4,735)	(4)%
Unrestricted	51,054	46,691	4,363	9% _	48,782	(2,091)	(4)%
Total Net Assets	\$411,974	\$355,873	\$56,101	16%	\$334,345	\$21,528	6%

One of the critical factors in continuing the quality of the System's programs is the development and renewal of its capital assets. The eleven campus and athletic foundations, as System Related Organizations, continue to support the campuses in their long-range plans and provide support for construction of facilities. Changes in the above schedule primarily reflect the foundations' increase in investment income. The remaining changes can be attributed to a decrease in operating expenses.

REVENUES, EXPENSES AND CHANGES IN NET ASSETS

Changes in total net assets as presented on the Statement of Net Assets are based on the activity presented in the Statement of Revenues, Expenses, and Changes in Net Assets. The purpose of the statement is to present the revenues received by the System, both operating and non-operating, and the expenses paid by the System, operating and non-operating, as well as any other revenues, expenses, gains and losses received or spent by the System.

Generally speaking, operating revenues are received for providing goods and services to the various customers and constituencies of the System. Operating expenses are those expenses paid to acquire or produce the goods and services provided in return for the operating revenues and to carry out the mission of the System. Non-operating revenues are revenues received for which goods and services are not provided. For example state appropriations are considered non-operating because they are provided by the Legislature to the institution without the Legislature directly receiving commensurate goods and services for those revenues.

System Revenues, Expenses and Changes in Net Assets (in \$1,000's)

The Statement of Revenues, Expenses, and Changes in Net Assets reflect a positive year with an increase in the net assets at the end of the year.

	2011	2010	Increase/ Decrease	Percent Change	2009	Increase/ Decrease	Percent Change
Operating Revenues	2011	2010	Decrease	Change	2009	Decrease	Change
Student tuition and fees, net	\$328,805	\$302,887	\$25,918	9%	\$284,888	\$17,999	6%
Grants and contracts, Federal	186,353	174,000	12,353	7%	179,466	(5,466)	(3)%
Grants and contracts, Other	80,575	94,512	(13,937)	(15)%	87,624	6,888	8%
Sales and Services	137,189	140,444	(3,255)	(2)%	139,583	861	1%
Other	28,240	19,563	8,677	44%	16,511	3,052	18%
Total Operating Revenues	761,162	731,406	29,756	4%	708,072	23,334	3%
O							
Operating Expenses	(007.202)	(021 206)	24.014	(2)0/	(0.42, (1.5)	12 210	(1)0/
Employees comp/Benefits Utilities	(907,282)	(931,296)	24,014	(3)% (9)%	(943,615)	12,319 669	(1)%
	(34,203)	(37,542)	3,339	` /	(38,211)		(2)%
Supplies and Services	(287,746)	(263,646)	(24,100)	9%	(283,075)	19,429	(7)%
Scholarship and	(101.044)	(77,000)	(22.056)	200/	(51.157)	(2(, 921)	520/
Fellowships	(101,044)	(77,988)	(23,056)	30%	(51,157)	(26,831)	52%
Other	(52)	(38)	(14)	37%	- (0.6, 607)	(38)	100%
Depreciation	(92,557)	(92,855)	298	0% _	(86,687)	(6,168)	7%
Total Operating Expenses	(1,422,884)	(1,403,365)	(19,519)	1% _	(1,402,745)	(620)	0%
Non-Operating Revenues and Exp	penses						
State Appropriation	549,015	396,748	152,267	38%	619,609	(222,861)	(36)%
Federal Grants	100,769	268,935	(168,166)	(63)%	43,139	225,796	523%
Gifts	34,999	33,694	1,305	4%	34,346	(652)	(2)%
Investment Income (Loss), net	88,117	61,979	26,138	42%	(83,743)	145,722	(174)%
Disposal of Capital Asset	(1,626)	(2,476)	850	(34)%	(2,376)	(100)	4%
Interest Expense	(24,352)	(21,895)	(2,457)	11%	(21,464)	(431)	2%
Other Non-Operating							
Revenues (Expenses)	3,769	(681)	4,450	653%	14,634	(15,315)	105%
Total Non-Operating Revenues				_			
and Expenses	750,691	736,304	14,387	2%	604,145	132,159	22%
	750,071	750,504	- 1, 7				
Other Revenues (Expenses)	13,534	84,397	(70,863)	(84)%	(13,342)	97,739	733%
Other Revenues (Expenses) Net Assets	,	· ·		_	,	97,739	733%
Other Revenues (Expenses) Net Assets Increase (Decrease) in Net Assets	,	· ·		_	,	97,739	733% (243)%
Net Assets Increase (Decrease) in Net	13,534	84,397	(70,863)	(84)% _	(13,342)		
Net Assets Increase (Decrease) in Net Assets	13,534	84,397	(70,863)	(84)% _	(13,342)		

Operating revenues increased by \$29.8 million (4.1%) and operating expenses increased by \$19.5 million (1.4%), resulting in a decrease in the operating loss of \$10.2 million (1.5%).

Operating Revenue - Student Tuition and Fees increased 8.6% to \$328.8 million as a result of the Board of Regents approved tuition and fee increases and, to a lesser extent, enrollment growth. Federal grants and contracts experienced an increase of 7.1% to \$186.3 million while State, local and other grants and contracts decreased 14.7% to \$80.6 million.

A slight increase in operating expenses was driven by a large increase in Scholarship expense and Supplies expense being offset by decreases in Employee Compensation and Benefits, and Utilities. These decreases are a result of layoffs, position eliminations and furloughs in response to the budget cuts. The Scholarship expense increased 29.6% to \$101.0 million. This is a result of an

increasing number of students receiving financial aid awards and the institution commitment to providing aid to students during these tough economic times.

Non-operating net revenues increased by \$14.4 million. This was led by a significant increase in appropriations (\$152.3 million) and investment income, net (\$26.1 million) offset by significant decreases in non-operating federal grants (\$168.2 million). The changes in appropriations and non-operating federal grants were a result of Fiscal Year (FY) 10 American Reinvestment and Recovery Act (ARRA) funds being replaced by \$92.4 million in state appropriated general funds by the legislature. Other revenues and expenses decreased by \$70.9 million as a result of a decrease in state appropriations restricted for capital purposes of \$64.9 million and a decrease in capital gifts of \$7.5 million.

System Related Organizations

Component entities increased from 2010 to 2011, as shown in the following schedule.

	2011	2010	Increase/	Percent Change	2009	Increase/ Decrease	Percent Change
Operating Revenues	2011	2010	Decrease	Change	2007	Decrease	Change
Patient Revenue	58,614	\$61,334	(\$2,720)	(4)%	\$64,634	(\$3,300)	(5)%
Contract Revenue	7,355	8,848	(1,493)	(17)%	7,794	1,054	14%
Contributions	38,938	44,889	(5,951)	(13)%	62,622	(17,733)	(28)%
Campus Support	5,945	4,216	1,729	41%	6,030	(1,814)	(30)%
Other	5,408	5,476	(68)	(1)%	4,859	617	13%
Total Operating Revenues	116,260	124,763	(8,503)	(7)%	145,939	(21,176)	(15)%
Operating Expenses							
Program Expenses	(34,306)	(37,556)	3,250	(9)%	(53,599)	16,043	(30)%
Other Operating Expenses	(41,442)	(57,000)	15,558	(27)%	(37,992)	(19,008)	50%
Depreciation	(857)	(1,003)	146	(15)%	(1,118)	115	(10)%
Total Operating Expenses	(76,605)	(95,559)	18,954	(20)%	(92,709)	(2,850)	3%
Non-Operating Revenues and Expenses							
Investment Income (Loss), net	40,369	22,446	17,923	80%	(37,725)	60,171	(159)%
Payments to NSHE System	(37,832)	(49,295)	11,463	(23)%	(39,032)	(10,263)	26%
Other Non-Operating Revenues	(41)	119	(160)	(134)%	(1,754)	1,873	(107)%
Total Non-Operating Revenues & Expenses	2,496	(26,730)	29,226	(109)%	(78,511)	51,781	(66)%
Other Revenues							
Other Revenues	13,950	19,054	(5,104)	(27)%	13,242	5,812	44%
Net Assets							
Increase (decrease) in Net Assets	56,101	21,528	34,573	161%	(12,039)	33,567	(279)%
Net Assets, Beginning of Year	355,873	334,345	21,528	6%	346,384	(12,039)	(3)%
Total Net Assets, End of Year	\$411,974	\$355,873	56,101	16%	\$334,345	\$21,528	6%

CASH FLOWS (in \$1,000's)

Net cash flows increased primarily due to an increase in investment income. Cash used in operating activities decreased, reflecting NSHE's aggressive cost saving measures in response to the State budget cuts. Net operating cash flows (amount of cash used in operating activities) decreased 3.7%.

Cash flows used in capital financing activities indicated an increase of \$62.0 million, reflecting a decrease in the expenditure of cash on capital assets and the issuance of bonds for future asset projects. Cash generated through investing activities decreased by \$74.5 million. This category generally reflects investing activities during the year.

			Increase/	Percent		Increase/	Percent
	2011	2010	(Decrease)	Change	2009	(Decrease)	Change
Operating Activities	(\$562,752)	(\$584,420)	\$21,668	(4)%	(\$613,358)	\$28,938	(5)%
Non-Capital financing	686,107	694,445	(8,338)	(1)%	730,716	(36,271)	(5)%
Capital financing activities	(81,909)	(143,917)	62,008	(43)%	(121,888)	(22,029)	18%
Investing activities	(39,994)	82,164	(122,158)	(149)%	(17,032)	99,196	582%
Net increase (decrease) in cash	1,452	48,272	(46,820)		(21,562)	69,834	
Cash - Beginning of the year	200,835	152,563	48,272	_	174,125	(21,562)	
Cash- End of the year	\$202,287	\$200,835	\$1,452		\$152,563	\$48,272	

CAPITAL ASSET AND DEBT ADMINISTRATION

As of June 30, 2011, the System had invested \$1.986 billion in a broad range of capital assets, including equipment, buildings, machinery and equipment, library books and media, art and other valuable collections, intangible assets and land. This represents a net increase (including additions and deletions) of \$16.1 million over the June 30, 2010, total of \$1.97 billion.

During fiscal year 2011, NSHE issued \$32.7 million of new revenue bonds to fund the UNR Living Learning Center. As of June 30, 2011 the coverage on the University Revenue Bonds (pledged revenues to maximum annual debt service) was 4.41 times. For statutory purposes, the coverage was 1.63 times, above minimum required coverage of 1.10. NSHE issued a total of \$4.0 million in notes payable during fiscal year 2011.

FUTURE FINANCIAL EFFECTS

In the recent years the demand for higher education services has stabilized. In FY 11, the System realized a growth in student full time equivalent (FTE) enrollment of 0.53 percent systemwide compared to FY 10. In FY 11, student FTE enrollment changed from (2.56) to 16.7 percent at the state college and the community colleges. Student FTE enrollments increased at one of the state's two universities and decreased at the other in FY 11 at rates between (1.86) and 4.1 percent. Student enrollment counts are not yet available for the fall 2011 semester, but preliminary figures reflect that system-wide the number of FTE students should decrease slightly from fall 2010 levels, with some institutions growing slightly and some institutions anticipating slight decreases in FTE students.

The Legislatively approved NSHE operating budget includes state appropriations and authorized expenditures (State Supported Operating Budget), plus registration fee surcharges approved by the Board of Regents in June 2011, totals \$725.9 million in FY 12. This compares to a Legislatively approved amount, after budget reductions, of \$798.5 million in FY 11 and represents a 9.1% decrease. General fund only allocations for NSHE, after budget cuts, were \$558.9 million in FY 11 and are \$473.3 million in FY 12. This equals a reduction in general fund support of 18.1%. In FY11, general fund appropriations accounted for approximately 70.0% of the total State Supported Operating Budget and in FY 12 general fund appropriations account for approximately 65.2%. The remaining revenue sources budgeted in the state supported operating budget, including all non-appropriated sources, total \$252.6 million in FY 12 (34.8% of the total). This is an increase in dollars

of \$13.0 million and an increase in percentage of budget supported by non-general fund sources of approximately 5.4% over FY 11 budget.

As was the case in FY 11, student FTE enrollments will likely reflect growth at some of institutions in FY 12 and NSHE will be requesting the Interim Finance Committee, as authorized in Senate Bill 503 (2011), for authority to expend student fee revenues generated in excess of budgeted levels due to enrollments exceeding projections in FY 12. These funds will be utilized to augment existing state budgets for the affected institutions.

CAUTIONARY NOTE REGARDING FORWARD-LOOKING STATEMENTS

Certain information provided by the System, including statements written in this discussion and analysis or made orally by its representatives, may contain forward-looking statements as defined in the Private Securities Litigation Reform Act of 1995. Other than statements of historical facts, all statements that address activities, events or developments that the System expects or anticipates will or may occur in the future contain forward-looking information.

In reviewing such information it should be kept in mind that actual results may differ materially from those projected or suggested in such forward-looking information. This forward-looking information is based upon various factors and was derived using various assumptions. The System does not update forward-looking information contained in this report or elsewhere to reflect actual results, changes in assumptions, or changes in other factors affecting such forward-looking information.

(Remainder of this page left intentionally blank)

(This Page Intentionally Left Blank)

AS OF JUNE 30, 2011 AND 2010	S	ystem	System Related	Organizations
	<u>2011</u>	2010	2011	2010
<u>ASSETS</u>				
Current Assets	n 196765	¢ 120.027	Ф. 52.022	ft 42.550
Cash and cash equivalents	\$ 186,765 151	\$ 128,937 157	\$ 53,922 2,027	\$ 43,550 1,148
Restricted cash and cash equivalents Short-term investments	394,017	344,366	137,759	105,506
Accounts receivable, net	37,990	31,165	140	272
Receivable from U.S. Government	38,312	39,397	0	0
Receivable from State of Nevada	2,939	4,295	0	0
Pledges receivable, net	225	0	6,358	7,595
Patient accounts receivable, net	0	0	5,557	6,486
Current portion of loans receivable, net	2,014	1,635	0	78
Inventories	5,948	6,369	0	0
Deposits and deferred expenditures, current	9,222	8,454	1,318	554
Other T. 1.1.C	(77.592	306	3,910	3,993
Total Current Assets	677,583	565,081	210,991	169,182
Noncurrent Assets	20.245	ć 1 000		
Cash held by State Treasurer	30,347	64,899	0	0
Restricted cash and cash equivalents Receivable from State of Nevada	32,711	6,842 31,809	1,375 0	569 0
Restricted investments	3,472	0	30,897	30,888
Endowment investments	223,093	192,645	126,533	108,969
Deposits and deferred expenditures	7,557	5,339	0	0
Loans receivable, net	10,581	10,646	0	0
Capital assets, net	1,986,114	1,969,992	3,233	2,792
Pledges receivable	1,865	0	39,074	41,965
Other noncurrent assets	296	317	22,737	22,294
Total Noncurrent Assets	2,296,036	2,282,489	223,849	207,477
TOTAL ASSETS	2,973,619	2,847,570	434,840	376,659
LIABILITIES		 -		
Current Liabilities				
Accounts payable	38,056	36,574	3,752	2,529
Accrued payroll and related liabilities	28,350	27,948	1,406	1,496
Unemployment insurance and workers compensation	4,719	4,123	0	0
Current portion of compensated absences	31,402	30,897	0	13
Current portion of long-term debt	19,829	20,052	87	86
Current portion of obligations under capital leases	1,208	2,077	405	392
Accrued interest payable	11,995	11,140	0	0
Deferred revenue Funds held in trust for others	37,550	33,978 6,642	881 0	518
Due to affiliates	8,450 0	26	6,874	5,310
Other	794	992	655	830
Total Current Liabilities	182,353	174,449	14,060	11,174
Noncurrent Liabilities				
Refundable advances under federal loan programs	7,815	7,074	0	0
Compensated absences	16,977	15,144	0	0
Deferred revenue	0	0	2,121	2,398
Long-term debt	505,961	489,535	99	185
Obligations under capital leases	2,462	5,385	445	859
Due to State of Nevada	4,925	5,360	0	0
Other noncurrent liabilities	0	0	6,141	6,170
Total Noncurrent Liabilities	538,140	522,498	8,806	9,612
TOTAL LIABILITIES	720,493	696,947	22,866	20,786
NET ASSETS				
Net Assets				
Invested in capital assets, net of related debt	1,449,211	1,450,749	2,603	1,890
Restricted - Nonexpendable	85,288	82,088	223,756	183,692
Restricted - Expendable - Scholarships, research and	140,640	116,537	133,974	121,804
Restricted - Expendable - Loans	8,009	7,413	0	0
Restricted - Expendable - Capital projects	82,243	112,828	172	1,634
Restricted - Expendable - Debt service	14,304	13,984	0	0
Restricted - Expendable - Other Unrestricted	0 473,431	0 367,024	415 51,054	162 46,691
Cinconicica	4/3,431	<u> </u>		+0,091
TOTAL NET ASSETS	\$ 2,253,126	\$ 2,150,623	\$ 411,974	\$ 355,873
	 -			

FOR THE TEARS ENDED JUNE 30, 2011 AND 2010	System		System Related Organizations	
	<u>2011</u>	<u>2010</u>	<u>2011</u>	<u>2010</u>
Operating Revenues				
Student tuition and fees (net of scholarship allowance of \$91,504 and \$79,721)	\$ 328,805	\$ 302,887	\$ 0	\$ 0
Federal grants and contracts	186,353	174,000	0	0
State grants and contracts	35,345	36,934	0	0
Local grants and contracts	28,122	40,407	0	0
Other grants and contracts	17,108	17,171	0	0
Campus support	16	9	5,945	4,216
Sales and services of educational departments (including \$3,043 and \$3,806 from System related organizations)	59,717	61,594	0	0
Sales and services of auxiliary enterprises (net of scholarship allowances of \$5,464 and \$3,585)	77,472	78,850	0	0
Contributions	0	0	38,938	44,889
Patient revenue	0	0	58,614	61,334
Contract revenue	0	0	7,355	8,848
Special events and fundraising	0	0	1,599	1,587
Interest earned on loans receivable	196	189	0	0
Other operating revenues	28,028	19,365	3,809	3,889
Total Operating Revenues	761,162	731,406	116,260	124,763
Operating Expenses				
Employee compensation and benefits	(907,282)	(931,296)	(27,783)	(28,959)
Utilities	(34,203)	(37,542)	0	0
Supplies and services	(287,746)	(263,646)	(2,736)	(11,877)
Scholarships and fellowships	(101,044)	(77,988)	(134)	(608)
Program expenses, System related organizations	0	0	(34,306)	(37,556)
Depreciation	(92,557)	(92,855)	(857)	(1,003)
Other operating expenses	(52)	(38)	(10,789)	(15,556)
Total Operating Expenses	(((1,722)	(71,050)	(76,605)	(95,559)
Operating (Loss) Income	(661,722)	(671,959)	39,655	29,204
Nonoperating Revenues (Expenses)				
State appropriations	549,083	397,076	0	0
Refund to State	(68)	(328)	0	0
Gifts including \$30,830 and \$30,730 from System related organizations)	34,999	33,694	0	0
Investment income, net	88,117	61,979	40,369	22,446
Loss on disposal of capital assets	(1,626)	(2,476)	0	0
Interest expense	(24,352)	(21,895)	(34)	(13)
Payments to System campuses and divisions	2.760	0	(37,832)	(49,295)
Other nonoperating revenues (expenses) Federal grants and contracts	3,769 100,769	(681)	(7) 0	132 0
Total Nonoperating Revenues (Expenses)	750,691	268,935 736,304	2,496	(26,730)
Income before other revenues, expenses	88,969	64,345	42,151	2,474
	88,909	04,343	42,131	2,474
Other Revenues (Expenses)	(2.045)	(1.0(0	^	•
State appropriations restricted for capital purposes	(3,047)	61,868	0	0
Capital grants and gifts including (\$3,060 and \$14,030 from System related organizations)	13,441	20,922		-
Additions to permanent endowments (including \$181 and \$78 from System related organizations)	3,140	1,607	13,950	19,054
Total Other Revenues (Expenses)	13,534	84,397_	13,950	19,054
Increase in Net Assets	102,503	148,742	56,101	21,528
Net Assets				
Net assets - beginning of year	2,150,623	2,001,881	355,873	334,345
Net Assets - end of year	\$2,253,126	\$2,150,623	\$ 411,974	\$ 355,873

,	System	
	2011	2010
Net Cash used by operating activities		
Tuition and fees	\$327,576	\$301,788
Grants and contracts	281,842	273,855
Payments to suppliers	(301,823)	(274,875)
Payments for utilities	(34,328)	(38,318)
Payments for compensation and benefits	(903,809)	(927,755)
Payments for scholarships and fellowships	(100,808)	(77,938)
Loans issued to students and employees	(1,847)	(1,182)
Collection of loans to students and employees	1,928	1,816
Sales and services of auxiliary enterprises	77,634	77,750
Sales and services of educational departments	61,357	61,340
Other receipts (payments)	29,526	19,099
Net Cash used by operating activities	(562,752)	(584,420)
Cash flows from noncapital financing activities		
State appropriations	549,684	397,280
State appropriations refunded	(324)	(328)
Gifts and grants for other than capital purposes	32,259	31,606
Gifts for endowment purposes	3,114	1,607
Receipts under federal student loan programs	160,857	152,495
Disbursements under federal student loan programs	(160,925)	(152,712)
Other	(1,515)	(2,004)
Agency transactions	1,328	(3,635)
Federal grants and contracts	101,629	270,136
Cash flows from noncapital financing activities	686,107	694,445
Cash flows used in capital financing activities		
Proceeds from capital debt	36,764	9,812
Other	5,680	1,557
Payments for debt issuance costs	(250)	(26)
Capital appropriations	25,280	37,390
Capital grants and gifts received	5,765	14,563
Purchases of capital assets	(107,949)	(153,885)
Proceeds from sale of property and equipment	1,144	76
Principal paid on capital debt and leases	(24,548)	(30,370)
Interest paid on capital debt and leases	(23,864)	(24,452)
Deposits for the acquisition of property and equipment	(81,000)	1,418
Cash flows used in capital financing activities	(81,909)	(143,917)
Cash flows from/used in investing activities		
Proceeds from sales and maturities of investments	56,177	222,813
Purchase of investments	(57,664)	(153,671)
Interest and dividends received on investments	8,314	9,833
Net increase in cash equivalents, noncurrent investments	866 7,693	3,189
Cash flows from/used in investing activities Net increase in cash	49,139	82,164 48,272
Cash and cash equivalents, beginning of year	200,835	48,272 152,563
Cash and cash equivalents, end of year	\$249,974	\$200,835

The accompaning notes are an integral part of these financial statements

NEVADA SYSTEM OF HIGHER EDUCATION COMBINED STATEMENT OF CASH FLOWS (in \$1,000's) (CONTINUED) FOR THE YEARS ENDED JUNE 30, 2011 AND 2010

	SYSTEM	
	2011	2010
Reconciliation of operating loss to net cash used		
Operating Loss	\$(661,722)	\$(671,959)
Adjustments to reconcile operating loss to cash used by operating activities:		
Supplies expense related to noncash gifts	946	1,569
Depreciation and amortization expense	92,557	92,855
Changes in assets and liabilities:		
Accounts receivable, net	2,035	(5,458)
Loans receivable, net	(154)	1,493
Inventories	422	(303)
Deposits and deferred expenditures	(1,031)	(3,613)
Accounts payable	(3,440)	281
Accrued payroll and related liabilities	483	1,469
Unemployment insurance and workers compensation liability	549	(880)
Deferred revenue	3,651	(1,183)
Refundable advances under federal loan	676	(1,577)
Compensated absences	2,276	2,886
Net cash used by operating activities	\$(562,752)	\$ (584,420)
Supplemental noncash activities information		
Loss on disposal of capital assets	\$ 1,194	\$ 2,551
Capital assets acquired by gifts	\$ 401	\$ 3,791
Capital assets acquired by incurring capital lease obligations and accounts payable	\$ 2,446	\$ 1,663
Unrealized gain on investments	\$ 44,118	\$ 50,192

NOTES TO THE FINANCIAL STATEMENTS (in \$1,000's) FOR THE YEARS ENDED JUNE 30, 2011 and 2010

NOTE 1 – Organization:

The financial statements represent the combined financial statements of the various divisions and campuses of the Nevada System of Higher Education (the "System" or "NSHE") which include:

University of Nevada, Reno ("UNR")
University of Nevada, Las Vegas ("UNLV")
Nevada State College ("NSC")
College of Southern Nevada ("CSN")
Truckee Meadows Community College ("TMCC")
Western Nevada College ("WNC")
Great Basin College ("GBC")
Desert Research Institute ("DRI")
Nevada System of Higher Education Administration

The System is an entity of the State of Nevada (the "State") and receives significant support from, and has significant assets held by the State as set forth in the accompanying financial statements. The System is a component unit of the State of Nevada in accordance with the provisions of the Governmental Accounting Standards Board ("GASB") Statement No. 14, *The Financial Reporting Entity*. The System Related Organizations' columns in these financial statements are comprised of data from the System's discretely presented campus and athletic foundations and medical school practice plans (see Note 22). These System Related Organizations are included as part of the System's financial statements because of the nature and the significance of their financial relationship with the System.

The System Related Organizations include campus foundations which are related tax-exempt organizations founded to foster and promote the growth, progress, and general welfare of the System, and are reported in separate columns to emphasize that they are Nevada not-for-profit organizations legally separate from the System. During the years ended June 30, 2011 and 2010 the foundations distributed \$37,832 and \$49,295 respectively, to the System for both restricted and unrestricted purposes. Complete financial statements for the foundations can be obtained from Mark Stevens, Vice Chancellor for Finance at NSHE, 2601 Enterprise Rd., Reno, NV 89512.

The System Related Organizations also include three legally separate non-profit organizations, together known as the medical school practice plans. The practice plans include the University of Nevada School of Medicine Multispecialty Group Practice North, Inc., University of Nevada School of Medicine Group Practice South, Inc., and Nevada Family Practice Residency Program, Inc. The practice plans were established for the benefit of the University of Nevada School of Medicine and its faculty physicians who are engaged in patient care activities. During the years ended June 30, 2011 and 2010 the practice plans distributed \$2,976 and \$1,538, respectively, to the System for restricted purposes. Complete financial statements for the practice plans can be obtained from Mark Stevens, Vice Chancellor for Finance at NSHE, 2601 Enterprise Rd., Reno, NV 89512.

NOTE 2 - Summary of Significant Accounting Policies:

The significant accounting policies followed by the System are described below to enhance the usefulness of the financial statements to the reader.

BASIS OF PRESENTATION

For financial statement reporting purposes, the System is considered a special purpose government engaged only in business-type activities. The financial statements have been prepared in accordance with accounting principles generally accepted in the United States of America as prescribed by the GASB, including Statement No. 34, *Basic Financial Statements – and Management's Discussion and Analysis – for State and Local Governments*, and Statement No. 35, *Basic Financial Statements and Management's Discussion and Analysis of Public Colleges and Universities*.

The financial statements required by Statement No. 35 are the Statements of Net Assets, the Statements of Revenues, Expenses and Changes in Net Assets and the Statements of Cash Flows. Financial reporting requirements also include Management's Discussion and Analysis of the System's financial position and results of operations.

BASIS OF ACCOUNTING

The financial statements have been prepared on the accrual basis of accounting whereby all revenues are recorded when earned and all expenses are recorded when incurred. All significant transactions between various divisions and campuses of the System have been eliminated. The System has the option to apply all Financial Accounting Standards Board ("FASB") pronouncements issued after

NOTES TO THE FINANCIAL STATEMENTS (in \$1,000's) FOR THE YEARS ENDED JUNE 30, 2011 and 2010

NOTE 2 – Summary of Significant Accounting Policies (continued):

November 30, 1989, unless FASB conflicts with GASB. The System has elected not to apply FASB pronouncements issued after the applicable date. The financial statements are presented using the economic resources measurement focus.

CASH AND CASH EQUIVALENTS

All highly liquid investments with an original maturity of three months or less are considered to be cash equivalents. Cash held by State Treasurer represents the funds from certain state appropriations, which were enacted to provide the System with the funds necessary for the construction of major assets. Such amounts are controlled by the Nevada Public Works Board. These amounts are included in cash and cash equivalents in the Statements of Cash Flows.

INVESTMENTS

Investments are stated at fair value. Fair value of investments is determined from quoted market prices, quotes obtained from brokers or reference to other publicly available market information. Interests in private equity partnerships and commingled funds are based upon the latest valuations provided by the general partners or fund managers of the respective partnerships and funds adjusted for cash receipts, cash disbursements and securities distributions through June 30. The System believes the carrying amount of these financial instruments is a reasonable estimate of fair value. Because the private equity partnerships and private commingled funds are not readily marketable, their estimated value is subject to uncertainty and, therefore, may differ significantly from the value that would have been used had a ready market for such investments existed. Investment transactions are recorded on the date the securities are purchased or sold (trade-date). Realized gains or losses are recorded as the difference between the proceeds from the sale and the average cost of the investment sold. Dividend income is recorded on the ex-dividend date and interest income is accrued as earned.

INVENTORIES

Inventories consist primarily of bookstore and agricultural inventories, and other items held for sale and are stated at lower of estimated cost or market. Cost is calculated primarily on the first-in, first-out method.

PLEDGES

In accordance with GASB Statement No. 33, *Accounting and Reporting for Non-Exchange Transactions*, private donations are recognized when all eligibility requirements are met, provided that the pledge is verifiable, the resources are measurable and collection is probable. Pledges receivable are recorded at net present value using the appropriate discount rate. An allowance for uncollectible pledges is estimated based on collection history and is netted against the gross pledges receivable.

CAPITAL ASSETS

Capital assets are defined as assets with an initial unit cost of \$5 in the year ended June 30, 2011 and 2010 and an estimated useful life in excess of one year. Such assets are stated at cost at the date of acquisition or fair market value at date of donation in the case of gifts. The costs of normal maintenance and repairs that do not add to the value of the asset or materially extend the assets' lives are not capitalized. Major outlays for capital assets and improvements are capitalized as projects are constructed. Capital assets acquired through federal grants and contracts where the federal government retains a reversionary interest are capitalized and depreciated. Interest in the amount of \$472 and \$2,759 was capitalized during the years ended June 30, 2011 and 2010, respectively. Depreciation is computed on a straight-line basis over the following estimated useful lives:

<u>Assets</u>	<u>Years</u>
Buildings and improvements	6 to 40
Land improvements	10 to 15
Machinery and equipment	3 to 18
Library books	5
Leasehold improvements	shorter of useful life or lease term
Intangible assets	5 to 10

Collections are capitalized at cost or fair value at the date of donation. The System's collections are protected, preserved and held for public exhibition, education or research and include art and rare book collections which are considered inexhaustible and are therefore not depreciated.

NOTES TO THE FINANCIAL STATEMENTS (in \$1,000's) FOR THE YEARS ENDED JUNE 30, 2011 and 2010

NOTE 2 – Summary of Significant Accounting Policies (continued):

DEFERRED REVENUE

Deferred revenue primarily includes amounts received from grant and contract sponsors that have not been earned under the terms of the agreement and other revenue billed in advance of the event, such as student tuition and fees and fees for housing and dining services, and advanced ticket sales for athletic and other events.

COMPENSATED ABSENCES

The System accrues annual leave for employees at rates based upon length of service and job classification and compensatory time based upon job classification and hours worked. Such accrued expenses have been classified as a component of employee compensation and benefits in the accompanying Statements of Revenues, Expenses and Changes in Net Assets.

FEDERAL REFUNDABLE LOANS

Certain loans to students are administered by the System campuses, with funding primarily supported by the federal government. The System's Statements of Net Assets include both the notes receivable and the related federal refundable loan liability representing federal capital contributions owed upon termination of the program.

NET ASSETS

Net Assets are classified as follows:

Invested in capital assets, net of related debt: This represents the total investment in capital assets, net of outstanding debt obligations related to those capital assets. To the extent debt has been incurred but not yet expended for capital assets, such amounts are not included as a component of invested in capital assets, net of related debt.

Restricted net assets – nonexpendable: Nonexpendable restricted net assets consist of endowment and similar type funds in which donors or other outside sources have stipulated, as a condition of the gift instrument, that the principal is to be maintained inviolate and in perpetuity, and invested for the purposes of producing present and future income, which may either be expended or added to principal.

Restricted net assets – expendable: Restricted expendable net assets include resources which must be expended in accordance with restrictions imposed by external third parties.

Unrestricted net assets: Unrestricted net assets represent resources that are not subject to externally imposed restrictions. These resources are used for transactions relating to educational and general operations and may be used to meet current expenses for any purpose.

When an expense is incurred that can be paid using either restricted or unrestricted resources, restricted resources are applied first.

RELATED PARTY TRANSACTIONS

UNLVS is a registered charity under the Singapore Charities Act that is organized to provide educational programs in the Republic of Singapore. UNLVS delivers undergraduate and graduate hospitality degree programs under agreement with the UNLV main campus as well as other workforce training and certificate programs under contract with Singapore governmental agencies. UNLV Singapore, Limited is not a component unit of NSHE, however, certain expenses (primarily salary and fringe benefits for several employees and instructors) are incurred by UNLV and reimbursed by UNLVS. For the year ended June 30, 2011 and June 30, 2010, expenses reimbursed to UNLV by UNLVS were approximately \$366 and \$285 of which \$16 was receivable at June 30, 2011 and \$18 was a receivable at June 30, 2010.

NOTES TO THE FINANCIAL STATEMENTS (in \$1,000's) FOR THE YEARS ENDED JUNE 30, 2011 and 2010

NOTE 2 – Summary of Significant Accounting Policies (continued):

OPERATING AND NONOPERATING REVENUES AND EXPENSES

SYSTEM

Revenues and expenses are classified as operating if they result from providing services and producing and delivering goods. They also include other events that are not defined as capital and related financing, noncapital financing, or investing activities. Grants and contracts representing an exchange transaction are considered operating revenues.

Revenues and expenses are classified as nonoperating if they result from capital and related financing, noncapital financing, or investing activities. Appropriations received to finance operating deficits are classified as noncapital financing activities, therefore, they are reported as nonoperating revenues. Grants and contracts representing nonexchange receipts are treated as nonoperating revenues.

Functional classification of expenses is determined when an account is established and is assigned based on the functional definitions by the National Association of College and Business Officers Financial Accounting and Reporting Manual.

PRACTICE PLANS

Net patient service revenue is reported when services are provided to patients at the estimated net realizable amounts from patients, third-party payors including Medicare and Medicaid, and others for services rendered, including estimated retroactive audit adjustments under reimbursement agreements with third-party payors. Retroactive adjustments are accrued on an estimated basis in the period the related services are rendered and adjusted in future periods as final settlements are determined. Contractual adjustments are recorded as deductions from professional fee revenue to arrive at net professional revenues. Contractual adjustments include differences between established billing rates and amounts reimbursable under various contractual agreements. Normal differences between final reimbursements and estimated amounts accrued in previous years are recorded as adjustments of the current year's contractual and bad debt adjustments.

Substantially all of the operating expenses are directly or indirectly related to patient care.

FOUNDATIONS

Donations, gifts and pledges are recognized as income when all eligibility requirements are met, provided that the promise to give is verifiable, the resources are measurable and collection is probable

SCHOLARSHIP ALLOWANCES

Student tuition and fee revenues, and certain other revenues from students, are reported net of scholarship allowances in the Statements of Revenues, Expenses and Changes in Net Assets. Scholarship allowances are the difference between the stated charge for goods and services provided by the institutions, and the amount that is paid by students and/or third parties making payments on the students' behalf. Payments of financial aid made directly to students are classified as scholarships and fellowships expenses.

GRANTS-IN-AID

Student tuition and fees revenue include grants-in-aid charged to scholarships and fellowships and grants-in-aid for faculty and staff benefits charged to the appropriate expenditure programs to which the applicable personnel relate. Grants-in-aid for fiscal years 2011 and 2010 were \$8,973 and \$9,551, respectively.

TAX EXEMPTION

The System and its discretely presented System related organizations are qualified tax-exempt organizations under the provisions of Section 501(c) (3) of the Internal Revenue Code and are exempt from federal and state income taxes on related income.

USE OF ESTIMATES

The preparation of financial statements in conformity with accounting principles generally accepted in the United States of America requires management to make estimates and assumptions that affect the reported amounts of assets and liabilities and disclosure of contingent assets and liabilities at the date of the financial statements and the reported amounts of revenues and expenses during the reporting period. Actual amounts could differ from those estimates.

NOTES TO THE FINANCIAL STATEMENTS (in \$1,000's) FOR THE YEARS ENDED JUNE 30, 2011 and 2010

NOTE 2 – Summary of Significant Accounting Policies (continued):

COMPARITIVE INFORMATION

Certain reclassifications have been made to the 2010 financial information in order to conform to 2011 presentation. The reclassifications are neither significant nor material to the 2010 financial information.

NOTE 3 – System Cash and Cash Equivalents:

Cash and cash equivalents of the System are stated at cost, which approximates market, and consists of deposits in money market funds, which are not federally insured, and cash in the bank. At June 30, 2011 and 2010 the System's deposits in money market funds totaled \$172,313 and \$117,128 respectively, and cash in bank was \$15,551 and \$7,390, respectively. Of these balances, \$250 each year, are covered by the Federal Depository Insurance Corporation ("FDIC"), the remaining deposits are uncollateralized and uninsured. Restricted cash represents the unexpended bond proceeds held for construction of major assets.

NOTE 4 – System Investments:

Board of Regents policies include the Statement of Investment Objectives and Policies for the Endowment and Operating funds of the System. This policy governs the investment management of both funds. The Board of Regents is responsible for establishing the investment policies; accordingly, the Board of Regents has promulgated these guidelines in which they have established permitted asset classes and ranges.

Investments are stated at fair value. The historical cost and market value (fair value) of System investments at June 30, 2011 and 2010 is as follows:

	<u>2011</u>		<u>2010</u>	
	Cost	Market Value	Cost	Market Value
Mutual funds publicly traded	\$261,345	\$279,452	\$208,503	\$204,983
Partnerships	94,578	171,493	111,029	186,154
Equities	3,868	4,849	5,883	6,191
Endowment cash and cash equivalents	2,031	2,031	1,406	1,406
Trust(s)	4,583	5,880	4,590	5,264
Private commingled funds	124,330	153,405	123,342	133,013
	<u>\$490,735</u>	<u>\$617,110</u>	<u>\$454,753</u>	<u>\$537,011</u>

As of June 30, 2011, the System had entered into various investment agreements with private equity partnerships and private commingled funds. Under the terms of certain of these investment agreements, the System is obligated to make additional investments in these partnerships of \$4,204. Generally, partnership investments do not have a ready market and ownership interests in some of these investment vehicles may not be traded without the approval of the general partner or fund management. These investments are subject to the risks generally associated with equities with additional risks due to leverage and the lack of a ready market for acquisition or disposition of ownership interests.

Due to the level of risk associated with certain investment securities, it is at least reasonably possible that changes in the values of investment securities will occur in the near term and such changes could materially affect the amounts reported in the statement of net assets.

Credit risk and interest rate risk

Certain securities with fixed income are subject to credit risk which is the risk that an issuer of an investment will not fulfill its obligations. Other securities, including obligations of the U.S. government or those explicitly guaranteed by the U.S. government, are not considered to have credit risk. Credit quality is an assessment of the issuer's ability to pay interest on the investment, and ultimately, to pay the principal. Credit quality is evaluated by one of the independent rating agencies, for example Moody's Investors Service or Standard and Poor's. For the types of investments that are subject to rating, the System's policy for reducing its exposure to credit risk is to maintain a weighted average credit rating of AA or better, and never below A, for investments with credit risk within both the endowment and operating investment pools. With regard to the trusts included in endowment investments, the System is not the trustee of these investments and, therefore, it currently has no policies with regard to credit risk for these investments.

NOTES TO THE FINANCIAL STATEMENTS (in \$1,000's) FOR THE YEARS ENDED JUNE 30, 2011 and 2010

NOTE 4 – System Investments (continued):

The credit risk profile for the System's operating and endowment investments at June 30, 2011 is as follows:

	<u>Fair Value</u>	Not Rated
Mutual funds publicly traded	\$ 279,452	\$ 279,452
Partnerships	171,493	171,493
Equities	4,849	4,849
Endowment cash and cash equivalents	2,031	2,031
Trust(s)	5,880	5,880
Private commingled funds	153,405	153,405
	<u>\$617,110</u>	<u>\$617,110</u>

Interest rate risk is the risk that the value of fixed income securities will decline because of changing interest rates. The prices of fixed income securities with a shorter duration to maturity tend to be more sensitive to changes in interest rates, and, therefore, more volatile than those with longer investment lives. The System's policy for reducing its exposure to interest rate risk is to have an average investment life of at least two years for fixed income securities within both the endowment and operating investment pools. With regard to the trusts included in endowment investments, the System is not the trustee of these investments and, therefore, it currently has no policies with regard to interest rate risk for these investments.

Investments included in the above table have been identified as having interest rate risk and are principally invested in mutual funds and private commingled funds. The segmented time distribution for these investments at June 30, 2011 is as follows:

Less than 1 year	\$554,348
1 to 5 years	24,474
6 to 10 years	14,618
More than 10 years	23,670
	<u>\$617,110</u>

Custodial credit risk

Custodial credit risk is the risk that in the event of a failure of the custodian, the System may not be able to recover the value of the investments held by the custodian as these investments are uninsured. This risk typically occurs in repurchase agreements where one transfers cash to a broker-dealer in exchange for securities, but the securities are held by a separate trustee in the name of the broker-dealer. The System does not have a specific policy with regard to custodial credit risk.

Concentration of credit risk

Concentration of credit risk is the risk of loss attributed to the magnitude of the System's investments within any one issuer. For the fixed portion of the endowment pool, the System's policy for reducing its exposure to concentration of credit risk is to limit the investments within any one issuer to a maximum of 5% of the fixed income portfolio, provided that issues of the U.S. Government or agencies of the U.S. Government may be held without limitation and provided further that issues of agencies of the U.S. Government shall be limited to the extent set forth in the manager-specific guidelines. The System does not have a specific policy with regard to the operating pool or the remainder of the endowment pool. At June 30, 2011 there were no investments within any one issuer in an amount that would constitute a concentration of credit risk to the System.

Foreign currency risk

Foreign currency risk is the risk of investments losing value due to fluctuations in foreign exchange rates. The System does not directly invest in foreign currency investments and is therefore not subject to foreign currency risk. However, the System has \$91,599 and \$71,151 in mutual funds in both the operating and endowment pools that are primarily invested in international equities at June 30, 2011 and 2010, respectively.

NOTE 5 – System Endowment Pool:

Approximately \$217,212 and \$187,380 of endowment fund investments at June 30, 2011 and 2010, respectively, are pooled on a unit market value basis. As of June 30, 2011, the endowment pool is comprised of investments in mutual funds (38%), partnerships (43%), private commingled (16%) and stocks (3%). As of June 30, 2010, the endowment pool is comprised of investments in mutual funds (37%), partnerships (44%), private commingled (16%) and stocks (3%). Each individual endowment fund acquires or disposes of units on the basis of the market value per unit on the preceding quarterly valuation date. The unit market value at June 30, 2011 and 2010 was \$553.11 and \$460.96, respectively. The System follows the requirements of the Uniform Prudent Management of Institutional Funds Act (UPMIFA) with respect to prudent investing and spending of donor-restricted endowments.

NOTES TO THE FINANCIAL STATEMENTS (in \$1,000's) FOR THE YEARS ENDED JUNE 30, 2011 and 2010

NOTE 5 – System Endowment Pool (continued):

The System utilizes a spending rule for its pooled endowments, which determines the endowment income to be distributed currently for spending. For the years ended June 30, 2011 and 2010, the endowment spending policy, as approved by the Board of Regents, authorized a distribution of 4.5% of the average unit market value for the previous twenty (20) calendar quarters. Under the provisions of this spending rule, during 2011, \$21.22 was distributed to each time-weighted eligible unit for a total spending rule distribution of \$10,411 and, during 2010, \$21.05 was distributed to each time-weighted unit for a total spending rule distribution of \$10,062. The 2011 and 2010 distributions were made from investment income of \$4,195 and \$5,010, respectively, and \$6,216 and \$5,052, respectively from cumulative gains of pooled investments.

The System's policy is to retain the endowment's realized and unrealized appreciation with the endowment after the annual income distribution has been made. Such realized and unrealized appreciation retained in endowment investments was \$117,958 and \$116,541 at June 30, 2011 and 2010, respectively, is reflected within the restricted expendable for scholarships, research and instruction net asset category and is available to meet future spending needs subject to the approval of the Board of Regents.

Effective July 1, 2009 the Board of Regents has suspended distribution on all underwater accounts.

NOTE 6 – System Accounts Receivable:

System accounts receivable consist primarily of amounts due from students for tuition and fees and from local and private sources for grant and contract agreements. System accounts receivable are presented on the accompanying Statements of Net Assets net of allowances for uncollectible amounts of \$14,844 and \$12,638, respectively, as of June 30, 2011 and 2010.

	<u>2011</u>	<u>2010</u>
Accounts receivable:		
Student tuition and fees	\$21,034	\$17,249
Sales and services	6,175	7,164
Local and private grants and contracts	10,300	11,156
Other	15,325	8,234
	52,834	43,803
Less: Allowance for doubtful accounts	<u>(14,844</u>)	(12,638)
Net accounts receivable	<u>\$37,990</u>	<u>\$31,165</u>

NOTE 7 – System Loans Receivable:

Loans receivable from students bear interest primarily between 3% and 15% per annum and are generally repayable in installments to the various campuses over a five to ten year period commencing nine months from the date of separation from the institution. Student loans made through the Federal Perkins Loan Program comprise substantially all of the loans receivable at June 30, 2011 and 2011. A provision for possible uncollectible amounts is recorded on the basis of the various institutions' estimated future losses for such items. The loans receivable and corresponding allowance for uncollectible loan balances as of June 30, 2011 and 2010 are as follows:

<u>2011</u> <u>20</u>	<u>)10</u>
Loans receivable \$13,892 \$1	3,844
Less: Allowance for doubtful loans (1,297)	1,563)
Net loans receivable 12,595	2,281
Less current portion (2,014)	(1,635)
Noncurrent loans receivable <u>\$10,581</u> <u>\$1</u>	0,646

(Remainder of this page left intentionally blank)

NOTES TO THE FINANCIAL STATEMENTS (in \$1,000's) FOR THE YEARS ENDED JUNE 30, 2011 and 2010

NOTE 8 – System Capital Assets:

System capital asset activity for the years ended June 30, 2011 and 2010 is as follows:

	Beginning	<u>2011</u>		Ending
	Balance	<u>Increases</u>	<u>Decreases</u>	Balance
Capital assets not being depreciated:				
Construction in progress	\$ 117,996	\$ 66,827	(\$109,047)	\$ 75,776
Land	81,682	961	(16)	82,627
Intangibles	808	-	(145)	808
Collections Total capital assets not being depreciated	11,369 211,855	<u>80</u> 67,868	(145) (109,208)	11,304 170,515
Total capital assets not being depreciated	211,633		(109,208)	170,313
Capital assets being depreciated:				
Buildings	2,155,067	87,549	(830)	2,241,786
Land improvements	104,457	8,816	(545)	112,728
Machinery and equipment	313,523	26,263	(15,203)	324,583
Intangibles	11,630	25,209	-	36,839
Library books and media	117,541	4,662	(834)	121,369
Total	2,702,218	152,499	_(17,412)	2,837,305
Less accumulated depreciation for:				
Buildings	(545,559)	(54,442)	565	(599,436)
Land improvements	(77,995)	(3,876)	111	(81,760)
Machinery and equipment	(210,491)	(26,300)	13,429	(223,362)
Intangibles	(5,155)	(2,099)	· -	(7,254)
Library books and media	(104,881)	(5,840)	827	(109,894)
Total accumulated depreciation	(944,218)	(92,557)	14,932	(1,021,706)
Total capital assets being depreciated, net	1,758,137	59,942	(2,480)	1,815,599
Capital assets, net	<u>\$1,969,992</u>	<u>\$127,810</u>	<u>(\$111,688)</u>	<u>\$1,986,114</u>
		<u>2010</u>		
	Beginning	<u>2010</u>		Ending
	Beginning Balance	2010 Increases	<u>Decreases</u>	Ending Balance
Canital assets not being depreciated:			<u>Decreases</u>	
Capital assets not being depreciated:	Balance	Increases		Balance
Construction in progress	<u>Balance</u> \$ 126,858	<u>Increases</u> \$ 87,078	(\$ 95,940)	<u>Balance</u> \$ 117,996
Construction in progress Land	Balance	<u>Increases</u> \$ 87,078 122		<u>Balance</u> \$ 117,996 81,682
Construction in progress Land Intangibles	<u>Balance</u> \$ 126,858 81,821	\$ 87,078 122 808	(\$ 95,940) (261)	<u>Balance</u> \$ 117,996 81,682 808
Construction in progress Land	<u>Balance</u> \$ 126,858	<u>Increases</u> \$ 87,078 122	(\$ 95,940)	<u>Balance</u> \$ 117,996 81,682
Construction in progress Land Intangibles Collections Total capital assets not being depreciated	Balance \$ 126,858	\$ 87,078 122 808 	(\$ 95,940) (261) (14)	\$ 117,996 81,682 808
Construction in progress Land Intangibles Collections Total capital assets not being depreciated Capital assets being depreciated:	\$ 126,858 81,821 - 9,697 218,376	\$ 87,078 122 808 	(\$ 95,940) (261) - (14) (96,215)	\$ 117,996 81,682 808
Construction in progress Land Intangibles Collections Total capital assets not being depreciated Capital assets being depreciated: Buildings	\$ 126,858 81,821 	\$ 87,078 122 808 	(\$ 95,940) (261) - (14) (96,215) (1,339)	\$ 117,996 81,682 808
Construction in progress Land Intangibles Collections Total capital assets not being depreciated Capital assets being depreciated: Buildings Land improvements	\$ 126,858 81,821 	\$ 87,078 122 808 	(\$ 95,940) (261) - - - - - - - - - - - - - - - - - - -	\$ 117,996 81,682 808
Construction in progress Land Intangibles Collections Total capital assets not being depreciated Capital assets being depreciated: Buildings Land improvements Machinery and equipment	\$ 126,858 81,821 	\$ 87,078 122 808 	(\$ 95,940) (261) - - - (14) (96,215) (1,339) (1,163) (18,370)	\$ 117,996 81,682 808
Construction in progress Land Intangibles Collections Total capital assets not being depreciated Capital assets being depreciated: Buildings Land improvements Machinery and equipment Intangibles	\$ 126,858 81,821 	\$ 87,078 122 808 	(\$ 95,940) (261) - - - - - - - - - - - - - - - - - - -	\$ 117,996 81,682 808
Construction in progress Land Intangibles Collections Total capital assets not being depreciated Capital assets being depreciated: Buildings Land improvements Machinery and equipment	\$ 126,858 81,821 	\$ 87,078 122 808 	(\$ 95,940) (261) (14) (96,215) (1,339) (1,163) (18,370) 1,109	\$ 117,996 81,682 808
Construction in progress Land Intangibles Collections Total capital assets not being depreciated Capital assets being depreciated: Buildings Land improvements Machinery and equipment Intangibles Library books and media Total	\$ 126,858 81,821 	\$ 87,078 122 808 	(\$ 95,940) (261) (14) (96,215) (1,163) (18,370) 1,109 (677)	\$ 117,996 81,682 808
Construction in progress Land Intangibles Collections Total capital assets not being depreciated Capital assets being depreciated: Buildings Land improvements Machinery and equipment Intangibles Library books and media Total Less accumulated depreciation for:	\$ 126,858 81,821 - 9,697 - 218,376 2,049,840 100,648 301,212 - 113,118 - 2,564,818	\$ 87,078 122 808 	(\$ 95,940) (261) (14) (96,215) (1,163) (18,370) 1,109 (677) (21,549)	\$ 117,996 81,682 808
Construction in progress Land Intangibles Collections Total capital assets not being depreciated Capital assets being depreciated: Buildings Land improvements Machinery and equipment Intangibles Library books and media Total Less accumulated depreciation for: Buildings	\$ 126,858 81,821 - 9,697 -218,376 2,049,840 100,648 301,212 - 113,118 - 2,564,818 (494,231)	\$ 87,078 122 808 1,686 89,694 106,566 4,972 30,681 10,521 5,100 157,840 (51,428)	(\$ 95,940) (261) (14) (96,215) (1,163) (1,163) (18,370) 1,109 (677) (21,549)	\$ 117,996 81,682 808 11,369 211,855 2,155,067 104,457 313,523 11,630 117,541 2,702,218
Construction in progress Land Intangibles Collections Total capital assets not being depreciated Capital assets being depreciated: Buildings Land improvements Machinery and equipment Intangibles Library books and media Total Less accumulated depreciation for: Buildings Land improvements	\$ 126,858 81,821 	\$ 87,078 122 808 	(\$ 95,940) (261) (14) (96,215) (1,163) (1,163) (18,370) 1,109 (677) (21,549)	\$ 117,996 \$1,682 \$088 11,369 211,855 2,155,067 104,457 313,523 11,630 117,541 2,702,218 (545,559) (77,995)
Construction in progress Land Intangibles Collections Total capital assets not being depreciated Capital assets being depreciated: Buildings Land improvements Machinery and equipment Intangibles Library books and media Total Less accumulated depreciation for: Buildings Land improvements Machinery and equipment	\$ 126,858 81,821 - 9,697 -218,376 2,049,840 100,648 301,212 - 113,118 - 2,564,818 (494,231)	\$ 87,078 122 808 1,686 89,694 106,566 4,972 30,681 10,521 5,100 157,840 (51,428)	(\$ 95,940) (261) (14) (96,215) (1,339) (1,163) (18,370) 1,109 (677) (21,549) 100 939 15,959	\$ 117,996 81,682 808 11,369 211,855 2,155,067 104,457 313,523 11,630 117,541 2,702,218 (545,559) (77,995) (210,491)
Construction in progress Land Intangibles Collections Total capital assets not being depreciated Capital assets being depreciated: Buildings Land improvements Machinery and equipment Intangibles Library books and media Total Less accumulated depreciation for: Buildings Land improvements	\$ 126,858 81,821 	\$ 87,078 122 808 1,686 89,694 106,566 4,972 30,681 10,521 5,100 157,840 (51,428) (3,754) (27,180)	(\$ 95,940) (261) (14) (96,215) (1,163) (1,163) (18,370) 1,109 (677) (21,549)	\$ 117,996 \$1,682 \$088 11,369 211,855 2,155,067 104,457 313,523 11,630 117,541 2,702,218 (545,559) (77,995)
Construction in progress Land Intangibles Collections Total capital assets not being depreciated Capital assets being depreciated: Buildings Land improvements Machinery and equipment Intangibles Library books and media Total Less accumulated depreciation for: Buildings Land improvements Machinery and equipment Intangibles Library books and media Total	\$ 126,858 81,821 	\$ 87,078 122 808 	(\$ 95,940) (261) (14) (96,215) (1,163) (18,370) 1,109 (677) (21,549) 100 939 15,959 (1,109)	\$ 117,996 81,682 808 11,369 211,855 2,155,067 104,457 313,523 11,630 117,541 2,702,218 (545,559) (77,995) (210,491) (5,155)
Construction in progress Land Intangibles Collections Total capital assets not being depreciated Capital assets being depreciated: Buildings Land improvements Machinery and equipment Intangibles Library books and media Total Less accumulated depreciation for: Buildings Land improvements Machinery and equipment Intangibles Library books and media Total accumulated depreciation	\$ 126,858 81,821 	\$ 87,078 122 808 	(\$ 95,940) (261) (14) (96,215) (1,163) (18,370) 1,109 (677) (21,549) 100 939 15,959 (1,109) 667 17,665	\$ 117,996 81,682 808 11,369 211,855 2,155,067 104,457 313,523 11,630 117,541 2,702,218 (545,559) (77,995) (210,491) (5,155) (104,881)
Construction in progress Land Intangibles Collections Total capital assets not being depreciated Capital assets being depreciated: Buildings Land improvements Machinery and equipment Intangibles Library books and media Total Less accumulated depreciation for: Buildings Land improvements Machinery and equipment Intangibles Library books and media Total Less accumulated depreciation for: Buildings Land improvements Machinery and equipment Intangibles Library books and media	\$ 126,858 81,821 	\$ 87,078 122 808 	(\$ 95,940) (261) (14) (96,215) (1,163) (18,370) 1,109 (677) (21,549) 100 939 15,959 (1,109) 667	\$ 117,996 81,682 808 11,369 211,855 2,155,067 104,457 313,523 11,630 117,541 2,702,218 (545,559) (77,995) (210,491) (5,155) (104,881)

NOTES TO THE FINANCIAL STATEMENTS (in \$1,000's) FOR THE YEARS ENDED JUNE 30, 2011 and 2010

NOTE 9 – System Long-Term Debt:

The long-term debt of the System consists of revenue bonds payable, certificates of participation, capital lease obligations, notes payable and other minor obligations.

The Board of Regents issues revenue bonds to provide funds for the construction and renovation of major capital facilities. In addition, revenue bonds have been issued to refund other revenue bonds. In general, the long-term debt is issued to fund projects that would not be funded through State Appropriations, such as dormitories, dining halls and parking garages.

(Remainder of this page left intentionally blank)

NOTES TO THE FINANCIAL STATEMENTS (in \$1,000's) FOR THE YEARS ENDED JUNE 30, 2011 and 2010

NOTE 9 - System Long-Term Debt (continued):

System long-term debt activity for the years ended June 30, 2011 and 2010 is as follows:

	5.0	ce Current		2,440 775			450 450	24,885 805	10,905	5,830 425	8,920 1,885	5,820 1,180	24,370 1,450	4,340 235	0,555 375	163,205 3,705	57,940 1,075		1,015 547		29,455 -	3,275	6,505 350	(1,205) (102)	0,414	456,704 14,199		\$525,790
	Ending	Reductions Balance	(\$ 130) \$	(740) 2	(355)	(1,310)	(430)		- 10					(225) 4		(2,875) 163	(1,030) 57	(555) 17		(515)	- 29	1	(330)	102 (1	(476)	(14,684) 456		(\$20,692)
		Additions	- \$																		29,455	3,275			155	32,885	4,010	\$36,895
	Beginning	Balance	\$ 130	3,180	355	1,310	880	25,655	10,905	6,240	10,710	46,970	25,790	4,565	30,830	166,080	58,970	18,140	11,015	515	•		6,835	(1,307)	10,735	438,503	71,084	\$509,587
2011	Fiscal Year Final	Payment Date	2011	2014	2011	2011	2012	2032	2033	2023	2017	2034	2034	2035	2036	2036	2039	2039	2026	2011	2041	2018	2023					
		Annual Interest Rate	3.90% to 5.25%	4.00% to 5.25%	5.00% to 5.88%	5.00% to 5.375%	4.25% to 5.25%	3.87% to 5.40%	4.75% to 5.00%	4.00% to 5.50%	2.00% to 5.00%	2.00% to 5.00%	2.00% to 4.50%	3.00% to 4.75%	3.00% to 5.00%	3.25% to 5.00%	3.00% to 5.00%	2.00% to 5.25%	4.00% to 5.00%	4.81% to 4.98%	2.00% to 7.90%	4.00%	7.58%					
		(A	Universities Revenue Bonds, Series 1995	Universities Revenue Bonds, Series 1998	Umversities Revenue Bonds, Series April 2000	Uneversities Revenue Bonds, Series December 2000	Sadow Lane – Dental School Bond, Series 2001	Universities Revenue Bonds, Series 2002A	Universities Revenue Bonds, Series 2002B	Tanable University Revenue Bonds, Series 2002C	Universities Revenue Bonds, Series 2003A	Unversities Revenue Bonds, Series 2003B	Universities Revenue Bonds, Series 2004A	Um versities Revenue Bonds, Series 2004B	Universities Revenue Bonds, Series 2005A	Universities Revenue Bonds, Series 2005B	Universities Revenue Bonds, Series 2008A	Universities Revenue Bonds, Series 2009A	Cutificates of Participation, Series 2006A	dertificates of Participation, Series 2006B	Universities Revenue Bonds, Series 2010A	Universities Revenue Bonds, Series 2010B	SASC Phase II Lease Revenue Bonds	Pkpaid Interest in Advance of Refunding	Premiums	Total Bonds Payable	Notes Payable	Total

NOTES TO THE FINANCIAL STATEMENTS (in \$1,000's) FOR THE YEARS ENDED JUNE 30, 2011 and 2010

NOTE 9 - System Long-Term Debt (continued):

System notes payable activity is as follows:

2011

			Final	Original	Outstanding
	Interest Rate	Date Issued	Payment Date	Amount	Balance
of America N. A. Commercial Markets, UNLV					
M Chiller and Refunding	3.7249%	12/20/06	06/01/21	\$21,376	\$18,692
rust Banks, Inc., UNLV – Refunding	3.93%	12/20/06	07/01/26	16,713	15,659
of America, UNR Medical Learning Lab	6.12%	10/29/09	7/1/16	9,812	9,657
notes payable	1.07% - 6.30%	Various	Various	Various	25,078
					869,086

A Day of A D

NOTES TO THE FINANCIAL STATEMENTS (in \$1,000's) FOR THE YEARS ENDED JUNE 30, 2011 and 2010

NOTE 9 - System Long-Term Debt (continued):

Annual Interest Rate
3.90% to 5.25%
4.00% to
5.10% to
5.00% to
5.00% to 5
4.25% to 5.25%
3.87% to
4.75% to 5.00%
4.00% to 5.50%
2.00% to 5.00%
2.00% to 5.00%
2.00% to 4.50%
3.00% to 4.75%
3.00% to 5.00%
3.25% to 5.00%
3.00% to 5.00%
2.00% to 5.25%
4.00% to 5.00%
4.81% to 4.98%
7.58%

NOTES TO THE FINANCIAL STATEMENTS (in \$1,000's) FOR THE YEARS ENDED JUNE 30, 2011 and 2010

NOTE 9 - System Long-Term Debt (continued):

System notes payable activity is as follows:

	$\frac{2010}{}$				
			Final	Original	Outstanding
	Interest Rate	Date Issued	Payment Date	Amount	Balance
f America N. A. Commercial Markets, UNLV					
M Chiller and Refunding	3.7249%	12/20/06	06/01/21	\$21,376	\$20,377
ust Banks, Inc., UNLV - Refunding	3.93%	12/20/06	07/01/26	16,713	15,943
f America, UNR Medical Learning Lab	6.12%	10/29/09	7/1/16	9,812	9,812
totes payable	1.07% - 6.30%	Various	Various	Various	24,952 <u>\$71,084</u>

Pank of Area Dank of Area Dank

NOTES TO THE FINANCIAL STATEMENTS (in \$1,000's) FOR THE YEARS ENDED JUNE 30, 2011 and 2010

NOTE 9 – System Long-Term Debt (continued):

The revenue bonds are collateralized by tuition and fees, auxiliary enterprises revenues and certain other revenues as defined in the bond indentures. The Certificates of Participation are secured by any and all available revenues as defined in the bond indentures. There are a number of limitations and restrictions contained in the various bond indentures. The most restrictive covenants of the various bond indentures require the various divisions and campuses of the System to maintain minimum levels of revenues, as defined in the indentures. The system is in compliance with all covenants.

Scheduled maturities of long-term debt for the years ending June 30 are as follows:

	<u>Principal</u>	<u>Interest</u>	<u>Total</u>
2012	\$ 19,829	\$ 24,749	\$ 44,578
2013	21,076	23,856	44,932
2014	22,350	22,956	45,306
2015	22,236	21,983	44,219
2016	21,903	21,043	42,946
2017-2021	111,361	89,238	200,599
2022-2026	93,607	65,517	159,124
2027-2031	96,486	42,286	138,772
2032-2036	94,829	17,536	112,365
2037-2041	22,113	<u>2,790</u>	24,903
Total	<u>\$525,790</u>	\$331,954	\$857,744

The Due to State represents the balance of a State General Obligation Bond on behalf of TMCC.

NOTE 10 – System Obligations Under Capital Leases:

The System has entered into various non-cancellable lease agreements of land, buildings and improvements, and machinery and equipment expiring at various dates from fiscal year 2011 to 2016.

System obligations under capital leases were as follows for the year ended June 30, 2011 and 2010:

	D ' '		<u>2011</u>	F 1'	
	Beginning Balance	Additions	Reductions	Ending <u>Balance</u>	Current
Capital lease obligations	<u>\$7,462</u>	<u>\$24</u>	<u>(\$3,816)</u>	<u>\$3,670</u>	<u>\$1,208</u>
			<u>2010</u>		
	Beginning Balance	Additions	Reductions	Ending <u>Balance</u>	Current
Capital lease obligations	<u>\$10,062</u>	<u>\$177</u>	<u>(\$2,777)</u>	<u>\$7,462</u>	<u>\$2,077</u>

The following System property included in the accompanying financial statements was leased under capital leases as of June 30, 2011 and 2010:

	<u>2011</u>	<u>2010</u>
Buildings and improvements	\$10,528	\$11,699
Machinery and equipment	_5,722	8,821
Total	16,250	20,520
Less accumulated depreciation	(9,249)	(9,757)
Total	\$7,001	\$10,763

NOTES TO THE FINANCIAL STATEMENTS (in \$1,000's) FOR THE YEARS ENDED JUNE 30, 2011 and 2010

NOTE 10 – System Obligations Under Capital Leases (continued):

Future net minimum rental payments, which are required under the System leases for the years ending June 30, are as follows:

2012	\$1,306
2013	1,320
2014	927
2015	210
2016	104
2017-2021	0
Total minimum lease payments	3,867
Less amount representing interest	(197)
Obligations under capital leases	<u>\$3,670</u>

Total interest expense under the System capital leases and included in the accompanying financial statements was \$131 and \$407, respectively, during the years ended June 30, 2011 and 2010. Depreciation of the capital lease assets is included in depreciation expense of the Statements of Revenues, Expenses and Changes in Net Assets.

NOTE 11– Operating Leases:

The System has entered into various noncancellable operating lease agreements covering certain buildings and equipment. The lease terms range from one to ten years. The expense for operating leases was \$6,090 and \$5,723, respectively, for years ended June 30, 2011 and 2010.

Future minimum lease payments on noncancellable operating leases for the years ending June 30, are as follows:

2012	\$ 4,483
2013	3,560
2014	2,676
2015	1,601
2016	1,586
2017-2021	767
Total future minimum obligation	<u>\$14,673</u>

NOTE 12- Unemployment Insurance and Workers Compensation:

The System is self-insured for unemployment insurance and workers compensation. These risks are subject to various claim and aggregate limits, with excess liability coverage provided by an independent insurer. Liabilities are recorded when it is probable a loss has occurred and the amount of the loss can be reasonably estimated. These losses include an estimate for claims that have been incurred, but not reported. The estimated liabilities are based upon an independent actuarial determination of the present value of the anticipated future payments.

Changes in unemployment and workers compensation for the years ended June 30, 2011 and 2010 are as follows:

			<u> 2011</u>	
	Beginning			Ending
	Balance	<u>Additions</u>	Reductions	Balance
Unemployment insurance	\$1,055	\$ 2,719	(\$2,074)	\$1,700
Workers compensation	3,068	6,444	(6,493)	3,019
Total	<u>\$4,123</u>	<u>\$9,163</u>	<u>(\$8,567)</u>	<u>\$4,719</u>
			2010	
	Beginning			Ending
	Balance	<u>Additions</u>	Reductions	Balance
Unemployment insurance	\$1,936	\$ 1,420	(\$2,301)	\$1,055
Workers compensation	3,068	6,523	(6,523)	3,068
Total	<u>\$5,004</u>	<u>\$7,943</u>	<u>(\$8,824)</u>	<u>\$4,123</u>

NOTES TO THE FINANCIAL STATEMENTS (in \$1,000's) FOR THE YEARS ENDED JUNE 30, 2011 and 2010

NOTE 13- System Other Noncurrent Liability Activity:

The activity with respect to System other noncurrent liabilities for the years ended June 30, 2011 and 2010 was as follows:

		2	<u>2011</u>		
	Beginning			Ending	
	Balance	Additions	Reductions	<u>Balance</u>	Current
Refundable advances under					
federal loans program	\$ 7,074	\$ 1,047	(\$ 306)	\$ 7,815	\$ -
Compensated absences	46,041	31,056	(28,718)	48,379	31,402
Deferred revenue	33,978	37,395	(33,823)	37,550	37,550
Other non-current liabilities -					
Due to State	5,775	<u>-</u>	(415)	5,360	435
Total	<u>\$92,868</u>	<u>\$69,498</u>	(\$63,262)	<u>\$99,104</u>	<u>\$69,387</u>
		2	2010		
	Beginning			Ending	
	Beginning <u>Balance</u>	Additions	Reductions	Ending <u>Balance</u>	Current
Refundable advances under	0 0	Additions		U	Current
Refundable advances under federal loans program	0 0	Additions \$ 392		U	Current \$ -
	Balance		Reductions	Balance	
federal loans program	<u>Balance</u> \$ 7,545	\$ 392	Reductions (\$ 863)	<u>Balance</u> \$ 7,074	\$ -
federal loans program Compensated absences	Balance \$ 7,545 43,072	\$ 392 30,290	Reductions (\$ 863) (27,321)	Balance \$ 7,074 46,041	\$ - 30,897
federal loans program Compensated absences Deferred revenue	Balance \$ 7,545 43,072	\$ 392 30,290	Reductions (\$ 863) (27,321)	Balance \$ 7,074 46,041	\$ - 30,897

NOTE 14– Extinguishment of Debt:

During 2011, no debt was considered to be extinguished through refunding of prior issues by a portion of the current issues. In prior years, NSHE defeased revenue bonds by placing the proceeds of new bonds in an irrevocable escrow account to provide for all future debt service payments on the old bonds. Accordingly, the escrow account assets and the liability for the defeased bonds are not included in NSHE's financial statements. At June 30, 2011, \$20,725 of bonds outstanding are considered defeased.

NOTE 15– Irrevocable Letter of Credit:

In connection with its worker's compensation liability coverage, the System is required to maintain a \$400 standby letter of credit. An additional letter of credit was established in April 2004 in connection with the System's self-insured workers' compensation liability; the amount as of June 30, 2011 was \$1,618. A letter of credit was established in July 2003 in connection with the DRI Lease Revenue Bond in the amount of \$2,100. No advances were made under the letters of credit during the years ended June 30, 2011 and 2010.

NOTE 16- System Pension Plans:

Substantially all permanent employees of the System are covered by retirement plans. Classified employees are covered by the State of Nevada Public Employees Retirement System ("PERS"), a cost-sharing multiple-employer public employee retirement system. Professional employees are covered under PERS or up to three Alternative Retirement Plans.

All permanent System classified employees are mandated by State law to participate in PERS. PERS is a defined benefit plan. Employees who retire with 5 or more years of service at age 65, 10 or more years of service at age 60 or with 30 years or more of service at any age are entitled to a retirement benefit, payable monthly for life, equal to 2.67% percent of the employee's average compensation for each year of service up to 30 years, with a maximum of 75 percent. An employee's average compensation is the average of the employee's highest compensation for 36 consecutive months. A diminished benefit is provided to all eligible employees upon early retirement, if such employees have achieved the years of service required for regular retirement. PERS also provides death and disability benefits. Benefits for employees hired after January 1, 2010 have a slightly reduced benefit structure. Benefits are established by State statute.

The authority for establishing and amending the obligation to make contributions is provided by statute. Contribution rates are also established by statute. Active employees contribute to PERS at a rate of either 11.25% or 0% of annual covered wages depending on the contribution option selected. The System is required to contribute to PERS at a rate of either 11.25% or 21.5% of annual covered wages, depending on the option selected by the employee. The System is not liable for any unfunded liabilities of PERS.

PERS issues a comprehensive annual financial report that includes financial statements and required supplementary information. The report may be obtained by writing to PERS at 693 W. Nye Lane, Carson City, NV 89703-1599.

NOTES TO THE FINANCIAL STATEMENTS (in \$1,000's) FOR THE YEARS ENDED JUNE 30, 2011 and 2010

NOTE 16- System Pension Plans(continued):

In addition to PERS, certain exempt employees have the option of participating in various retirement plans provided through the Teachers Insurance and Annuity Association and the College Retirement Equities Fund, the American Century Family of Funds, VALIC, and Fidelity Investments. Under these defined contribution plans, the System and participants make annual contributions to purchase individual, fixed or variable annuities equivalent to retirement benefits earned or to participate in a variety of mutual funds.

System employees may elect to participate in voluntary tax sheltered annuity and deferred compensation programs subject to maximum contribution limits established annually by the Internal Revenue Service. The employee contributions are not matched by the System.

The System's contribution to all retirement plans for the years ended June 30, 2011 and 2010 was approximately \$72,683 and \$75,784, respectively, equal to the required contribution for each year.

NOTE 17– System Postemployment Benefits Other than Pensions:

In June 2004, the GASB issued Statement No. 45, *Accounting and Financial Reporting by Employers for Postemployment Benefits Other than Pensions*, which requires accrual-based measurement, recognition and disclosure of other postemployment benefits (OPEB) expense, such as retiree medical and dental costs, over the employees' years of service, along with the related liability, net of any plan assets.

Public employees who meet the eligibility requirements for retirement and at the time of retirement are participants in the program, have the option upon retirement to continue group insurance including medical, dental, vision, accidental death and dismemberment, travel accident, long-term disability, mental health, substance abuse and life insurance benefits. Nevada Administrative Code 287.530 established this benefit upon the retiree. Monthly contributions are deducted from pension checks. The cost varies depending on which health plan the retiree chooses, as well as the amount of the State subsidy they receive.

The Public Employees Benefits Program administers these benefits as a multiple employer cost sharing plan. The State Retirees' Health and Welfare Benefits Trust Fund has been created to provide benefits to retirees and their beneficiaries. The unfunded actuarial accrued liability for the trust, as of the most recent valuation on July 1, 2010, is \$947,000. This compares to \$1,850,000 on July 1, 2009. This is recorded on the financial statements of the trust and the State as a fiduciary fund, but not on the financial statements of the System.

Complete financial statements for the State Retirees' Health and Welfare Benefits Fund can be obtained from the Accounting Department at the Public Employees Benefit Program, 901 S. Stewart St., Carson City, NV 89701.

The System's contribution for the retired employee group insurance assessment for the years ended June 30, 2011 and 2010 was approximately \$3,355 and \$12,277, respectively, equal to the required contribution each year. This significant reduction resulted from a lowering of the contribution rate by the legislature during the 26th special session.

NOTE 18 - System Commitments and Contingent Liabilities:

The System is a defendant or co-defendant in legal actions. Based on present knowledge and advice of legal counsel, System management believes any ultimate liability in these matters, in excess of insurance coverage, will not materially affect the net assets, changes in net assets or cash flows of the System.

The System has an actuarial study of its workers' compensation losses completed every other year. The study addresses the reserves necessary to pay open claims from prior years and projects the rates needed for the coming year. The System uses a third party administrator to adjust its workers' compensation claims.

The System is self-insured for its unemployment liability. The System is billed by the State each quarter based the actual unemployment benefits paid by the State. Each year the System budgets resources to pay for the projected expenditures. The amount of future benefits payments to claimants and the resulting liability to the System cannot be reasonably determined as of June 30, 2011.

The estimated cost to complete property authorized or under construction at June 30, 2011 is \$76,082. These costs will be financed by State appropriations, private donations, available resources and/or long-term borrowings.

NOTE 19- Risk Management:

The System is an entity created by the Constitution of the State of Nevada. The System transfers its tort liabilities (other than Medical Malpractice) to the Tort Claims Fund of the State of Nevada (State). The State retains the first \$2,000 of loss and purchases excess liability in the amount of \$10,000 excess of a \$2,000 self insured retention (SIR).

The System purchases the following commercial insurance:

Coverage for direct physical loss or damage to the System's property with limits of \$500,000 per occurrence and a \$500 SIR.

NOTES TO THE FINANCIAL STATEMENTS (in \$1,000's) FOR THE YEARS ENDED JUNE 30, 2011 and 2010

NOTE 19– Risk Management (continued):

Worker's compensation (foreign and domestic) with statutory limits excess of a \$750 SIR. Employee dishonesty with limits of \$1,250 and a deductible of \$50.

Medical malpractice with limits of \$1,000 per occurrence and \$3,000 aggregate. Allied health malpractice with limits of \$1,000 per occurrence and \$3,000 aggregate.

The System purchases other commercial insurance for incidental exposures where prudent. The amount of claim settlements did not exceed the insurance coverage for any of the past three years.

The System is charged an assessment to cover its portion of the State's cost of the Tort Claims fund.

NOTE 20– Subsequent Events:

At the September 2011 Board of Regents meeting, the Board of Regents approved the issuance of up to \$75,000 in long term, fixed rate tax exempt revenue bonds. The purpose of the bond issue would be to refinance various outstanding debts. The transaction is expected to be completed no later than December 31, 2011.

NOTE 21– Functional Classification of System Expenses:

The following is the functional classifications of expenses as reported on the Statements of Revenues, Expenses and Changes in Net Assets for the years ended June 30, 2011 and 2010.

	2011	<u>2010</u>
Instruction	496,288	\$ 501,483
Research	109,222	113,167
Public service	63,165	63,187
Academic support	115,115	115,104
Institutional support	143,879	143,211
Student services	108,381	107,795
Operation and maintenance of plant	122,190	112,960
Scholarships and fellowships	101,044	77,988
Auxiliary enterprises	70,328	75,615
Other expenditures	715	-
Depreciation	92,557	92,855
Total	<u>\$1,422,884</u>	\$1,403,365

(Remainder of this page left intentionally blank)

NOTES TO THE FINANCIAL STATEMENTS (in \$1,000's) FOR THE YEARS ENDED JUNE 30, 2011 and 2010

NOTE 22 - System Related Organizations:

As described in Note 1, the System Related Organizations columns in the financial statements includes the financial data of the System's discretely presented campus foundations and medical school practice plans. Due to the condensed natures of this information, the individual line items may not necessarily agree with the financial statements of the system related organization, although the totals agree with the financial statements. Condensed combining financial data of the System related organizations is as follows:

NEVADA SYSTEM OF HIGHER EDUCATION SYSTEM RELATED ORGANIZATIONS NET ASSETS AS OF JUNE 30, 2011 (in \$1,000)

ASSETS	UNR Foundation	UNR AAUN	UNR AAUN Endowment	Practice Plans	DRI Foundation
Current Assets		<u></u>	<u> </u>		
Cash and cash equivalents	\$26,911	\$ 1,339	\$ 4	\$ 3,763	\$ 200
Short-term investments	97,840	-	5,371	4,445	_
Other current assets	2,453	324	1	7,238	2
Total Current Assets	127,204	1,663	5,376	15,446	202
Noncurrent Assets					
Capital assets, net	44	62	-	2,373	486
Endowment investments	20,354	-	-	´ -	-
Other noncurrent assets	19,815	1,003	-	984	_
Total Noncurrent Assets	40,213	1,065		3,357	486
TOTAL ASSETS	167,417	2,728	5,376	18,803	688
<u>LIABILITIES</u>					
Current Liabilities					
Due to affiliates	5,100	302	-	1,462	-
Current portion of long-term debt	-	-	-	-	87
Other current liabilities	42	310	11	3,755	2
Total Current Liabilities	5,142	612	11_	_5,217	89
Noncurrent Liabilities					
Long-term debt	-	-	-	-	99
Other noncurrent liabilities	1,995	1,864		445	
Total Noncurrent Liabilities	1,995	1,864		445	_ 99
TOTAL LIABILITIES	<u>7,137</u>	2,476	11	_5,662	188
NET ASSETS					
Invested in capital assets, net of related debt	44	62	-	1,896	486
Restricted:					
Nonexpendable	100,749	100	3,770	-	-
Expendable	47,750	-	1,523	-	20
Unrestricted	12,037	90	72	11,245	(6)
TOTAL NET ASSETS	<u>\$160,280</u>	<u>\$252</u>	<u>\$5,365</u>	<u>\$13,141</u>	<u>\$ 500</u>

NOTES TO THE FINANCIAL STATEMENTS (in \$1,000's) FOR THE YEARS ENDED JUNE 30, 2011 and 2010

DRI Research <u>Park</u>	TMCC Foundation	WNC Foundation	GBC Foundation	UNLV Foundation	CSN <u>Foundation</u>	NSC Foundation	Total System Related <u>Organizations</u>
\$ 1	\$1,098	\$1,051	\$ 407	\$ 19,192	\$ 632	\$ 1,351	\$ 55,949
-	68	58	811 17	26,478 6,866	2,814 252	4	137,759
1	1,166	1,109	1,235	52,536	3,698	1,355	210,991
			5.6	212			2 222
-	389	- 1,514	56 4,072	212 129,920	1,181	-	3,233 157,430
_	- _	92	102	38,621	862	_1,707	63,186
	389	1,606	4,230	168,753	2,043	_1,707	223,849
1	1,555	2,715	5,465	221,289	_5,741	3,062	434,840
-	-	-	10	-	-	-	6,874
-	-	-	-	- 2.076	-	-	87
$\frac{3}{3}$	<u>879</u> 879		$\frac{2}{12}$	$\frac{2,076}{2,076}$	<u>19</u> 19		7,099 14,060
				2,070			
-	-	-	-	-	-	-	99
<u>126</u> 126				<u>4,277</u> 4,277		-	8,707 8,806
_120				4,277			
129	879	-	12	6,353	19		22,866
			5.0	50			2.602
-	-	-	56	59	-	-	2,603
-	395	597	3,266	112,322	1,988	569	223,756
(128)	281	2,102 16	1,177 954	78,072 24,483	1,944 1,790	2,273 220	134,561
(\$128)	<u>\$676</u>	\$2,715	<u>\$5,453</u>	\$214,936	\$5,722	\$3,06 <u>2</u>	51,054 \$411,974

NOTES TO THE FINANCIAL STATEMENTS (in \$1,000's) FOR THE YEARS ENDED JUNE 30, 2011 and 2010

NOTE 22 - System Related Organizations (continued):

NEVADA SYSTEM OF HIGHER EDUCATION SYSTEM RELATED ORGANIZATIONS NET ASSETS AS OF JUNE 30, 2010 (in \$1,000)

<u>ASSETS</u>	UNR <u>Foundation</u>	UNR <u>AAUN</u>	UNR AAUN <u>Endowment</u>	Practice <u>Plans</u>	DRI <u>Foundation</u>
Current Assets					
Cash and cash equivalents	\$23,001	\$ 1,401	\$ 5	\$ 6,536	\$ 320
Short-term investments	78,706	-	4,528	742	-
Other current assets	3,422	580		8,187	104
Total Current Assets	105,129	1,981	4,533	15,465	424
Noncurrent Assets					
Capital assets, net	12	64	-	2,415	16
Endowment investments	19,434	_	-	-	-
Other noncurrent assets	23,673	1,232	<u>-</u> _	_1,120	
Total Noncurrent Assets	43,119	1,296		3,535	16
TOTAL ASSETS	148,248	3,277	4,533	19,000	440
<u>LIABILITIES</u> Current Liabilities					
Due to affiliates	3,579	607	_	1,084	-
Current portion of long-term debt	-	-	-	-	86
Other current liabilities	47	_284		4,439	_107
Total Current Liabilities	3,626	891		5,523	193
Noncurrent Liabilities					
Long-term debt	-	-	-	-	185
Other noncurrent liabilities	2,268	2,090		859	
Total Noncurrent Liabilities	2,268	2,090		<u>859</u>	<u> 185</u>
TOTAL LIABILITIES	5,894	2,981		6,382	378
NET ASSETS					
Invested in capital assets, net of related debt	12	64	-	1,667	16
Restricted:					
Nonexpendable	84,916	204	3,170	-	-
Expendable	47,516	-	1,287	-	-
Unrestricted	9,910	28	76	10,951	46
TOTAL NET ASSETS	<u>\$142,354</u>	<u>\$296</u>	<u>\$4,533</u>	<u>\$12,618</u>	<u>\$ 62</u>

NOTES TO THE FINANCIAL STATEMENTS (in \$1,000's) FOR THE YEARS ENDED JUNE 30, 2011 and 2010

DRI Research <u>Park</u>	TMCC Foundation	WNC Foundation	GBC Foundation	UNLV <u>Foundation</u>	CSN Foundation	NSC <u>Foundation</u>	Total System Related <u>Organizations</u>
\$ 1	\$ 940	\$1,131	\$ 425	\$ 9,012	\$ 714	\$ 1,212	\$ 44,698
-	151 49	63	1,663 108	18,019 4,701	1,697 1,345	419	105,506 18,978
<u></u>	$\frac{49}{1,140}$	1,194	2,196	31,732	3,756	1,631	<u>169,182</u>
-	-	-	70	215	-	-	2,792
-	304	1,254	2,694	115,030	1,141	1 407	139,857
<u> </u>	304	83 1,337	$\frac{24}{2,788}$	37,129 152,374	<u>80</u> _1,221	1,487 1,487	$\frac{64,828}{207,477}$
 -		1,557	2,700	132,374	_1,221	1,407	201,411
1	1,444	2,531	4,984	<u>184,106</u>	4,977	_3,118	376,659
-	-	31	9	-	-	-	5,310
- 3	558	-		139	3	35	86
3	558	31	<u>172</u>	139	3	35	11,174
-	-	-	-	-	-	-	185
130				4,080			9,427
130	_			4,080			9,612
133	_558	31	<u>172</u>	4,219	3	35	20,786
-	-	-	70	61	-	-	1,890
_	310	568	2,976	89,838	1,141	569	183,692
-	-	1,895	804	67,457	2,281	2,360	123,360
(132)	576	37	962	22,531	1,552	154	46,691
<u>(\$132)</u>	<u>\$886</u>	<u>\$2,500</u>	<u>\$4,812</u>	<u>\$179,887</u>	<u>\$4,974</u>	<u>\$3,083</u>	<u>\$355,873</u>

NOTES TO THE FINANCIAL STATEMENTS (in \$1,000's) FOR THE YEARS ENDED JUNE 30, 2011 and 2010

NOTE 22 - System Related Organizations (continued):

NEVADA SYSTEM OF HIGHER EDUCATION SYSTEM RELATED ORGANIZATIONS REVENUES, EXPENSES AND CHANGES IN NET ASSETS (in \$1,000)

FOR THE YEAR ENDED JUNE 30, 2011

	UNR <u>Foundation</u>	UNR <u>AAUN</u>	UNR AAUN Endowment	Practice <u>Plans</u>	DRI <u>Foundation</u>
Operating Revenues					
Patient revenue	\$ -	\$ -	\$ -	\$58,614	\$ -
Contract revenue	-	-	-	7,355	-
Contributions	10,819	371	1	-	743
Campus support	2,349	-	-	-	317
Other operating revenues	1,350	103		2,637	1
Total operating revenues	14,518	474	1	68,606	1,061
Operating Expenses					
Program expenses	343	-	-	33,657	-
Depreciation	12	-	-	806	-
Other operating expenses	3,308	202	12	30,616	357
Total operating expenses	3,663	202	12	65,079	<u>357</u>
Operating income (loss)	10,855	272	_(11)	3,527	704
Nonoperating Revenues (Expenses)					
Payments to System campuses and divisions	(17,170)	(393)	_	(2,976)	(260)
Other nonoperating revenues (expenses)	18,253	<u> </u>	843	(28)	(6)
Total nonoperating expenses	1,083	_(316)	<u>843</u>	(3,004)	(266)
Income (loss) before other revenue, expenses					
gains or losses	11,938	(44)	832	523	438
Additions to permanent endowments	5,988	_	-	-	-
Other revenues	_				
Total other revenues (expenses)	5,988				
Increase (decrease) in net assets	17,926	(44)	832	523	438
Net assets - beginning of year	_142,354	296	4,533	12,618	62
Net assets - end of year	<u>\$160,280</u>	<u>\$ 252</u>	<u>\$5,365</u>	<u>\$13,141</u>	<u>\$500</u>

NOTES TO THE FINANCIAL STATEMENTS (in \$1,000's) FOR THE YEARS ENDED JUNE 30, 2011 and 2010

DRI Research <u>Park</u>	TMCC Foundation	WNC Foundation	GBC <u>Foundation</u>	UNLV <u>Foundation</u>	CSN <u>Foundation</u>	NSC <u>Foundation</u>	<u>Total</u>
\$ -	\$ -	\$ -	\$ -	\$ -	\$ -	\$ -	\$ 58,614
-	-	-	-	-	-	-	7,355
-	544	791	227	23,908	1,079	455	38,938
55 3	142	129	293 	2,789 738	385	5	5,945 5,408
<u>5</u>	686	920	577	27,435	1,464	460	116,260
-	-	253	53	-	-	-	34,306
-	-	-	13	26	-	-	857
<u>54</u> 54	<u>453</u> <u>453</u>	489 742	<u>368</u> 434	4,561 4,587	<u>778</u> 778	<u>244</u> 244	41,442 76,605
	<u> 433</u>			4,587			
4	233	178	143	22,848	<u>686</u>	216	39,655
-	(530)	(114)	(425)	(14,897)	(830)	(237)	(37,832)
	87	<u>151</u>	628	19,706	617		40,328
	<u>(443)</u>	37	203	<u>4,809</u>	(213)	_(237)	2,496
4	(210)	215	346	27,657	473	(21)	42,151
	(210)		340	27,037	<u>4/3</u>	(21)	42,131
-		-	295	7,392	275	-	13,950
			295	7 202	275		13,950
				7,392		-	13,930
4	(210)	215	641	35,049	748	(21)	56,101
(132)	886	2,500	4,812	179,887	4,974	3,083	355,873
(\$128)	\$676	\$ 2,715	\$5,453	\$214,936	\$ 5,722	\$3,062	\$411,974

NOTES TO THE FINANCIAL STATEMENTS (in \$1,000's) FOR THE YEARS ENDED JUNE 30, 2011 and 2010

NOTE 22 - System Related Organizations (continued):

NEVADA SYSTEM OF HIGHER EDUCATION SYSTEM RELATED ORGANIZATIONS REVENUES, EXPENSES AND CHANGES IN NET ASSETS (in \$1,000)

FOR THE YEAR ENDED JUNE 30, 2010

	UNR <u>Foundation</u>	UNR <u>AAUN</u>	UNR AAUN Endowment	Practice <u>Plans</u>	DRI Foundation
Operating Revenues					
Patient revenue	\$ -	\$ -	\$ -	\$61,334	\$ -
Contract revenue	_	-	_	8,848	_
Contributions	21,345	363	-	´ -	623
Campus support	1,859	-	_	_	280
Other operating revenues	1,245	110	_	2,542	67
Total operating revenues	24,449	473	<u> </u>	72,724	970
Operating Expenses					
Program expenses	224	-	-	37,042	-
Depreciation	7	1	-	932	-
Other operating expenses	3,177	207	660	35,205	447
Total operating expenses	3,408	208	660	73.179	447
Operating income (loss)	21,041	265	(660)	(455)	523
Nonoperating Revenues (Expenses)					
Payments to System campuses and divisions	(16,054)	(1,134)	-	(1,538)	(555)
Other nonoperating revenues (expenses)	10,425	124	447	(120)	125
Total nonoperating expenses	_(5,629)	(1,010)	447	(1,658)	(430)
Income (loss) before other revenue, expenses					
gains or losses	15,412	(745)	_(213)	(2,113)	93
Additions to permanent endowments	4,038	-	-	-	-
Other revenues	_				
Total other revenues (expenses)	4,038				
Increase (decrease) in net assets	19,450	(745)	(213)	(2,113)	93
Net assets - beginning of year	_122,904	1,041	4,746	14,731	(31)
Net assets - end of year	<u>\$142,354</u>	\$ 296	<u>\$4,533</u>	\$12,618	<u>\$62</u>

NOTES TO THE FINANCIAL STATEMENTS (in \$1,000's) FOR THE YEARS ENDED JUNE 30, 2011 and 2010

DRI Research <u>Park</u>	TMCC Foundation	WNC Foundation	GBC <u>Foundation</u>	UNLV Foundation	CSN <u>Foundation</u>	NSC Foundation	<u>Total</u>
\$ -	\$ -	\$ -	\$ -	\$ -	\$ -	\$ -	\$ 61,334
-	-	-	-	-	-	-	8,848
-	1,009	547	174	18,692	826	1,310	44,889
40	144	121	119	1,774	-	-	4,216
<u>3</u>	$\frac{1}{1,154}$	<u>131</u> 678	$\frac{-77}{370}$	898 21,364	$\frac{377}{1,203}$	25 1,335	5,476 124,763
<u>43</u>	1,134		_370	21,304	_1,203		_124,703
_	-	243	47	-	_	-	37,556
2 45	-	-	10	47	4	-	1,003
45		434	372	13,385	662	2,186	57,000
47	_220	<u>677</u>	429	13,432	<u>666</u>	2,186	95,559
(4)	934	1	(59)	7,932	537	(851)	29,204
_	(988)	(139)	(1,905)	(20,175)	(6,681)	(126)	(49,295)
<u>-</u> _	60	142	351	10,858	153		22,565
	(928)	3	(1,554)	(9,317)	(6,528)	(126)	(26,730)
(4)	6	4	(1,612)	(1.205)	(5.001)	(977)	2.474
(4)	6	4	(1,613)	(1,385)	(5,991)	<u>(977)</u>	2,474
-		-	74	14,368	574	-	19,054
			74	14 269	-		19,054
			74	14,368	574		19,034
(4)	6	4	(1,539)	12,983	(5,417)	(977)	21,528
(128)	880	2,496	6,351	166,904	10,391	4,060	334,345
(\$132)	\$886	\$ 2,500	\$4,812	\$179,887	\$ 4,974	\$3,083	\$355,873

NOTES TO THE FINANCIAL STATEMENTS (in \$1,000's) FOR THE YEARS ENDED JUNE 30, 2011 and 2010

NOTE 22 - System Related Organizations (continued):

UNR Foundation:

Cash and cash equivalents at June 30, 2011 and 2010, consists of:

	<u>2011</u>	<u>2010</u>
Cash	\$7,224	\$ 2,279
Money funds	726	1,462
Commingled funds	17,561	18,829
Certificates of deposit	0	331
Treasury bills and notes	1,400	100
	<u>\$26,911</u>	<u>\$23,001</u>

The fair value of investments at June 30, 2011 and 2010, are as follows:

	<u>2011</u>	<u>2010</u>
Equity Investments	\$ 614	\$ 480
Bonds	14,215	16,874
Commingled funds	79,879	65,345
Certificates of deposit	4,166	4,392
U.S. Government Securities	19,320	11,049
	<u>\$118,194</u>	\$98,140

At June 30, 2011, the Foundation investments had the following maturities:

_	Investment Maturities (in Years)							
-	Fair Value	Less than 1	1-5	6-10	11-38			
Equity investments	\$ 614	\$ 614	\$ -	\$ -	\$ -			
Bonds	14,215	970	3,285	2,921	7,039			
Commingled funds	79,879	79,879	-	-	-			
Certificates of deposit	4,166	2,553	1,613	-	-			
U.S. Government securities	<u>19,320</u>	13,825	41	4,681	773			
	<u>\$118,194</u>	<u>\$97,841</u>	<u>\$4,939</u>	<u>\$7,602</u>	<u>\$7,812</u>			

The Foundation's investment policy for cash and cash equivalents is to exercise sufficient due diligence to minimize investing cash and cash equivalents in instruments that will lack liquidity. The Foundation, through its Investment Managers considers the operating funds to be two discrete pools of funds: a short-term pool and an intermediate-term pool. The short-term pool shall be funded in an amount sufficient to meet the expected daily cash requirements of the Foundation. The goals of the investments are to maintain the principal in the account while maximizing the return on the investments. The short-term pool is staggered in 30, 60, and 90 day investments. Appropriate types of investments are money market funds, certificates of deposit, commercial paper, U.S. Treasury bills and notes, mortgage backed securities (U.S. Government) and internal loans to the University of Nevada, Reno secured by a promissory note with an appropriate interest rate. The intermediate-term pool is invested in fixed income securities generally having an average maturity of three years or less in order to take advantage of higher yields.

The cumulative net appreciation (depreciation) of investments at June 30, 2011 and 2010 was \$1,417 and \$(8,623), respectively.

Investment Risk Factors

There are many factors that can affect the value of investments. Some factors, such as credit risk and concentrations of credit risk may affect fixed income securities, which are particularly sensitive to credit risks and changes in interest rates. The Investment Committee of the Foundation has policies regarding acceptable levels of risk. The committee meets quarterly to review the investments. Significant amounts of the investments are held with Commonfund which also has policies regarding acceptable levels of risk.

Concentration of Credit Risk

Concentration of credit risk is the risk of loss attributed to the magnitude of a government's investment in a single issuer.

The Foundation restricts investment of cash and cash equivalents and investments to financial institutions with high credit standing and The Commonfund, a nonprofit membership corporation operated by and for its member colleges, universities and independent schools. The Foundation currently purchases certificates of deposit of less than two hundred fifty thousand dollars per bank or institution. Commercial

NOTES TO THE FINANCIAL STATEMENTS (in \$1,000's) FOR THE YEARS ENDED JUNE 30, 2011 and 2010

NOTE 22 - System Related Organizations (continued):

paper is limited to a maximum of 10% of the total cash available. The Foundation has not experienced any losses in such accounts and believes it is not exposed to any significant credit risk on cash and cash equivalents and investments.

Credit Risk

Generally, credit risk is the risk that an issuer of an investment will not fulfill its obligation to the holder of the investment. This is measured by the assignment of a rating by a nationally recognized statistical rating organization.

_	AAA	AA	A	BBB	Not Rated	
Equity investments	\$ -	\$ -	\$ -	\$ -	\$ 614	
Bonds	4,984	251	714	570	7,696	
Commingled funds	-	-	-	-	79,879	
Certificates of deposit	-	-	-	-	4,166	
U.S. Government securities					19,320	
	<u>\$4,984</u>	<u>\$251</u>	<u>\$714</u>	<u>\$ 570</u>	<u>\$111,675</u>	

Fixed income securities to obligations of the U.S. Government are not considered to have credit risk. In addition, investments held by the Commonfund are not rated by statistical rating organizations.

Interest Rate Risk

Interest rate risk is the risk that changes in interest rates will adversely affect the fair value of an investment. As a means of limiting its exposure to fair value losses arising from rising interest rates, the Foundation's investment policy limits the maturities of U.S. Treasury instruments and certificates of deposit to no more than 90 days unless the rate justifies the return and the current liquidity requirements are met.

Foreign Currency Risk

Foreign currency risk is the risk that changes in exchange rates will adversely affect the fair value of an investment or a deposit. Foreign investments are managed by the Commonfund who has policies in place to address foreign currency risk.

Custodial Credit Risk – Deposits

In the case of deposits, this is the risk that in the event of a bank failure, the Foundation's deposits exceed FDIC limits and as a result may not be returned to the Foundation. All cash deposits are primarily on deposit with two financial institutions and several investment companies. The Foundation does not have a deposit policy for custodial credit risk. As of June 30, 2011, the Foundation's bank balances totaled \$17,112. Of this balance, \$1,350 was covered by depository insurance and/or collateralized and \$7,756 is held by the Commonfund government Securities Fund and subject to their investment policies. The remaining \$8,005 was subject to custodial credit risk and as a result was uninsured at June 30, 2011.

Custodial Credit Risk - Investments

For an investment, this is the risk that, in the event of the failure of the counterparty, the Foundation will not be able to recover the value of its investments or collateral securities that are in the possession of an outside party. Investments consist primarily of open-end mutual funds through a single custodian. Debt and equity securities other than open-end mutual funds are uncollateralized.

UNLV Foundation:

The UNLV Foundation discloses its deposits with financial institutions, investments, and reverse repurchase agreements in accordance with GASB Statement No. 40, Deposit and Investment Risk Disclosures-an amendment of GASB Statement No. 3.

Custodial Credit Risk

The custodial credit risk for deposits is the risk that, in the event of a failure of a depository financial institution, the UNLV Foundation will not be able to recover deposits or collateral securities that are in the possession of an outside party. At June 30, 2011, the total balance for the UNLV Foundations cash and money market funds was \$19,192. Of this balance, \$2,433 in cash was held at one bank of which \$250 was covered by the Federal Deposit Insurance Corporation, and \$2,183, was uninsured.

NOTES TO THE FINANCIAL STATEMENTS (in \$1,000's) FOR THE YEARS ENDED JUNE 30, 2011 and 2010

NOTE 22 - System Related Organizations (continued):

Of the cash and money market balances of \$16,759 held by brokerage firms at June 30, 2010, \$850 was covered by Securities Investor Protection Corporation (SIPC) and \$15,909 was uninsured.

Investments include the following at June 30, 2010:

	<u>2011</u>	<u>2010</u>
Mutual funds	\$ 6,142	\$ 5,797
Certificates of deposit	907	701
Equities	70,858	55,129
U.S. government obligations	37,204	24,405
Corporate obligations	33,763	30,565
Mortgage-backed securities	864	10,045
Alternative investments	6,660	6,407
Total marketable securities at fair value	<u>\$156,398</u>	<u>\$133,049</u>

Credit Risk

Credit risk is the risk that an issuer will not fulfill its obligations. The UNLV Foundation reduces its exposure to credit risk with policy guidelines that instruct money managers to purchase securities rated investment grade or better. However, up to 25% of the fixed-income portfolios may be allocated to below investment grade. The credit ratings of fixed income investments at June 30, 2010 follow:

						Below Investment
	<u>Total</u>	AAA	<u>AA</u>	<u>A</u>	BBB	Grade
Mutual funds	\$ 6,142	\$ 20	\$ -	\$ 311	\$1,582	\$ 4,229
U.S. corporate bonds	29,015	3,466	3,287	8,401	13,555	306
Non-U.S. corporate bonds	4,748	411	851	1,597	1,889	-

In accordance with GASB Statement No. 40, U.S. government obligations, mortgage-backed securities, cash, and money market funds backed by the full faith and credit of the federal government are not included in the above table. Alternative investments are not rated by industry rating agencies.

Interest Rate Risk

Interest rate risk is the risk that changes in interest rates will adversely affect the fair value of an investment. The UNLV Foundation's policy guidelines on maturity parameters state that the fixed-income portfolio's average weighted duration is to remain within 20% of the benchmark duration.

For investments in donor-restricted endowment funds, the UNLV Foundation uses the Lehman Aggregate Bond Index average as the benchmark; maturity as of June 30, 2011, was 7.2 years. The fixed-income portfolio's average maturity was 7.2 years. Interest rates range from 0.08% to 10.38%.

For investments in donor-restricted expendable funds, the UNLV Foundation uses the Lehman Aggregate Index average as the benchmark; maturity as of June 30, 2011, was 7.1 years. The fixed income-portfolio's average maturity was 7.0 years. Interest rates range from 0% to 19.0%.

	Maturity	Maturity	Maturity	Maturity	Maturity
	Under 1 Year	1-5 Years	5-10 Years	Over 10 Years	<u>Total</u>
Mutual funds	\$ 6,142	\$ -	\$ -	\$ -	\$ 6,142
Certificates of deposit	-	807	100	-	907
Mortgage backed securities	-	-	46	864	864
U.S. government obligations	18,528	4,159	1,938	12,579	37,204
U.S. corporate bonds	1,514	7,827	12,221	7,453	29,015
Non-U.S. corporate bonds	<u>294</u>	1,130	2,830	494	4,748
Investment in securities at					
fair value	<u>\$26,478</u>	<u>\$ 13,923</u>	<u>\$ 17,089</u>	\$ 21,390	<u>\$ 78,880</u>

NOTES TO THE FINANCIAL STATEMENTS (in \$1,000's) FOR THE YEARS ENDED JUNE 30, 2011 and 2010

NOTE 22 - System Related Organizations (continued):

Foreign Currency Risk

Foreign currency risk is the risk that changes in exchange rates will adversely affect the fair value of an investment or a deposit. All non-U.S. corporate bonds are traded in U.S. dollars. The UNLV Foundation investment managers have policies that address foreign currency risk.

During the year ended June 30, 2011 and 2010, the UNLV Foundation recognized \$20,309 and \$11,918, respectively, in investment gains. Earnings included \$3,731 and \$3,865, respectively, from interest and dividends, \$3,930 and \$1,199, respectively, from net realized gains on the sale of investments, and \$13,465 and \$7,478, respectively, from the change in investment fair value. Investment expenses of \$814 and \$616, respectively, and amortization of bond discounts of \$2 and \$8, respectively, were netted against earnings.

(Remainder of this page left intentionally blank)

SUPPLEMENTAL INFORMATION

	<u>UNR</u>	System	<u>DRI</u>	TMCC	WNC
<u>ASSETS</u>					
Current Assets Cash and cash equivalents	\$ 35,280	\$ 49,780	\$ 7,676	\$ 7,991	\$ 770
Restricted cash and cash equivalents	\$ 33,280 0	\$ 49,780 0	\$ 7,676 151	\$ 7,991 0	\$ 770
Short-term investments	88,193	12,397	19,416	21,706	4,123
Accounts receivable, net	25,680	472	2,978	1,391	495
Receivable from U.S. Government	20,366	1,850	3,616	465	1,028
Receivable from State of Nevada	1,672	0	212	11	5
Pledges receivable, net	225	0	0	0	0
Current portion of loans receivable, net	977	245	0	12	7
Inventories	2,865	131	0	14	0
Deposits and deferred expenditures, current	635	36	14	4	0
Total Current Assets	175,893	64,911	34,063	31,594	6,428
Noncurrent Assets					
Cash held by State Treasurer	16,728	0	193	0	1,326
Restricted cash and cash equivalents	26,916	0	0	0	0
Receivable from State of Nevada	0	0	0	0	0
Endowment investments	120,841	10,575	27,292	8,967	225
Deposits and deferred expenditures	5,201	513	0	0	0
Loans receivable, net	6,172	1,029	0	234	0
Capital assets, net	703,666	30,857	70,338	60,430	34,921
Pledges receivable	1,865	0	0	0	0
Other noncurrent assets Total Noncurrent Assets	881,389	296 43,270	97,823	69,631	36,472
TOTAL ASSETS	1,057,282	108,181	131,886	101,225	42,900
<u>LIABILITIES</u> Current Liabilities					
Accounts payable	18,708	2,345	630	1,176	202
Accrued payroll and related liabilities	8,356	478	799	1,100	501
Unemployment insurance and workers compensation liability	1,744	43	121	180	88
Current portion of compensated absences	11,584	1,706	3,161	1,136	506
Current portion of long-term debt	8,282	0	608	0	0
Current portion of obligations under capital leases	621	0	5	0	0
Accrued interest payable	7,236	0	83	62	0
Deferred revenue	14,199	1,600	3,032	793	27
Funds held in trust for others	2,191	0	195	87	146
Other	0	0	359	435	0
Total Current Liabilities	72,921	6,172	8,993	4,969	1,470
Noncurrent Liabilities					
Refundable advances under federal loan programs	4,746	0	0	282	0
Compensated absences	8,292	358	862	534	285
Long-term debt	277,076	0	8,604	0	0
Obligations under capital leases	1,257	0	0	0	0
Due to State of Nevada Total Noncurrent Liabilities	201 271	259	0 466	4,925	285
	<u>291,371</u>	358	9,466	5,741	285
TOTAL LIABILITIES	364,292	6,530	18,459	10,710	1,755
Net Assets					
Invested in capital assets, net of related debt	412,441	30,806	61,272	55,070	34,921
Restricted - Nonexpendable	37,972	7,201	20,645	4,728	226
Restricted - Expendable - Scholarships, research and instruction	77,341	3,081	8,622	4,837	54
Restricted - Expendable - Loans	5,168	1,865	0	(13)	0
Restricted - Expendable - Capital projects	52,682	55	598	5,778	1,326
Restricted - Expendable - Debt service	6,865	0	0	(56)	0
Unrestricted	100,521	58,643	22,290	20,171	4,618
TOTAL NET ASSETS	\$ 692,990	\$101,651	\$113,427	\$90,515	\$41,145
		-			

<u>GBC</u>	UNLV	CSN	NSC	TOTAL
\$ 954	\$ 68,265	\$ 13,647	\$ 2,402	\$ 186,765
0	0	0	0	151
3,969	194,537	42,783	6,893	394,017
572	3,230	2,719	453	37,990
139	10,121	158	569	38,312
135	638	258	8	2,939
0	0	0	0	225
18	698	57	0	2,014
0 68	1,973 7,615	695 678	270 172	5,948 9,222
5,855	287,077	60,995	10,767	677,583
		00,,775	10,707	
55	5,880	3,803	2,362	30,347
0	5,043	752	0	32,711
0	2,511	961	0	3,472
216 0	49,809 1,806	5,168 37	0	223,093 7,557
0	3,133	13	0	10,581
43,198	797,061	216,560	29,083	1,986,114
0	0	0	0	1,865
0	0	0	0	296
43,469	865,243	227,294	31,445	2,296,036
49,324	1,152,320	288,289	42,212	2,973,619
	·			
194	11,523	2,485	793	38,056
167	14,548	2,251	150	28,350
306	1,710	492	35	4,719
434	9,608	2,708	559	31,402
126	10,813	0	0	19,829
0	238	344	0	1,208
13	4,601	0	0	11,995
128	14,372	2,754	645	37,550
83	5,207	538	3 0	8,450
1,451	72,620	11,572	2,185	794 182,353
		11,572		
0	2,784	3	0	7,815
254	4,875	1,217	300	16,977
1,467	218,814	0	0	505,961
0	805 0	400 0	0	2,462
1,721	227,278	1,620	300	4,925 538,140
	299,898		2,485	720,493
3,172	299,898	13,192	2,403	720,493
41,605	568,197	215,816	29,083	1,449,211
216	11,960	2,340	0	85,288
620	40,649	5,335	101	140,640
23 677	966 13,249	0 5,516	0 2,362	8,009 82,243
494	7,001	0,510	2,302	14,304
2,517	210,400	46,090	8,181	473,431
¢ 46 150	¢ 952 422	¢ 275 007	e 20.707	e 2 252 124
\$46,152	\$ 852,422	\$ 275,097	\$ 39,727	\$ 2,253,126

AS OF JUNE 30, 2009

	UNR	System	<u>DRI</u>	TMCC	WNC
ASSETS					
Current Assets Cash and cash equivalents	\$ 29,437	\$ 2,502	\$ 6,705	\$ 7,061	\$ 2,099
Restricted cash and cash equivalents	\$ 29,437 0	\$ 2,302	\$ 0,703 157	0	\$ 2,099
Short-term investments	84,654	10,150	16,062	18,546	4,719
Accounts receivable, net	20,525	277	3,002	1,027	239
Receivable from U.S. Government	15,797	1,116	3,702	1,061	552
Receivable from State of Nevada	1,472	515	145	270	867
Pledges receivable, net	0	0	0	0	0
Current portion of loans receivable, net	1,190	61	0	10	13
Inventories	3,378	147	0	11	0
Deposits and deferred expenditures, current	2,297	36	83	0	6
Total Current Assets	158,750	14,804	29,856	27,986	8,495
Noncurrent Assets					
Cash held by State Treasurer	48,736	0	974	2	1,495
Restricted cash and cash equivalents	0	0	0	0	0
Receivable from State of Nevada	16,919	0	0	0	0
Endowment investments	103,644	9,206	23,466	7,752	197
Deposits and deferred expenditures	2,850	550	0	0	0
Loans receivable, net	6,157	1,133	0	276	4
Capital assets, net	670,637	29,171	71,995	61,348	35,983
Pledges receivable	0	0	0	0	0
Other noncurrent assets	0	317	0	0	0
Total Noncurrent Assets	848,943	40,377	96,435	69,378	37,679
TOTAL ASSETS	1,007,693	55,181	126,291	97,364	46,174
<u>LIABILITIES</u>					
Current Liabilities	15000		000		220
Accounts payable	15,906	2,203	820	1,442	320
Accrued payroll and related liabilities	8,388	590	760	1,364	367
Unemployment insurance and workers compensation liability	1,235	38 1,686	76	180 1,152	45 584
Current portion of compensated absences Current portion of long-term debt	11,069 7,444	0 0	3,247 576	1,132	0
Current portion of ioligations under capital leases	556	0	114	0	108
Accrued interest payable	6,125	0	91	66	0
Deferred revenue	12,700	1,627	1,707	752	242
Funds held in trust for others	1,266	0	316	97	139
Other	0	0	577	415	0
Total Current Liabilities	64,689	6,144	8,284	5,468	1,805
Noncurrent Liabilities					
Refundable advances under federal loan programs	4,726	0	0	227	0
Compensated absences	7,392	340	714	520	244
Long-term debt	249,102	0	9,212	0	0
Obligations under capital leases	2,444	0	5	0	1,149
Due to State of Nevada	0	0	0	5,360	0
Total Noncurrent Liabilities	263,664	340	9,931	6,107	1,393
TOTAL LIABILITIES	328,353	6,484	18,215	11,575	3,198
NET ASSETS					
Net Assets					
Invested in capital assets, net of related debt	412,121	29,171	62,244	55,573	34,726
Restricted - Nonexpendable	36,848	6,523	20,622	3,539	197
Restricted - Expendable - Scholarships, research and instruction	64,564	2,639	4,494	4,760	173
Restricted - Expendable - Loans	4,877	1,410	0	67	0
Restricted - Expendable - Capital projects	69,013	308	1,470	5,108	1,495
Restricted - Expendable - Debt service	5,672	0	0	(66)	169
Unrestricted	86,245	8,646	19,523	16,801	6,226
TOTAL NET ASSETS	\$ 679,340	\$48,697	\$108,353	\$85,782	\$42,986

GBC	UNLV	CSN	NSC	TOTAL
\$ 829	\$ 62,832	\$ 15,409	\$ 2,063	\$ 128,937
0	0	0	0	157
3,525	158,836	42,189	5,685	344,366
434	2,862	2,249	550	31,165
573	15,887	361	348	39,397
112	664	138	112	4,295
19	288	54	0	1,635
0 22	1,960 5,659	542 222	331 129	6,369 8,454
0	3,639	0	0	306
5,514	248,988	61,164	9,218	565,081
		01,104	9,210	
514	7,720	3,021	2,437	64,899
0	6,842	0	0	6,842
0	3,149	11,741	0	31,809
188	43,730	4,462	0	192,645
0	1,939	0	0	5,339
0	3,061	15	0 29,354	10,646
42,655	819,366 0	209,483	29,334	1,969,992 317
43,357	885,807	228,722	31,791	
	1,134,795			
48,871	1,134,795	289,886	41,009	2,847,570
279	9,154	5,110	1,340	36,574
188	14,246	1,931	114	27,948
137	1,973	421	18	4,123
461	9,584	2,657	457	30,897
121	11,911	0	0	20,052
0	978	321	0	2,077
14	4,844	0	0	11,140
216	13,117 4,249	3,046	571	33,978
98 0	4,249	471 0	6	6,642 26
0	0	0	0	992
1,514	70,056	13,957	2,506	174,449
1,514			2,300	
0	2,118	3	0	7,074
248	4,196	1,161	329	15,144
1,593	229,628	0	0	489,535
0	1,043	744	0	5,385
0	0	0	0	5,360
1,841	236,985	1,908	329	522,498
3,355	307,041	15,865	2,835	696,947
40,942	578,200	208,418	29,354	1,450,749
188	11,880	2,291	0	82,088
394	34,532	4,220	761	116,537
26	1,033	0	0	7,413
890	17,345	14,762	2,437	112,828
372	7,837	0	0	13,984
2,704	176,927_	44,330	5,622	367,024
\$45,516	\$827,754	\$ 274,021	\$ 38,174	\$ 2,150,623

NEVADA SYSTEM OF HIGHER EDUCATION COMBINING SCHEDULE OF REVENUES, EXPENSES AND CHANGES IN NET ASSETS (in \$1,000's) FOR THE YEAR ENDED JUNE 30, 2011

	UNR	System	DRI	TMCC	WNC
Operating Revenues	0.07.066	Φ	Φ	Ø 12 420	n 4 400
Student tuition and fees (net of scholarship allowance of \$91,504)	\$ 97,066	\$ 0	\$ 0	\$13,429	\$ 4,490
Federal grants and contracts	91,381	3,478	29,001	19,342	76
State grants and contracts	13,377	0	373	1,069	982
Local grants and contracts	26,234	0	286	0	12
Other grants and contracts	12,382	682	1,797	504	0
Campus support	0	0	0	0	16
Sales and services of educational departments (including \$3,043 from System related organizations)	28,081	3,678	0	846	415
Sales and services of auxiliary enterprises (net of scholarship allowances of \$5,464)	29,991	0	0	1,164	868
Interest earned on loans receivable	147	0	0	2	0
Other operating revenues	2,552	8,392	10,296	183	160
Total Operating Revenues	301,211	16,230	41,753	36,539	7,019
Operating Expenses					
Employee compensation and benefits	(321,672)	(19,797)	(32,485)	(43,131)	(21,710)
Utilities	(10,499)	(1,641)	(1,281)	(1,314)	(675)
Supplies and services	(124,495)	(15,065)	(11,534)	(9,740)	(5,978)
Scholarships and fellowships	(20,585)	(720)	0	(11,697)	(4,758)
Program expenses, System related organizations	0	0	0	0	0
Depreciation	(29,540)	(3,204)	(4,908)	(3,092)	(1,421)
Other operating expenses	0	0	0 (50.200)	0	(52)
Total Operating Expenses	(506,791)	_(40,427)_	(50,208)	(68,974)	(34,594)
Operating (Loss) Income	(205,580)	(24,197)	(8,455)	(32,435)	(27,575)
Nonoperating Revenues (Expenses)					
State appropriations	173,315	23,970	9,303	35,231	18,204
Refund to State	0	0	0	0	0
Transfers to/from System Administration	(12,984)	49,089	(2,145)	(2,658)	(525)
Gifts including \$30,830 from System related organizations)	15,691	1,639	239	592	283
Investment income, net	33,273	2,545	6,809	4,249	799
Loss on disposal of capital assets	217	(92)	(52)	(12)	(21)
Interest expense	(12,981)	0	(646)	(258)	(61)
Other nonoperating revenues (expenses)	(1,486)	0	0	0	0
Federal grants and contracts	13,681	0	0	0	7,055
Total Nonoperating Revenues (Expenses)	208,726	77,151	13,508	_37,144_	_25,734_
Income before other revenues, expenses	3,146	52,954	5,053	4,709	(1,841)
Other Revenues (Expenses)					
State appropriations restricted for capital purposes Capital grants and gifts including (\$2,958 from System related organizations)	(3,047) 10,533	0	0	0 (2)	0
Additions to permanent endowments (including \$181 from System related organizations)	3,018	0	21	26	0
Total Other Revenues (Expenses)	_10,504	0	21	24	0
Increase (Decrease) in Net Assets	13,650	52,954	5,074	4,733	(1,841)
Net Assets					
Net assets - beginning of year	679,340	48,697	108,353	85,782	42,986
Net Assets - end of year	\$ 692,990	\$101,651	\$113,427	\$90,515	\$41,145

GBC	UNLV	CSN	NSC	Eliminations	Total 2011
\$ 2,978	\$ 154,525	\$ 50,073	\$ 6,244	\$ 0	\$ 328,805
1,874	47,999	1,271	1,603	(9,672)	186,353
474	12,219	6,428	423	0	35,345
779	332	465	14	0	28,122
66	1,470	60	147	0	17,108
0	0	0	0	0	16
488	23,777	2,409	23	0	59,717
673	41,875	1,681	1,220	0	77,472
0	47	0	0	0	196
0	5,456	961	28	0	28,028
7,332	287,700	_63,348_	9,702	(9,672)	761,162
(18,941)	(324,146)	(112,071)	(13,329)	0	(907,282)
(801)	(13,484)	(4,155)	(353)	0	(34,203)
(3,743)	(83,199)	(36,451)	(7,213)	9,672	(287,746)
(897)	(27,232)	(31,883)	(3,272)	0	(101,044)
0	0	0	0	0	0
(1,587)	(37,253)	(10,493)	(1,059)	0	(92,557)
(25,969)	(485,314)	(195,053)	(25,226)	9,672	(52) (1,422,884)
(18,637)	(197,614)	(131,705)	(15,524)	0	(661,722)
	<u> </u>	<u>(</u>			(11)
16,291 0	169,727 0	90,154 0	12,888	0	549,083
(541)	(23,798)	(5,609)	(68) (829)	0	(68) 0
492	14,969	857	237	0	34,999
596	32,400	6,622	824	0	88,117
0	(1,630)	(36)	0	0	(1,626)
(93)	(10,249)	(64)	0	0	(24,352)
(264)	5,573	0	(54)	0	3,769
2,792	32,421	40,843	3,977	0	100,769
19,273	219,413	132,767	16,975	0	750,691
636	21,799	1,062	1,451	0	88,969
0	0	0	0	0	(3,047)
0	2,810	(2)	102	0	13,441
0	59	16	0	0	3,140
0	2,869	14	102	0	13,534
636	24,668	1,076	1,553	0	102,503
45,516	827,754	274,021	38,174	0	2,150,623
\$46,152	\$ 852,422	\$ 275,097	\$ 39,727	\$ 0	\$ 2,253,126

NEVADA SYSTEM OF HIGHER EDUCATION COMBINING SCHEDULE OF REVENUES, EXPENSES AND CHANGES IN NET ASSETS (in \$1,000's) FOR THE YEAR ENDED JUNE 30,2010

	UNR	System	DRI	TMCC	WNC
Operating Revenues Student trition and food (not of scholarship	¢ 01.775	e 0	e 0	012 570	¢ 4776
Student tuition and fees (net of scholarship allowance of \$79,721)	\$ 81,775	\$ 0	\$ 0	\$13,578	\$ 4,776
Federal grants and contracts	88,140	2,657	28,242	3,524	1,332
State grants and contracts	13,847	0	153	1,715	1,055
Local grants and contracts	37,250	0	340	0	60
Other grants and contracts	11,755	895	2,444	111	0
Campus support	0	0	0	0	9
Sales and services of educational departments (including \$3,806 from System related organizations)	28,809	4,322	0	973	216
Sales and services of auxiliary enterprises (net of scholarship allowances of \$3,585)	28,304	0	0	1,161	874
Interest earned on loans receivable	126	0	0	2	0
Other operating revenues	2,759	251	9,193	45	151
Total Operating Revenues	292,765	8,125	40,372	21,109_	8,473_
Operating Expenses					
Employee compensation and benefits	(326,510)	(20,411)	(31,348)	(42,727)	(21,316)
Utilities	(12,417)	(1,717)	(1,407)	(1,524)	(693)
Supplies and services	(112,221)	(11,846)	(9,675)	(9,491)	(4,652)
Scholarships and fellowships	(15,616)	(492)	0	(10,034)	(4,270)
Program expenses, System related organizations	0	0	0	0	0
Depreciationand amortization expense	(27,110)	(2,786)	(4,972)	(3,087)	(1,304)
Other operating expenses	0	0	0	0	(38)
Total Operating Expenses	(493,874)	(37,252)	(47,402)	(66,863)	(32,273)
Operating (Loss) Income	(201,109)	(29,127)	(7,030)	(45,754)	(23,800)
Nonoperating Revenues (Expenses)					
State appropriations	134,644	26,967	8,666	22,138	11,419
Refund to State	0	0	0	0	0
Transfers to/from System Administration	(10,940)	36,324	(1,502)	(1,857)	(475)
Gifts including \$30,730 from System related organizations)	16,686	352	556	206	252
Investment income, net	23,165	2,160	4,599	2,887	830
Loss on disposal of capital assets	(797)	(165)	(201)	(17)	(6)
Interest expense	(9,798)	0	(686)	(341)	(66)
Other nonoperating revenues (expenses)	(1,603)	(1)	(139)	0	305
Federal grants and contracts	58,007	0	0	27,538	12,118
Total Nonoperating Revenues (Expenses)	209,364	_65,637_	11,293	50,554_	24,377_
Income before other revenues, expenses, gains or losses	8,255	36,510	4,263	4,800	577
Other Revenues (Expenses)					
State appropriations restricted for capital purposes	43,278	325	383	657	0
Capital grants and gifts including (\$14,030 from System related organizations)	3,664	0	0	0	0
Additions to permanent endowments (including \$78 from System related organizations)	1,277	3	15	39	0
Total Other Revenues (Expenses)	48,219	328	398	696	0
Increase (Decrease) in Net Assets	56,474	36,838	4,661	5,496	577
Net Assets					
Net assets - beginning of year	622,866	11,859	103,692	80,286	42,409
Net Assets - end of year	\$ 679,340	\$48,697	\$108,353	\$85,782	\$42,986

GBC	UNLV	CSN	NSC	Eliminations	Total 2010
\$ 2,989	\$ 146,854	\$ 47,410	\$ 5,505	\$ 0	\$ 302,887
1,737	56,584	1,850	1,310	(11,376)	174,000
376	13,383	6,047	358	0	36,934
1,994	589	151	23	0	40,407
65	1,747	83	71	0	17,171
0	0	0	0	0	9
481	24,568	2,208	17	0	61,594
622	45,042	1,695	1,152	0	78,850
0	60	1	0	0	189
0	6,655	282	29	0	19,365
8,264	295,482	59,727	8,465	(11,376)	731,406
(19,650)	(345,198)	(111,166)	(12,970)	0	(931,296)
(1,147)	(13,872)	(4,381)	(384)	0	(37,542)
(5,948)	(79,296)	(35,587)	(6,306)	11,376	(263,646)
(864)	(21,022)	(23,494)	(2,196)	0	(77,988)
0	0	0	0	0	0
(1,875)	(40,092)	(10,710)	(919)	0	(92,855)
(29,484)	$\frac{0}{(499,480)}$	<u>0</u> (185,338)	(22,775)	11,376	$\frac{(38)}{(1,403,365)}$
(21,220)	(203,998)	(125,611)	(14,310)	0	(671,959)
10,010	118,347	56,936	7,949	0	397,076
0	0	0	(328)	0	(328)
(440)	(16,806)	(3,761)	(543)	0	0
504	14,289	714	135	0	33,694
466	22,839	4,490	543	0	61,978
0	(1,349)	59	0	0	(2,476)
(99)	(10,819)	(86)	0	0	(21,895)
340	491	0	(74)	0	(681)
9,171	85,411	68,919	7,771	0	268,935
19,952	212,403	127,271	15,453	0	736,304
(1,268)	8,405	1,660	1,143	0	64,345
0	2 422	12 902	0	0	(1.969
0	3,422	13,803	0	0	61,868
0	9,748	7,049	461	0	20,922
0	257	16	0	0	1,607
0	13,427	20,868	461	0	84,397
(1,268)	21,832	22,528	1,604	0	148,742
46,784	805,922	251,493	36,570	0	2,001,881
\$ 45,516	\$ 827,754	\$ 274,021	\$ 38,174	\$ 0	\$ 2,150,623

Nevada System of Higher Education Supplementary Schedule of Expenditures of Federal Awards Fiscal Year 2010-11



)							
	CFDA Number	UNR	UNLV	DRI	NSC	CSN	GBC	TMCC	WNC	WNC SYSTEM	Total
CCDF Cluster											
Health and Human Services											
ADMINISTRATION FOR CHILDREN AND FAMILIES Pass Through Nv-Dept of Health & Human Srvcs Div of Welfare -Child Care and Development Block Grant -	FAMILIES Div of 93.575	0 \$	\$ 50,188	0 &	0 \$	0 %	0 &	O •Vr	0 &	0 \$\dots	\$ 50,188
Contract No.: N/A											
Pass Through NV-DEPT OF HEALTH AND HUMAN SERVICES -Child Care and Development Block Grant Contract No.: CONV6663	1AN 93.575 5rant -	7,551	0	0	0	0	0	0	0	0	7,551
Pass Through Nevada Department of Health & Human Services -Child Care Mandatory and Matching Funds of the Child Care and Development Fund - Contract No.: N/A	man 93.596 nds of the N/A	0	344	0	0	0	0	0	0	0	344
Total for ADMINISTRATION FOR CHILDREN AND FAMILIES	EN AND	7,551	50,532	0	0	0	0	0	0	0	58,083
Total for Health and Human Services		7,551	50,532	0	0	0	0	0	0	0	58,083
CCDF Cluster		7,551	50,532	0	0	0	0	0	0	0	58,083

(AUDIT COMMITTEE 12/01/11) Ref. A-4, Page 70 of 247

CFDA Number	UNR	UNLV	DRI	NSC	CSN	GBC	GBC TMCC	WNC	WNC SYSTEM	Total
CDBG - Entitlement Grant Cluster										
Dept. of Housing and Urban Development										
OFFICE OF COMMUNITY PLANNING AND DEVELOPMENT Pass Through CITY OF HENDERSON -Community 14.218 Development Block Grants/Entitlement Grants - Contract No.: 132-CDBG	0	27,494	0	0	0	0	0	0	0	27,494
Total for OFFICE OF COMMUNITY PLANNING AND DEVELOPMENT	0	27,494	0	0	0	0	0	0	0	27,494
Total for Dept. of Housing and Urban Development	0	27,494	0	0	0	0	0	0	0	27,494
CDBG - Entitlement Grant Cluster	0	27,494	0	0	0	0	0	0	0	27,494

	CFDA Number	mber	UNR	UNLV	DRI	NSC	CSN	GBC	TMCC	WNC	SYSTEM	Total
Child Nutrition Cluster												
Department of Agriculture												
FOOD AND NUTRITION SERVICE Pass Through Nevada Dept of Education -Special Milk Program for Children - Contract No.: M-102150-09		10.556	0	0	0	0	0	0	1,855	0	0	1,855
Pass Through NV-DEPT OF EDUCATION -Special Milk Program for Children - Contract No.: M-102250-09	Milk	10.556	ю	0	0	0	0	0	0	0	0	ю
Pass Through Nevada Department of Health & Human Services -Summer Food Service Program for Children -		10.559	0	1,047	0	0	0	0	0	0	0	1,047
Pass Through Nv-Dept of Education -Summer Food Service Program for Children - Contract No.: OSP-1051689	Service	10.559	0	40,573	0	0	0	0	0	0	0	40,573
Pass Through NV-DEPT OF EDUCATION -Summer Food Service Program for Children - Contract No.: OSP-1051690	_	10.559	15,528	0	0	0	0	0	0	0	0	15,528
D Total for FOOD AND NUTRITION SERVICE	E		15,531	41,621	0	0	0	0	1,855	0	0	59,007
Total for Department of Agriculture			15,531	41,621	0	0	0	0	1,855	0	0	59,007
S Child Nutrition Cluster g			15,531	41,621	0	0	0	0	1,855	0	0	59,007

(AUDIT COMMITTEE 12/01/11) Ref. A-4, Page 72 of 247

CFDA Number	lumber	UNR	UNLV	DRI	NSC	CSN	GBC	TMCC	WNC	SYSTEM	Total
Early Intervention Services (IDEA) Cluster	EA) Clu	ster									
Department of Education											
OFFICE OF SPECIAL EDUCATION & REHABILITATIVE SVCE Pass Through NV-DEPT OF HEALTH AND HUMAN 84.181 SERVICES -Special Education_Grants for Infants and Families with Disabilities - Contract No.: 081002	VE SVCE 84.181	2	0	0	0	0	0	0	0	0	2
Pass Through NV-DEPT OF HEALTH AND HUMAN SERVICES -Special Education Grants for Infants and Families with Disabilities - Contract No.: 19-001-93-9CX-11	84.181	12,381	0	0	0	0	0	0	0	0	12,381
Pass Through NV-DEPT OF HEALTH AND HUMAN SERVICES -Special Education_Grants for Infants and Families with Disabilities - Contract No.: MEMO	84.181	198	0	0	0	0	0	0	0	0	198
Total for OFFICE OF SPECIAL EDUCATION & REHABILITATIVE SVCE		12,581	0	0	0	0	0	0	0	0	12,581
Total for Department of Education		12,581	0	0	0	0	0	0	0	0	12,581
Early Intervention Services (IDEA)		12,581	0	0	0	0	0	0	0	0	12,581
Economic Development Cluster Department of Commerce											
ECONOMIC DEVELOPMENT ADMINISTRATION Direct -Economic Adjustment Assistance	11.307	0	0	10,397	0	0	0	0	0	0	10,397
Total for ECONOMIC DEVELOPMENT ADMINISTRATION		0	0	10,397	0	0	0	0	0	0	10,397
Total for Department of Commerce		0	0	10,397	0	0	0	0	0	0	10,397
Economic Development Cluster		0	0	10,397	0	0	0	0	0	0	10,397

(AUDIT COMMITTEE 12/01/11) Ref. A-4, Page 73 of 247

CFDA Number	UNR	UNLV	DRI	NSC	CSN	GBC	TMCC	WNC	WNC SYSTEM	Total
Educational Technology State Grants Cluster	Cluster									
Department of Education										
OFFICE OF ELEMENTARY AND SECONDARY EDUCATION										
Pass Through WASHOE COUNTY SCHOOL DISTRICT- 84.318 NV -Education Technology State Grants - Contract No.: PO121883	3,727	0	0	0	0	0	0	0	0	3,727
Total for OFFICE OF ELEMENTARY AND SECONDARY EDUCATION	3,727	0	0	0	0	0	0	0	0	3,727
Total for Department of Education	3,727	0	0	0	0	0	0	0	0	3,727
Educational Technology State Grants	3,727	0	0	0	0	0	0	0	0	3,727

CFD	CFDA Number	UNR	UNLV	DRI	NSC	CSN	GBC	TMCC	WNC	SYSTEM	Total
Head Start Cluster											
Health and Human Services											
HHS Direct -ARRA-ARRA - Head Start	93.708	837,060	0	0	0	0	0	0	0	0	837,060
Direct -ARRA-ARRA - Early Head Start	93.709	662,994	0	0	0	0	0	0	0	0	662,994
Total for HHS		1,500,054	0	0	0	0	0	0	0	0	1,500,054
ADMINISTRATION FOR CHILDREN AND FAMILIES Direct -Head Start	ES 93.600	1,188,867	0	0	0	0	0	0	0	0	1,188,867
Pass Through Acelero Learning -Head Start - Contract No.: 09CH9084/02	93.600	0	191,405	0	0	0	0	0	0	0	191,405
Pass Through CHILDREN'S CABINET -Head Start - Contract No.: OSP-1131157	93.600	8,815	0	0	0	0	0	0	0	0	8,815
Pass Through CHILDREN'S CABINET -Head Start - Contract No.: OSP-1103008	93.600	410,880	0	0	0	0	0	0	0	0	410,880
Pass Through CHILDREN'S CABINET -Head Start - Contract No.: OSP-12206BC	93.600	22,216	0	0	0	0	0	0	0	0	22,216
Pass Through CHILDREN'S CABINET -Head Start - Contract No.: OSP-1131151	93.600	8,830	0	0	0	0	0	0	0	0	8,830

(AUDIT COMMITTEE 12/01/11) Ref. A-4, Page 75 of 247

	CFDA Number	nber	UNR	UNLV	DRI	NSC	CSN	GBC	GBC TMCC WNC SYSTEM	WNC	SYSTEM	Total
$Head\ Start\ Cluster$ Pass Through State Head Start Collaboration -Head Start - Contract No.: 11361		93.600	0	0	C	0	C	0	25,754	0	0	25,754
Total for ADMINISTRATION FOR CHILDREN AND FAMILIES	EN AND	1	1,639,607	191,405	0	0	0	0	25,754	0	0	1,856,766
Total for Health and Human Services		61	3,139,661	191,405	0	0	0	0	25,754	0	0	3,356,820
Head Start Cluster		6,	3,139,661	191,405	0	0	0	0	25,754	0	0	3,356,820

	CFDA Number	UNR	UNLV	DRI	NSC	CSN	GBC	TMCC	WNC	SYSTEM	Total
Highway Planning & Construction Cluster	struction C	luster									
Department of Transportation											
Pass Through Nevada Department of Transportation - Highway Planning and Construction - Contract No.: P357-10-006	n - 20.205 : P357-	0	57,700	0	0	0	0	0	0	0	57,700
Pass Through NV-DEPT OF TRANSPORTATION - Highway Planning and Construction - Contract No.: P269- 11-803	- 20.205	24,600	0	0	0	0	0	0	0	0	24,600
Pass Through NV-DEPT OF TRANSPORTATION - Highway Planning and Construction - Contract No.: P163- 11-803	- 20.205 : P163-	66,723	0	0	0	0	0	0	0	0	66,723
Pass Through NV-DEPT OF TRANSPORTATION - Highway Planning and Construction - Contract No.: P171-10-803	- 20.205	37,910	0	0	0	0	0	0	0	0	37,910
Pass Through NV-DEPT OF TRANSPORTATION - Highway Planning and Construction - Contract No.: P172- 10-803	- 20.205	14,553	0	0	0	0	0	0	0	0	14,553
Pass Through NV-DEPT OF TRANSPORTATION - Highway Planning and Construction - Contract No.: P206- 10-803	- 20.205 : P206-	38,474	0	0	0	0	0	0	0	0	38,474
Pass Through SD- DEPT OF TRANSPORTATION - Highway Planning and Construction - Contract No.: 311055	20.205	19,740	0	0	0	0	0	0	0	0	19,740
Pass Through SD- DEPT OF TRANSPORTATION - Highway Planning and Construction - Contract No.: 310883	20.205	13,226	0	0	0	0	0	0	0	0	13,226
Pass Through UNIV OF SOUTH CAROLINA -Highway Planning and Construction - Contract No.: USC 10-1770	hway 20.205 -1770	18,427	0	0	0	0	0	0	0	0	18,427

조표를 조표를 조표을 조표을 조표를 조표 (AUDIT COMMITTEE 12/01/11) Ref. A-4, Page 77 of 247

CFDA Number	r UNR	UNLV	DRI	NSC	CSN	GBC	GBC TMCC	WNC	WNC SYSTEM	Total
Highway Planning & Construction Cluster Pass Through WESTERN RESEARCH INSTITUTE - 20.205 792,754 Highway Planning and Construction - Contract No.: UNR 000	<i>Iuster</i>	0	0	0	0	0	0	0	0	792,754
Total for FEDERAL HIGHWAY ADMINISTRATION	1,026,407	57,700	0	0	0	0	0	0	0	1,084,107
Total for Department of Transportation	1,026,407	57,700	0	0	0	0	0	0	0	1,084,107
Highway Planning & Construction	1,026,407	57,700	0	0	0	0	0	0	0	1,084,107
1										

(AUDIT COMMITTEE 12/01/11) Ref. A-4, Page 78 of 247

	CFDA Number	ber	UNR	UNLV	DRI	NSC	CSN	GBC	TMCC	WNC	SYSTEM	Total
Highway Safety Cluster												
Department of Transportation												
Pass Through NV-DEPT OF PUBLIC SAFETY -Safety Belt Performance Grants - Contract No.: 210-CP-2		20.609	15,687	0	0	0	0	0	0	0	0	15,687
Pass Through Nv-Dept of Public Safety -Safety Belt Performance Grants - Contract No.: 21-406CP-4	20.	20.609	0	20,949	0	0	0	0	0	0	0	20,949
Pass Through NV-DEPT OF PUBLIC SAFETY -Safety Belt Performance Grants - Contract No.: 29-406CP-3		20.609	95,511	0	0	0	0	0	0	0	0	95,511
Pass Through Nv-Dept of Public Safety -State Traffic Safety Info System Improvement Grants - Contract No.: 21-TR- 2/21-408TR-11		20.610	0	7,122	0	0	0	0	0	0	0	7,122
Total for DOT		1	111,198	28,070	0	0	0	0	0	0	0	139,268
NATIONAL HIGHWAY TRAFFIC SAFETY ADMINISTRATION Pass Through Nevada Department of Public Safety -State 20.600 and Community Highway Safety - Contract No.: 210-CP-	OMINISTRAT State 20.	ATION 20.600	0	99,548	0	0	0	0	0	0	0	99,548
Pass Through Nevada Department of Public Safety -State and Community Highway Safety - Contract No.: 21-CP-3		20.600	0	87,306	0	0	0	0	0	0	0	87,306
Pass Through Nevada Department of Public Safety -State and Community Highway Safety - Contract No.: 21-OP-3		20.600	0	12,205	0	0	0	0	0	0	0	12,205
Pass Through Nevada Department of Public Safety -State and Community Highway Safety - Contract No.: 21-TR-2		20.600	0	7,764	0	0	0	0	0	0	0	7,764

(AUDIT COMMITTEE 12/01/11) Ref. A-4, Page 79 of 247

CFDA	CFDA Number	UNR	UNLV	DRI	NSC	CSN	GBC	TMCC	WNC	SYSTEM	Total
Highway Safety Cluster Pass Through NV-DEPT OF CONSERVATION AND NATURAL RESOURCES -State and Community Highway Safety - Contract No.: 29-OP-5.11	20.600	1,990	0	0	0	0	0	0	0	0	1,990
Pass Through Nv-Dept of Public Safety -State and Community Highway Safety - Contract No.: 21-OP-6	20.600	0	3,486	0	0	0	0	0	0	0	3,486
Pass Through NV-DEPT OF PUBLIC SAFETY -State and Community Highway Safety - Contract No.: 21-PS-2	20.600	4,943	0	0	0	0	0	0	0	0	4,943
Pass Through NV-DEPT OF PUBLIC SAFETY -State and Community Highway Safety - Contract No.: P349-10-803	20.600	30,416	0	0	0	0	0	0	0	0	30,416
Pass Through NV-DEPT OF PUBLIC SAFETY -State and Community Highway Safety - Contract No.: 210-CP-2	20.600	17,471	0	0	0	0	0	0	0	0	17,471
Pass Through NV-DEPT OF PUBLIC SAFETY -State and Community Highway Safety - Contract No.: 210-AL-7.3	20.600	7	0	0	0	0	0	0	0	0	7
Pass Through NV-DEPT OF PUBLIC SAFETY -State and Community Highway Safety - Contract No.: 21-JF-1.26	20.600	1,423	0	0	0	0	0	0	0	0	1,423
Pass Through Nv-Dept of Public Safety -Occupant Protection - Contract No.: 21-405OP-1	20.602	0	25,675	0	0	0	0	0	0	0	25,675
Pass Through Nv-Dept of Public Safety -Occupant Protection - Contract No.: 210-405OP-1	20.602	0	20,650	0	0	0	0	0	0	0	20,650
Total for NATIONAL HIGHWAY TRAFFIC SAFETY ADMINISTRATION		56,245	256,634	0	0	0	0	0	0	0	312,879
Total for Department of Transportation		167,443	284,704	0	0	0	0	0	0	0	452,147

(AUDIT COMMITTEE 12/01/11) Ref. A-4, Page 80 of 247

	CFDA Number	UNR	UNLV	DRI	NSC	CSN	GBC	TMCC	WNC	SYSTEM	Total
Highway Safety Cluster Highway Safety Cluster		167,443	284,704	0	0	0	0	0	0	0	452,147
Homeland Security Cluster Department of Homeland Security	e <i>r</i> rity										
DEPARTMENT OF HOMELAND SECURITY Pass Through LV Metro -Homeland Security Grant Program - Contract No.: 602258-11	Y. 97.067	0	110,528	0	0	0	0	0	0	0	110,528
Pass Through LV Metro -Homeland Security Grant Program - Contract No.: PO4500107847-503	1t 97.067	0	231,199	0	0	0	0	0	0	0	231,199
Pass Through LV Metro -Homeland Security Grant Program - Contract No.: 602068-10	1t 97.067	0	529,854	0	0	0	0	0	0	0	529,854
Total for DEPARTMENT OF HOMELAND SECURITY	SECURITY	0	871,581	0	0	0	0	0	0	0	871,581
Total for Department of Homeland Security	curity	0	871,581	0	0	0	0	0	0	0	871,581
Homeland Security Cluster		0	871,581	0	0	0	0	0	0	0	871,581

(AUDIT COMMITTEE 12/01/11) Ref. A-4, Page 81 of 247

	CFDA Number	UNR	UNLV	DRI	NSC	CSN	GBC	TMCC	WNC	SYSTEM	Total
Other Federal Assistance											
Department of Agriculture											
ANIMAL AND PLANT HEALTH INSPECTION SERVICE	ON SERVICE										
Pass Through NV-DEPT OF AGRICUTURE -Plant and Animal Disease, Pest Control, and Animal Care - Contract No.: APHIS 1003-12	t and 10.025 ontract	6,604	0	0	0	0	0	0	0	0	6,604
Pass Through NV-DEPT OF AGRICUTURE -Plant and Animal Disease, Pest Control, and Animal Care - Contract No.: APHIS 1003-14	t and 10.025 ontract	8,265	0	0	0	0	0	0	0	0	8,265
Pass Through NV-DEPT OF AGRICUTURE -Plant and Animal Disease, Pest Control, and Animal Care - Contract No.: APHIS 1003-01	t and 10.025 ontract	7,749	0	0	0	0	0	0	0	0	7,749
Pass Through NV-DEPT OF AGRICUTURE -Plant and Animal Disease, Pest Control, and Animal Care - Contract No.: PID APHIS 1010-05	t and 10.025 ontract	4,862	0	0	0	0	0	0	0	0	4,862
Pass Through NV-DEPT OF AGRICUTURE -Plant and Animal Disease, Pest Control, and Animal Care - Contract No.: PID APHIS 1010-04	t and 10.025 ontract	3,550	0	0	0	0	0	0	0	0	3,550
Pass Through NV-DEPT OF AGRICUTURE -Plant and Animal Disease, Pest Control, and Animal Care - Contract No.: PID APHIS 1010-02	t and 10.025 ontract	11,775	0	0	0	0	0	0	0	0	11,775
Total for ANIMAL AND PLANT HEALTH INSPECTION SERVICE	SPECTION	42,805	0	0	0	0	0	0	0	0	42,805
FARM SERVICE AGENCY Direct -Outreach and Assistance for Socially Disadvantaged Farmers and Ranchers	vantaged 10.443	211,013	0	0	0	0	0	0	0	0	211,013
Total for FARM SERVICE AGENCY		211,013	0	0	0	0	0	0	0	0	211,013

CFDA	CFDA Number	UNR	UNLV	DRI	NSC	CSN	GBC	TMCC	WNC	SYSTEM	Total
Other Federal Assistance Direct -Specialty Crop Block Grant Program	10.169	0	0	0	0	0	0	0	711	0	711
Direct -Specialty Crop Block Grant Program - Farm Bill	10.170	0	0	0	0	0	0	0	5,520	0	5,520
Total for USDA		0	0	0	0	0	0	0	6,231	0	6,231
COOPERATIVE STATE RESEARCH, EDUCATION, AND EXTENSION SERVICE Direct -Integrated Programs 45,621	AND EXTENS 10.303	JON SERVI 45,621	OE 0	0	0	0	0	0	0	0	45,621
Direct -Agriculture and Food Research Initiative (AFRI)	10.310	186,071	0	0	0	0	0	0	0	0	186,071
Direct -Cooperative Extension Service	10.500	161,659	0	0	0	0	0	0	33,177	0	194,836
Pass Through KANSAS STATE UNIVERSITY - Cooperative Extension Service - Contract No.: S08042.03	10.500	69,115	0	0	0	0	0	0	0	0	69,115
Pass Through KANSAS STATE UNIVERSITY - Cooperative Extension Service - Contract No.: S11168	10.500	445	0	0	0	0	0	0	0	0	445
Pass Through KANSAS STATE UNIVERSITY - Cooperative Extension Service - Contract No.: S08060.02	10.500	34,892	0	0	0	0	0	0	0	0	34,892
Pass Through KANSAS STATE UNIVERSITY - Cooperative Extension Service - Contract No.: S10161	10.500	49,561	0	0	0	0	0	0	0	0	49,561

(AUDIT COMMITTEE 12/01/11) Ref. A-4, Page 83 of 247

CFDA	CFDA Number	UNR	UNLV	DRI	NSC	CSN	GBC	TMCC	WNC	SYSTEM	Total
Other Federal Assistance Pass Through OREGON STATE UNIVERSITY - Cooperative Extension Service - Contract No.: SL064A-A	10.500	1,337	0	0	0	0	0	0	0	0	1,337
Pass Through UNIVERSITY OF ARIZONA -Cooperative Extension Service - Contract No.: PO Y553672	10.500	1,308	0	0	0	0	0	0	0	0	1,308
Pass Through UNIVERSITY OF KENTUCKY -Cooperative Extension Service - Contract No.: 3048107987-11-347	10.500	22,056	0	0	0	0	0	0	0	0	22,056
Pass Through UNIVERSITY OF KENTUCKY -Cooperative Extension Service - Contract No.: 3048106543-10-124	10.500	6,544	0	0	0	0	0	0	0	0	6,544
Described Through UNIVERSITY OF NEBRASKA -Cooperative Extension Service - Contract No.: 26-6365-0001-344	10.500	1,698	0	0	0	0	0	0	0	0	1,698
Dess Through UNIVERSITY OF WYOMING -Cooperative Extension Service - Contract No.: 1000782	10.500	1,920	0	0	0	0	0	0	0	0	1,920
Dass Through UNIVERSITY OF WYOMING -Cooperative Extension Service - Contract No.: UTSTUNV46467NV	10.500	881	0	0	0	0	0	0	0	0	881
Pass Through UNIVERSITY OF WYOMING -Cooperative Extension Service - Contract No.: UTSTUNV46442NV	10.500	1,359	0	0	0	0	0	0	0	0	1,359
Pass Through UTAH STATE UNIVERSITY -Cooperative Extension Service - Contract No.: 080827007	10.500	1,452	0	0	0	0	0	0	0	0	1,452
Pass Through UTAH STATE UNIVERSITY -Cooperative Extension Service - Contract No.: 090757007	10.500	56,678	0	0	0	0	0	0	0	0	56,678

(AUDIT COMMITTEE 12/01/11) Ref. A-4, Page 84 of 247

CFDA	CFDA Number	UNR	UNLV	DRI	NSC	CSN	GBC	TMCC	WNC	SYSTEM	Total
Other Federal Assistance Pass Through WASHINGTON STATE UNIVERSITY - Cooperative Extension Service - Contract No.: G002511	10.500	15,676	0	0	0	0	0	0	0	0	15,676
Total for COOPERATIVE STATE RESEARCH, EDUCATION, AND EXTENSION SERVICE		658,272	0	0	0	0	0	0	33,177	0	691,448
RISK MANAGEMENT AGENCY Discret -Community Outreach and Assistance Partnership Program	10.455	58,538	0	0	0	0	0	0	0	0	58,538
Direct -Crop Insurance Education in Targeted States	10.458	46,337	0	0	0	0	0	0	0	0	46,337
Pass Through UTAH STATE UNIVERSITY -Crop Insurance Education in Targeted States - Contract No.: 10096101	10.458	77,193	0	0	0	0	0	0	0	0	77,193
Total for RISK MANAGEMENT AGENCY		182,067	0	0	0	0	0	0	0	0	182,067
FOOD AND NUTRITION SERVICE Pass Through NV-DEPT OF EDUCATION -Child and Adult Care Food Program - Contract No.: OSP-1131153	10.558	14,169	0	0	0	0	0	0	0	0	14,169
Pass Through NV-DEPT OF EDUCATION -Child and Adult Care Food Program - Contract No.: OSP-1131160	10.558	69,100	0	0	0	0	0	0	0	0	69,100
Total for FOOD AND NUTRITION SERVICE		83,268	0	0	0	0	0	0	0	0	83,268
FOREST SERVICE Direct -Cooperative Forestry Assistance	10.664	101,437	141,337	0	0	0	0	0	0	0	242,775

(AUDIT COMMITTEE 12/01/11) Ref. A-4, Page 85 of 247

CFDA	CFDA Number	UNR	UNLV	DRI	NSC	CSN	GBC	TMCC	WNC	SYSTEM	Total
Other Federal Assistance Pass Through NV-DEPT OF AGRICUTURE -Cooperative Forestry Assistance - Contract No.: USFS 1003-04	10.664	5,945	0	0	0	0	0	0	0	0	5,945
Pass Through NV-DEPT OF AGRICUTURE -Cooperative Forestry Assistance - Contract No.: USFS 1003-09	10.664	6,045	0	0	0	0	0	0	0	0	6,045
Forestry Assistance - Contract No.: PID 0708-01	10.664	8,464	0	0	0	0	0	0	0	0	8,464
Pass Through NV-DEPT OF CONSERVATION AND NATURAL RESOURCES -Cooperative Forestry A Assistance - Contract No.: USDA/SFA/09/20	10.664	57,965	0	0	0	0	0	0	0	0	57,965
Pass Through NV-DEPT OF CONSERVATION AND NATURAL RESOURCES -Cooperative Forestry Assistance - Contract No.: CM01	10.664	5,521	0	0	0	0	0	0	0	0	5,521
Pass Through NV-DEPT OF CONSERVATION AND NATURAL RESOURCES -Cooperative Forestry Assistance - Contract No.: USDA/SFA/09/03	10.664	71,541	0	0	0	0	0	0	0	0	71,541
Pass Through NV-DEPT OF CONSERVATION AND NATURAL RESOURCES -Cooperative Forestry Assistance - Contract No.: USDA/SFA/06/29	10.664	103,206	0	0	0	0	0	0	0	0	103,206
Pass Through Nv-Div of Forestry -Cooperative Forestry Assistance - Contract No.: UF0903	10.664	0	27,344	0	0	0	0	0	0	0	27,344
Direct -Rural Development, Forestry, and Communities	10.672	5,427	0	0	0	0	0	0	0	0	5,427
Pass Through NV-DEPT OF AGRICUTURE -ARRA-Wildland Fire Management - Contract No.: PID 0709-10	10.688	48,458	0	0	0	0	0	0	0	0	48,458

(AUDIT COMMITTEE 12/01/11) Ref. A-4, Page 86 of 247

CFDA	CFDA Number	UNR	UNLV	DRI	NSC	CSN	GBC	TMCC	WNC	SYSTEM	Total
Other Federal Assistance Total for FOREST SERVICE		414,010	168,682	0	0	0	0	0	0	0	582,692
RURAL DEVELOPMENT Direct -Rural Business Enterprise Grants	10.769	0	0	0	0	0	0	0	0	132	132
Total for RURAL DEVELOPMENT		0	0	0	0	0	0	0	0	132	132
Total for Department of Agriculture		1,591,436	168,682	0	0	0	0	0	39,407	132	1,799,656
Department of Commerce											
ECONOMIC DEVELOPMENT ADMINISTRATION Direct -Economic Development_Technical Assistance	11.303	139,464	0	0	0	0	0	0	0	0	139,464
Total for ECONOMIC DEVELOPMENT ADMINISTRATION		139,464	0	0	0	0	0	0	0	0	139,464
NATIONAL INSTITUTE FOR STANDARDS AND TECHNOLOGY Direct -Manufacturing Extension Partnership 11.611	HNOLOGY 11.611	0	0	0	0	0	0	0	0	1,523,836	1,523,836
Total for NATIONAL INSTITUTE FOR STANDARDS AND TECHNOLOGY		0	0	0	0	0	0	0	0	1,523,836	1,523,836
Total for Department of Commerce		139,464	0	0	0	0	0	0	0	1,523,836	1,663,300
Department of Defense CONTRACT - DEPT OF DEFENSE Direct -Contract - Dept of Defense	12.000	0	11,953	0	0	0	0	0	0	0	11,953
Total for CONTRACT - DEPT OF DEFENSE		0	11,953	0	0	0	0	0	0	0	11,953

(AUDIT COMMITTEE 12/01/11) Ref. A-4, Page 87 of 247

	CFDA Number	UNR	UNLV	DRI	NSC	CSN	GBC	TMCC	WNC	SYSTEM	Total
Other Federal Assistance NATIONAL SECURITY AGENCY Direct -Mathematical Sciences Grants Program	12.901	0	14,940	0	0	0	0	0	0	0	14,940
Total for NATIONAL SECURITY AGENCY		0	14,940	0	0	0	0	0	0	0	14,940
Total for Department of Defense		0	26,893	0	0	0	0	0	0	0	26,893
Dept. of Housing and Urban Development	velopment										
OFFICE OF COMMUNITY PLANNING AND DEVELOPMENT Pass Through WHITE PINE CNTY-NV -Community Development Block Grants/Special Purpose Grants/Insular Areas - Contract No.: 1101077	D DEVELOPMENT hity 14.225 s/Insular	7,951	0	0	0	0	0	0	0	0	7,951
Total for OFFICE OF COMMUNITY PLANNING AND DEVELOPMENT	VING AND	7,951	0	0	0	0	0	0	0	0	7,951
Total for Dept. of Housing and Urban Development	Development	7,951	0	0	0	0	0	0	0	0	7,951
Department of the Interior											
CONTRACT - DEPT OF THE INTERIOR Direct -Contract - Dept of the Interior	15.000	0	1,627,571	0	0	0	0	0	0	0	1,627,571
Total for CONTRACT - DEPT OF THE INTERIOR	CRIOR	0	1,627,571	0	0	0	0	0	0	0	1,627,571
BUREAU OF LAND MANAGEMENT Direct -Recreation Resource Management	15.225	0	427,498	0	0	0	0	0	0	0	427,498
Direct -National Fire Plan - Wildland Urban Interface Community Fire Assistance	ace 15.228	107,354	28,159	0	0	0	0	0	0	0	135,513

(AUDIT COMMITTEE 12/01/11) Ref. A-4, Page 88 of 247

CFDA	CFDA Number	UNR	UNLV	DRI	NSC	CSN	GBC	TMCC	WNC	SYSTEM	Total
Other Federal Assistance Total for BUREAU OF LAND MANAGEMENT		107,354	455,657	0	0	0	0	0	0	0	563,011
DEPARTMENT OF THE INTERIOR Direct -Invasive and Noxious Plant Management	15.230	59,057	0	0	0	0	0	0	0	0	59,057
DIDITIEST -Fish, Wildlife and Plant Conservation Resource	15.231	71,531	0	0	0	0	0	0	0	0	71,531
POS Through NATIONAL FISH AND WILDLIFE FOUNDATION -Fish, Wildlife and Plant Conservation Resource Mgmt - Contract No.: 2005-0287-000	15.231	215	0	0	0	0	0	0	0	0	215
Direct -So. Nevada Public Lands Management 71/1	15.235	0	0	0	0	42,830	0	0	0	0	42,830
Total for DEPARTMENT OF THE INTERIOR		130,803	0	0	0	42,830	0	0	0	0	173,633
GEOLOGICAL SURVEY Direct -Nat'l Geological & Geophysical Data Pres Pgrm b o o	15.814	14,633	0	0	0	0	0	0	0	0	14,633
Total for GEOLOGICAL SURVEY		14,633	0	0	0	0	0	0	0	0	14,633
Z V Total for Department of the Interior		252,790	2,083,228	0	0	42,830	0	0	0	0	2,378,848
Department of Justice CONTRACT - DEPT OF JUSTICE Direct - Contract - Dept of Justice	16.000	0	14,744	0	0	0	0	0	0	0	14,744

(AUDIT COMMITTEE 12/01/11) Ref. A-4, Page 89 of 247

	CFDA Number	UNR	UNLV	DRI	NSC	CSN	GBC	TMCC	WNC	SYSTEM	Total
Other Federal Assistance Total for CONTRACT - DEPT OF JUSTICE		0	14,744	0	0	0	0	0	0	0	14,744
VIOLENCE AGAINST WOMEN OFFICE Direct -Grants to Reduce Violent Crimes Against Women on Campus	omen on 16.525	0	83,806	0	0	0	0	0	0	0	83,806
Total for VIOLENCE AGAINST WOMEN OFFICE	FICE	0	83,806	0	0	0	0	0	0	0	83,806
OFFICE OF VICTIMS OF CRIME Pass Through NV-DEPT OF HEALTH AND HUMAN SERVICES -Crime Victim Assistance - Contract No.: 3145/20-SFY10-12-094	AN 16.575 5.:	105,406	0	0	0	0	0	0	0	0	105,406
Total for OFFICE OF VICTIMS OF CRIME		105,406	0	0	0	0	0	0	0	0	105,406
Defice of JUVENILE JUSTICE AND DELINQUENCY PREVENT Pass Through HOME BUILDERS INST -Juvenile 16.726 Mentoring Program - Contract No.: 2009-JU-FX-0002	NQUENCY PREVEN 16.726 02	т 425	0	0	0	0	0	0	0	0	425
Total for OFFICE OF JUVENILE JUSTICE AND DELINQUENCY PREVENT	ND ND	425	0	0	0	0	0	0	0	0	425
BUREAU OF JUSTICE ASSISTANCE Direct -Edward Byrne Memorial State and Local Law Enforcement Assistance Discretionary Grants Program	w 16.580 am	7,960	0	0	0	0	0	0	0	0	7,960
Pass Through Nv-Dept of Public Safety -Edward Byrne Memorial Justice Assistance Grant Program - Contract No.: 09-JAG-00	rme 16.738 act No.:	0	13,105	0	0	0	0	0	0	0	13,105
Total for BUREAU OF JUSTICE ASSISTANCE	3	7,960	13,105	0	0	0	0	0	0	0	21,065

CFDA	CFDA Number	UNR	UNLV	DRI	NSC	CSN	GBC	TMCC	WNC	SYSTEM	Total
Other Federal Assistance Direct Congressionally Recommended Awards	16.753	113,389	107,330	0	0	0	0	0	0	0	220,719
Pass Through NV-DEPT OF HEALTH AND HUMAN SERVICES -ARRA-Recovery Act - State Victim Assistance; Formula Grant Program - Contract No.: VOCARA3145/20-: SFY10-	16.801	39,256	0	0	0	0	0	0	0	0	39,256
Total for DOJ		152,645	107,330	0	0	0	0	0	0	0	259,975
Total for Department of Justice		266,436	218,985	0	0	0	0	0	0	0	485,421
Department of Labor											
Pass Through Nevada Partners IncEmployment and Training Administration Pilots, Demonstrations, and Research Projects - Contract No.: N/A	17.261	0	26,788	0	0	0	0	0	0	0	26,788
Pass Through Nevada Works -Employment and Training Administration Pilots, Demonstrations, and Research Projects - Contract No.: CAN Hybrid 10	17.261	0	0	0	0	0	0	57,691	0	0	57,691
Direct -Community Based Job Training Grants	17.269	0	0	0	0	92,062	0	451,673	0	0	543,735
Pass Through Nevada Cancer Institute -ARRA-Program of Competitive Grants for Worker Training and Placement in High Growth Sectors - Contract No.: GJ-20050-10-60-A-32	17.275	0	0	0	0	207,913	0	0	0	0	207,913
Total for EMPLOYMENT AND TRAINING ADMINISTRATION		0	26,788	0	0	299,975	0	509,364	0	0	836,127
OCCUPATIONAL SAFETY AND HEALTH ADMINISTRATION Direct -Occupational Safety and Health_Susan Harwood 17.502 Training Grants	IRATION 17.502	0	180,799	0	0	0	0	0	0	0	180,799

[AUDIT COMMITTEE 12/01/11] Ref. A-4, Page 91 of 247

CFDA	CFDA Number	UNR	UNLV	DRI	NSC	CSN	GBC	TMCC	WNC	SYSTEM	Total
Other Federal Assistance Total for OCCUPATIONAL SAFETY AND HEALTH		0	180,799	0	0	0	0	0	0	0	180.799
ADMINISTRATION			(C) (O) T								
Total for Department of Labor		0	207,587	0	0	299,975	0	509,364	0	0	1,016,926
Department of Transportation											
FEDERAL HIGHWAY ADMINISTRATION Direct -Highway Training and Education	20.215	0	4,558	0	0	0	0	0	0	0	4,558
Pass Through NV-DEPT OF TRANSPORTATION - Highway Training and Education - Contract No.: P045-11- 803	20.215	126,770	0	0	0	0	0	0	0	0	126,770
Pass Through NV-DEPT OF TRANSPORTATION - Highway Training and Education - Contract No.: P045-11- 803E	20.215	15,570	0	0	0	0	0	0	0	0	15,570
Pass Through NV-DEPT OF TRANSPORTATION - Highway Training and Education - Contract No.: P182-10- 803	20.215	167,163	0	0	0	0	0	0	0	0	167,163
Total for FEDERAL HIGHWAY ADMINISTRATION		309,503	4,558	0	0	0	0	0	0	0	314,061
Total for Department of Transportation		309,503	4,558	0	0	0	0	0	0	0	314,061
National Aeronautics and Space Admin.	نه										
NATIONAL AERONAUTICS AND SPACE ADMINISTRATION Direct -Aerospace Education Services Program 43.001	2ATION 43.001	0	0	0	0	0	0	0	0	340,186	340,186
Pass Through NATIONAL SPACE GRANT FOUNDATION -Aerospace Education Services Program - Contract No.: 2009-AESP08	43.001	19,167	0	0	0	0	0	0	0	0	19,167
Total for NATIONAL AERONAUTICS AND SPACE ADMINISTRATION		19,167	0	0	0	0	0	0	0	340,186	359,352

CFDA I	CFDA Number	UNR	UNLV	DRI	NSC	CSN	GBC	TMCC	WNC	SYSTEM	Total
Other Federal Assistance		,	,	¢	•	•	•	(9	
Total for National Aeronautics and Space Admin.	in.	19,167	0	0	0	0	0	0	0	340,186	359,352
National Endowment for the Humanities	ies										
NATIONAL ENDOWMENT FOR THE HUMANITIES											
Pass Through NEVADA HUMANITIES -Promotion of the Humanities_Federal/State Partnership - Contract No.: 2011-28	45.129	978	0	0	0	0	0	0	0	0	978
Pass Through NEVADA HUMANITIES -Promotion of the Humanities_Federal/State Partnership - Contract No.: 2009- 62	45.129	1,000	0	0	0	0	0	0	0	0	1,000
Pass Through NEVADA HUMANITIES -Promotion of the Humanities_Federal/State Partnership - Contract No.: 2011-38	45.129	098	0	0	0	0	0	0	0	0	098
Pass Through NEVADA HUMANITIES -Promotion of the Humanities_Federal/State Partnership - Contract No.: 2011-	45.129	965	0	0	0	0	0	0	0	0	5 96
Pass Through NEVADA HUMANITIES -Promotion of the Humanities_Federal/State Partnership - Contract No.: OSP-12000AT	45.129	359,014	0	0	0	0	0	0	0	0	359,014
Pass Through NEVADA HUMANITIES -Promotion of the Humanities_Federal/State Partnership - Contract No.: 2011-09	45.129	0	0	0	0	0	0	0	0	4,000	4,000
Pass Through Nevada Humanities -Promotion of the Humanities_Federal/State Partnership - Contract No.: 2010- 83	45.129	0	1,000	0	0	0	0	0	0	0	1,000
Pass Through NEVADA HUMANITIES -Promotion of the Humanities_Federal/State Partnership - Contract No.: 2010-67	45.129	46	0	0	0	0	0	0	0	0	46
Pass Through NEVADA HUMANITIES -Promotion of the Humanities_Federal/State Partnership - Contract No.: 2010-17	45.129	30	0	0	0	0	0	0	0	0	30

(AUDIT COMMITTEE 12/01/11) Ref. A-4, Page 93 of 247

CFDA Number	ımber	UNR	UNLV	DRI	NSC	CSN	GBC	TMCC	WNC	SYSTEM	Total
Other Federal Assistance Pass Through NEVADA HUMANITIES -Promotion of the Humanities_Federal/State Partnership - Contract No.: 2011- 33	45.129	641	0	0	0	0	0	0	0	0	641
Pass Through NV Arts Council -Promotion of the Humanities_Federal/State Partnership - Contract No.: NTI- Fy 10-02	45.129	0	0	0	0	0	0	6,844	0	0	6,844
Pass Through NV Arts Council -Promotion of the Humanities_Federal/State Partnership - Contract No.: NTI- Fy 10-01	45.129	0	0	0	0	0	0	1,350	0	0	1,350
Total for NATIONAL ENDOWMENT FOR THE HUMANITIES		363,534	1,000	0	0	0	0	8,194	0	4,000	376,728
Total for National Endowment for the Humanities		363,534	1,000	0	0	0	0	8,194	0	4,000	376,728
Institute of Museum and Library Services	Ø										
INSTITUTE OF MUSEUM AND LIBRARY SERVICES Pass Through NV State Library & Archives -Grants to States - Contract No.: 2010-24	45.310	0	95,000	0	0	0	0	0	0	0	95,000
P Pass Through NV-DEPT OF CULTURAL AFFAIRS -Grants 4 to States - Contract No.: 2010-16	45.310	8,675	0	0	0	0	0	0	0	0	8,675
Total for INSTITUTE OF MUSEUM AND LIBRARY SERVICES		8,675	95,000	0	0	0	0	0	0	0	103,675
Total for Institute of Museum and Library Services	es	8,675	95,000	0	0	0	0	0	0	0	103,675
National Endowment for the Arts											
NATIONAL ENDOWMENT FOR THE ARTS Direct -Promotion of the Arts_Grants to Organizations and Individuals	45.024	0	10,117	0	0	0	0	0	0	0	10,117

(AUDIT COMMITTEE 12/01/11) Ref. A-4, Page 94 of 247

CFDA	CFDA Number	UNR	UNLV	DRI	NSC	CSN	GBC	TMCC	WNC	SYSTEM	Total
Other Federal Assistance Pass Through NV-DEPT OF CULTURAL AFFAIRS- Promotion of the Arts_Grants to Organizations and Individuals - Contract No.: CPD11:1:24	45.024	650	0	0	0	0	0	0	0	0	029
Pass Through NV-DEPT OF CULTURAL AFFAIRS - ARRA-Promotion of the Arts_Grants to Organizations and Individuals - Contract No.: SNAP 090043	45.024	165	0	0	0	0	0	0	0	0	165
Pass Through NV-DEPT OF CULTURAL AFFAIRS - Promotion of the Arts Grants to Organizations and Individuals - Contract No.: BET11:4:04	45.024	789	0	0	0	0	0	0	0	0	789
Pass Through NV-DEPT OF CULTURAL AFFAIRS - Promotion of the Arts Grants to Organizations and Individuals - Contract No.: PRJ11:0:19	45.024	1,811	0	0	0	0	0	0	0	0	1,811
Pass Through NV-DEPT OF CULTURAL AFFAIRS - Promotion of the Arts_Grants to Organizations and Individuals - Contract No.: PRJI1:0:20	45.024	3,102	0	0	0	0	0	0	0	0	3,102
Pass Through NV-DEPT OF CULTURAL AFFAIRS - Promotion of the Arts_Grants to Organizations and Individuals - Contract No.: PRJ11:0:21	45.024	3,293	0	0	0	0	0	0	0	0	3,293
Pass Through NV-DEPT OF CULTURAL AFFAIRS - Promotion of the Arts_Grants to Organizations and Individuals - Contract No.: PRJ11:0:23	45.024	3,306	0	0	0	0	0	0	0	0	3,306
Pass Through NV-DEPT OF CULTURAL AFFAIRS - Promotion of the Arts_Grants to Organizations and Individuals - Contract No.: PRJI1:0:22	45.024	3,306	0	0	0	0	0	0	0	0	3,306
Pass Through Nevada Arts Council -Promotion of the Arts_Partnership Agreements - Contract No.: 335-030-c151	45.025	0	0	0	0	0	2,258	0	0	0	2,258
Pass Through Nevada Arts Council -Promotion of the Arts_Partnership Agreements - Contract No.: 335-030-c153	45.025	0	0	0	0	0	884	0	0	0	884

(AUDIT COMMITTEE 12/01/11) Ref. A-4, Page 95 of 247

SYSTEM Total	0 254		0 3,008				60	60 60			£
WINC	0	0		0	0 0	0 0 0	0 0 0	0 0 0 0			
LMCC	0	0		0	0 0	0 0 0					
GBC	254	3,008	0		0	0 0	0 0 6,404	0 0 6,404	0 0 0 0 0 0 0 0 0 0 0 0 0 0 0 0 0 0 0 0	0 0 0 6,404	0 6,404
CSN	0	0	0		0	0 0					
NSC	0	0	0		0						
DKI	0	0	0		0						
ONLV	0	0	0		3,026	3,026					
r	0	0	0		0	1,75	1,75				
CFDA Number	45.025	45.025	45.025		45.025		TI	STS	STS	STS	STS STS
	Other Federal Assistance Pass Through Nevada Arts Council -Promotion of the Arts_Partnership Agreements - Contract No.: 335-030-c155	Pass Through Nevada Arts Council -Promotion of the Arts_Partnership Agreements - Contract No.: 335-030-c154	Pass Through NV Arts Council -Promotion of the Arts_Partnership Agreements - Contract No.: PRJ10:0:13		Pass Through NV Arts Council -Promotion of the Arts_Partnership Agreements - Contract No.: PRJI1:0:18	Pass Through NV Arts Council -Promotion of the Arts_Partnership Agreements - Contract No.: PRJ11:0:18 Pass Through WESTERN STATES ART FOUNDATION ARRA-Promotion of the Arts_Partnership Agreements - Contract No.: TW20100105	Pass Through NV Arts Council -Promotion of the Arts_Partnership Agreements - Contract No.: PRJ11:0:18 Pass Through WESTERN STATES ART FOUNDATION - ARRA-Promotion of the Arts_Partnership Agreements - Contract No.: TW20100105 Total for NATIONAL ENDOWMENT FOR THE ARTS	Pass Through NV Arts Council -Promotion of the Arts_Partnership Agreements - Contract No.: PRJ11:0:18 Pass Through WESTERN STATES ART FOUNDATION ARRA-Promotion of the Arts_Partnership Agreements - Contract No.: TW20100105 Total for NATIONAL ENDOWMENT FOR THE AI Total for National Endowment for the Arts	Pass Through NV Arts Council -Promotion of the Arts_Partnership Agreements - Contract No.: PRJ11:0: Pass Through WESTERN STATES ART FOUNDATIC ARRA-Promotion of the Arts_Partnership Agreements Contract No.: TW20100105 Total for NATIONAL ENDOWMENT FOR THE Total for National Endowment for the Arranational Science Foundation	Pass Through NV Arts Council -Promotion of the Arts_Partnership Agreements - Contract No.: PRJ11:0: Pass Through WESTERN STATES ART FOUNDATIC ARRA-Promotion of the Arts_Partnership Agreements Contract No.: TW20100105 Total for NATIONAL ENDOWMENT FOR THE Total for National Endowment for the Arrangional Science Foundation National Science Foundation Direct -Engineering Grants	Pass Through NV Arts Council -Promotion of the Arts_Partnership Agreements - Contract No.: PRJ11:0: Pass Through WESTERN STATES ART FOUNDATIC ARRA-Promotion of the Arts_Partnership Agreements Contract No.: TW20100105 Total for NATIONAL ENDOWMENT FOR THE Total for National Endowment for the Arr National Science Foundation NATIONAL SCIENCE FOUNDATION Direct -Engineering Grants Pass Through PURDUE UNIVERSITY -Engineering Grants - Contract No.: NEES-4101-31878

(AUDIT COMMITTEE 12/01/11) Ref. A-4, Page 96 of 247

CFDA	CFDA Number	UNR	UNLV	DRI	NSC	CSN	GBC	TMCC	WNC	SYSTEM	Total
Other Federal Assistance Direct -Mathematical and Physical Sciences	47.049	0	0	0	0	0	0	103,271	0	0	103,271
Direct -Education and Human Resources	47.076	125,772	9,083	0	0	95,951	0	0	0	0	230,807
Pass Through Tenn Tech Univ-Education and Human Resources - Contract No.: PO P0004982	47.076	0	6,000	0	0	0	0	0	0	0	6,000
Total for NATIONAL SCIENCE FOUNDATION		1,201,134	20,083	0	0	95,951	0	103,271	0	0	1,420,439
Total for National Science Foundation		1,201,134	20,083	0	0	95,951	0	103,271	0	0	1,420,439
Small Business Administration											
SMALL BUSINESS ADMINISTRATION Direct -8(a) Business Development	59.006	81,457	0	0	0	0	0	0	0	0	81,457
4 Direct -Small Business Development Center	59.037	1,011,650	0	0	0	0	0	0	0	0	1,011,650
D Pass Through WESTERN NEVADA DEVELOPMENT D DISTRIST -Small Business Development Center - Contract No.: OSP-11605HV	59.037	71,145	0	0	0	0	0	0	0	0	71,145
Total for SMALL BUSINESS ADMINISTRATION		1,164,252	0	0	0	0	0	0	0	0	1,164,252
Total for Small Business Administration		1,164,252	0	0	0	0	0	0	0	0	1,164,252
Veteran's Administration VETERANS HEALTH ADMINISTRATION											

(AUDIT COMMITTEE 12/01/11) Ref. A-4, Page 97 of 247

CFDA	CFDA Number	UNR	UNLV	DRI	NSC	CSN	GBC	TMCC	WNC	SYSTEM	Total
Other Federal Assistance Direct -Veterans Medical Care Benefits	64.009	11,618	0	0	0	0	0	0	0	0	11,618
Direct -Veterans State Hospital Care	64.016	93,907	0	0	0	0	0	0	0	0	93,907
Total for VETERANS HEALTH ADMINISTRATION		105,525	0	0	0	0	0	0	0	0	105,525
Total for Veteran's Administration		105,525	0	0	0	0	0	0	0	0	105,525
Environmental Protection Agency OFFICE OF AIR AND RADIATION Pass Through NV-DEPT OF HEALTH AND HUMAN SERVICES -State Indoor Radon Grants - Contract No.: HD	66.032	200,222	0	0	0	0	0	0	0	0	200,222
Total for OFFICE OF AIR AND RADIATION		200,222	0	0	0	0	0	0	0	0	200,222
OFFICE OF WATER Pass Through NV-DEPT OF CONSERVATION AND NATURAL RESOURCES - Water Pollution Control State and Interstate Program Support - Contract No.: DEP 08-032	66.419	150,910	0	0	0	0	0	0	0	0	150,910
Pass Through NV-DEPT OF CONSERVATION AND NATURAL RESOURCES -Water Pollution Control State and Interstate Program Support - Contract No.: DEP-S 11-2042	66.419	40,000	0	0	0	0	0	0	0	0	40,000
Pass Through NV-DEPT OF CONSERVATION AND NATURAL RESOURCES -Surveys, Studies, Investigations, Demonstrations, and Training Grants and Cooperative Agreements - Section 104(b)(3) of the Clean Water Act -	66.436	7,546	0	0	0	0	0	0	0	0	7,546
Pass Through NV-DEPT OF CONSERVATION AND NATURAL RESOURCES -Surveys, Studies, Investigations, Demonstrations, and Training Grants and Cooperative Agreements - Section 104(b)(3) of the Clean Water Act -	66,436	25,333	0	0	0	0	0	0	0	0	25,333

(AUDIT COMMITTEE 12/01/11) Ref. A-4, Page 98 of 247

CFDA	CFDA Number	UNR	UNLV	DRI	NSC	CSN	GBC	TMCC	WNC	SYSTEM	Total
Other Federal Assistance Pass Through TAHOE REGIONAL PLAN AGENCY - ARRA-Capitalization Grants for Clean Water State Revolving Funds - Contract No.: OSP-15174JG	66.458	23,898	0	0	0	0	0	0	0	0	23,898
Pass Through NEVADA TAHOE CONSERVATION DISTRICT -Nonpoint Source Implementation Grants - Contract No.: DEP-S 10-27	66.460	11,700	0	0	0	0	0	0	0	0	11,700
Pass Through NV-DEPT OF CONSERVATION AND NATURAL RESOURCES -Nonpoint Source Implementation Grants - Contract No.: 09-028	66.460	49,634	0	0	0	0	0	0	0	0	49,634
Pass Through NV-DEPT OF CONSERVATION AND NATURAL RESOURCES -State Grants to Reimburse Operators of Small Water Systems for Training and Certification Costs - Contract No. DEP-S 11-030	66.471	20,437	0	0	0	0	0	0	0	0	20,437
Pass Through NV-DEPT OF CONSERVATION AND NATURAL RESOURCES -State Grants to Reimburse Operators of Small Water Systems for Training and Certification Costs - Contract No.: DEP S10-044	66.471	61,111	0	0	0	0	0	0	0	0	61,111
Total for OFFICE OF WATER		390,569	0	0	0	0	0	0	0	0	390,569
OFFICE OF ADMINISTRATION Pass Through SCIENTIFIC CONSULTING GROUP - Greater Opportunities: Research Program - Contract No.: 08251-29-1	66.515	47,755	0	0	0	0	0	0	0	0	47,755
Total for OFFICE OF ADMINISTRATION		47,755	0	0	0	0	0	0	0	0	47,755
OFFICE OF SOLID WASTE AND EMERGENCY RESPONSE Direct -Solid Waste Management Assistance Grants 66.8	ONSE 66.808	11,662	0	0	0	0	0	0	0	0	11,662
Pass Through NV-DEPT OF CONSERVATION AND NATURAL RESOURCES -Environmental Policy and State Innovation Grants - Contract No.: DEP10-005	66.940	165,208	0	0	0	0	0	0	0	0	165,208

(AUDIT COMMITTEE 12/01/11) Ref. A-4, Page 99 of 247

CFDA Number	Number	UNR	NNTA	DRI	NSC	CSN	GBC	TMCC	WNC	SYSTEM	Total
Other Federal Assistance Pass Through NV-DEPT OF CONSERVATION AND NATURAL RESOURCES -Environmental Policy and State Innovation Grants - Contract No.: DEP07-016	66.940	7,234	0	0	0	0	0	0	0	0	7,234
Total for OFFICE OF SOLID WASTE AND EMERGENCY RESPONSE		184,104	0	0	0	0	0	0	0	0	184,104
OFFICE OF PREVENTION, PESTICIDES & TOXIC SUBSTANCE Direct -Pollution Prevention Grants Program 66.708	BSTANCE 66.708	299,449	0	0	0	0	0	0	0	0	299,449
Total for OFFICE OF PREVENTION, PESTICIDES &		299,449	0	0	0	0	0	0	0	0	299,449
Total for Environmental Protection Agency		1,122,098	0	0	0	0	0	0	0	0	1,122,098
Nuclear Regulatory Commission											
Nuclear Regulatory Commission Direct -U.S. Nuclear Reg Commission Scholarship & Fellowship Program D	77.008	38,980	0	0	0	0	0	0	0	0	38,980
Total for Nuclear Regulatory Commission		38,980	0	0	0	0	0	0	0	0	38,980
Total for Nuclear Regulatory Commission		38,980	0	0	0	0	0	0	0	0	38,980
Department of Energy Department of Energy Direct -Used Energy-Related Laboratory Equipment Grants	81.022	833,525	0	0	0	0	0	0	0	0	833,525
Pass Through Nevada State Energy Office -State Energy Program - Contract No.: DE-EE0004471	81.041	0	0	0	0	0	0	860'6	0	0	860'6

(AUDIT COMMITTEE 12/01/11) Ref. A-4, Page 100 of 247

CFDA	CFDA Number	UNR	UNLV	DRI	NSC	CSN	GBC	TMCC	WNC	SYSTEM	Total
Other Federal Assistance Pass Through NV-GOVERNORS OFFICE -State Energy Program - Contract No.: DE-EE0004471	81.041	20,487	0	0	0	0	0	0	0	0	20,487
Direct -Office of Science Financial Assistance Program	81.049	0	210,808	0	0	0	0	0	0	0	210,808
Pass Through INL-BATTELLE ENERGY ALLIANCE - Office of Science Financial Assistance Program - Contract No.: 00100846	81.049	32,392	0	0	0	0	0	0	0	0	32,392
Direct -Renewable Energy Research and Development	81.087	122,526	35,941	0	0	0	0	143,876	0	0	302,343
Pass Through Salt Lake Community College -Renewable Energy Research and Development - Contract No.: n/a	81.087	0	0	0	0	0	0	11,590	0	0	11,590
Direct -Energy Efficiency and Renewable Energy Information Dissemination, Outreach, Training and Technical Analysis/Assistance	81.117	0	0	0	0	197,064	0	0	0	0	197,064
Direct -Energy Efficiency and Renewable Energy Tech Deployment, Demo & Comm	81.129	0	0	0	55,209	0	0	0	0	0	55,209
Pass Through NV-GOVERNORS OFFICE -ARRA-Energy Efficiency and Renewable Energy Tech Deployment, Demo	81.129	302,278	0	0	0	0	0	0	0	0	302,278
Pass Through NV-GOVERNORS OFFICE -ARRA-Energy Efficiency and Renewable Energy Tech Deployment, Demo & Comm - Contract No.: 11370 AMEND#2	81.129	119,756	0	0	0	0	0	0	0	0	119,756
Total for DEPARTMENT OF ENERGY		1,430,963	246,750	0	55,209	197,064	0	164,564	0	0	2,094,550
Total for Department of Energy		1,430,963	246,750	0	55,209	197,064	0	164,564	0	0	2,094,550

(AUDIT COMMITTEE 12/01/11) Ref. A-4, Page 101 of 247

CFDA	CFDA Number	UNR	UNLV	DRI	NSC	CSN	GBC	TMCC	WNC	SYSTEM	Total
Other Federal Assistance											
Department of Education											
OFFICE OF SPECIAL EDUCATION & REHABILITATIVE SVCE Pass Through NV-DEPT OF EDUCATION -Rehabilitation 84.128 Services_Service Projects - Contract No.: OSP-11306PK	TIVE SVCE 84.128	48,975	0	0	0	0	0	0	0	0	48,975
Pass Through NV-DEPT OF EDUCATION -Rehabilitation Services_Service Projects - Contract No.: 10-667-77000	84.128	585	0	0	0	0	0	0	0	0	585
Pass Through NV-DEPT OF HEALTH AND HUMAN SERVICES -Assistive Technology - Contract No.: 19-001-85-9B9-11	84.224	44,342	0	0	0	0	0	0	0	0	44,342
Pass Through NV-DEPT OF EDUCATION -Special Education - State Personnel Development - Contract No.: OSP-11306PC	84.323	315,506	0	0	0	0	0	0	0	0	315,506
Direct -Special Education_Personnel Preparation to Improve Services and Results for Children with Disabilities	84.325	72,840	200,333	0	0	0	0	0	0	0	273,172
Direct -Special Education_Technical Assistance and Dissemination to Improve Services and Results for Children with Disabilities	84.326	98,424	0	0	0	0	0	0	0	0	98,424
Pass Through NV-DEPT OF HEALTH AND HUMAN SERVICES -Special Education_Studies and Evaluations - Contract No.: 1008SF3266	84.329	556	0	0	0	0	0	0	0	0	556
Pass Through National Writing Project -National Writing Project - Contract No.: 92-NV02	84.928	0	32,357	0	0	0	0	0	0	0	32,357
Pass Through National Writing Project -National Writing Project - Contract No.: 92-NV02AMD29	84.928	0	1,746	0	0	0	0	0	0	0	1,746

(AUDIT COMMITTEE 12/01/11) Ref. A-4, Page 102 of 247

	CFDA Number		UNR	UNLV	DRI	NSC	CSN	GBC	TMCC	WNC	SYSTEM	Total
Other Federal Assistance Pass Through UC Berkley-National Writing Project-Contract No.: 333-030-f031		84.928	0	0	0	0	0	28,849	0	0	0	28,849
Pass Through UC Berkley -National Writing Project - Contract No.: 333-030-f041		84.928	0	0	0	0	0	715	0	0	0	715
Pass Through UNIV OF CALIFORNIA-BERKELEY - National Writing Project - Contract No.: 92-NV01		84.928 5.	54,870	0	0	0	0	0	0	0	0	54,870
Total for OFFICE OF SPECIAL EDUCATION & REHABILITATIVE SVCE	% N(63	636,098	234,435	0	0	0	29,564	0	0	0	900,009
OFFICE OF POSTSECONDARY EDUCATION Direct -TRIO Staff Training Program		84.103	0	1,037,704	0	0	0	0	0	0	0	1,037,704
Direct -Fund for the Improvement of Postsecondary Education		84.116	0	0	0	351,029	0	0	178,550	0	0	529,579
Direct -Demonstration Projects to Ensure Students with Disabilities Receive a Higher Education		84.333	0	0	0	0	0	0	0	5,835	0	5,835
Direct -Gaining Early Awareness and Readiness for Undergraduate Programs	or 84.334	334	0	4,677,601	0	0	0	0	0	0	0	4,677,601
Pass Through Department of Education -Gaining Early Awareness and Readiness for Undergraduate Programs - Contract No.: 335-040-C001		84.334	0	0	0	0	0	5,250	0	0	0	5,250
Pass Through Department of Education -Gaining Early Awareness and Readiness for Undergraduate Programs - Contract No.: 335-040-C101		84.334	0	0	0	0	0	6,750	0	0	0	6,750

ୟିଟି ଅଟିଟି | କିଟି | ଦିରି ଗିରି ଗିରି ଅଟିଟି ଅଟିଟି । (AUDIT COMMITTEE 12/01/11) Ref. A-4, Page 103 of 247

CF	CFDA Number	UNR	UNLV	DRI	NSC	CSN	GBC	TMCC	WNC	SYSTEM	Total
Other Federal Assistance Pass Through Nevada Department of Education -Gaining Early Awareness and Readiness for Undergraduate Programs - Contract No.: 10-610-41000	84.334	0	2,682	0	0	0	0	0	0	0	2,682
Pass Through NV-DEPT OF EDUCATION -Gaining Early Awareness and Readiness for Undergraduate Programs - Contract No.: DOED # 11-610-40001	rly 84.334	0	0	0	0	0	0	0	0	302,567	302,567
Pass Through NV-DEPT OF EDUCATION -Gaining Early Awareness and Readiness for Undergraduate Programs - Contract No.: NONE	rly 84.334	0	0	0	0	0	0	0	0	4,875	4,875
Pass Through NV-DEPT OF EDUCATION -Gaining Early Awareness and Readiness for Undergraduate Programs - Contract No.: DOED# 11-610-40002	rly 84.334	0	0	0	0	0	0	0	0	28,101	28,101
Pass Through Nv-Dept of Education -Gaining Early Awareness and Readiness for Undergraduate Programs - Contract No.: 11-610-41000	84.334	0	24,065	0	0	0	0	0	0	0	24,065
Pass Through NV-DEPT OF EDUCATION -Gaining Early Awareness and Readiness for Undergraduate Programs - Contract No.: 11-610-40000	rly 84.334	102,151	0	0	0	0	0	0	0	0	102,151
Pass Through NV-DEPT OF EDUCATION -Gaining Early Awareness and Readiness for Undergraduate Programs - Contract No.: 10-610-4000	rly 84.334	34,041	0	0	0	0	0	0	0	0	34,041
Pass Through NV-DEPT OF EDUCATION -Gaining Early Awareness and Readiness for Undergraduate Programs - Contract No.: 09-267818	rly 84.334	0	0	0	0	0	0	0	0	-625	-625
Direct -College Access Challenge Grant Program	84.378	0	0	0	0	0	0	0	0	908,288	908,288
Total for OFFICE OF POSTSECONDARY EDUCATION	ATION	136,191	5,742,053	0	351,029	0	12,000	178,550	5,835	1,243,205	7,668,863

(AUDIT COMMITTEE 12/01/11) Ref. A-4, Page 104 of 247

OFFICE OF STUDENT FINANCIAL ASSISTANCE PROGRAMS

CFDA	CFDA Number	UNR	UNLV	DRI	NSC	CSN	GBC	TMCC	WNC	SYSTEM	Total
Other Federal Assistance Pass Through NV Dept of Ed -Leveraging Educational Assistance Partnership - Contract No.: 11-615-41000	84.069	0	70,160	0	0	0	0	0	0	0	70,160
Pass Through Nv. Dept of Ed -Leveraging Educational Assistance Partnership - Contract No.: 11-616-41000	84.069	0	38,586	0	0	0	0	0	0	0	38,586
Pass Through NV-DEPT OF EDUCATION -Leveraging Educational Assistance Partnership - Contract No.: 11-616-40000	84.069	15,418	0	0	0	0	0	0	0	0	15,418
Pass Through NV-DEPT OF EDUCATION -Leveraging Educational Assistance Partnership - Contract No.: 333-040-	84.069	0	0	0	0	0	10,235	0	0	0	10,235
Pass Through NV-DEPT OF EDUCATION -Leveraging Educational Assistance Partnership - Contract No.: 11-615-	84.069	27,926	0	0	0	0	0	0	0	0	27,926
Pass Through NV-DEPT OF EDUCATION -Leveraging Educational Assistance Partnership - Contract No.: TBD	84.069	0	0	0	0	123,500	0	0	0	0	123,500
Total for OFFICE OF STUDENT FINANCIAL ASSISTANCE PROGRAMS		43,344	108,746	0	0	123,500	10,235	0	0	0	285,825
OFFICE OF ELEMENTARY AND SECONDARY EDUCATION Direct -Safe and Drug-Free Schools and Communities_National Programs	CATION 84.184	0	0	0	0	42,371	0	0	0	0	42,371
Pass Through NV-DEPT OF HEALTH AND HUMAN SERVICES -Safe and Drug-Free Schools and Communities_State Grants - Contract No.: 11186SD	84.186	95,754	0	0	0	0	0	0	0	0	95,754
Pass Through NV-DEPT OF EDUCATION -Reading Excellence - Contract No.: NONE	84.338	0	0	0	0	0	0	0	0	44,012	44,012

(AUDIT COMMITTEE 12/01/11) Ref. A-4, Page 105 of 247

CFDA	CFDA Number	UNR	UNLV	DRI	NSC	CSN	GBC	TMCC	WNC	SYSTEM	Total
Other Federal Assistance Pass Through Ohio State University Research Foundation - Transition to Teaching - Contract No.: 60012518	84.350	0	137,388	0	0	0	0	0	0	0	137,388
Pass Through Lincoln County, NV -Mathematics and Science Partnerships - Contract No.: 08-2713-106	84.366	0	10,289	0	0	0	0	0	0	0	10,289
Pass Through NV-DEPT OF EDUCATION -Mathematics and Science Partnerships - Contract No.: 11-706-40000	84.366	64,099	0	0	0	0	0	0	0	0	64,099
Pass Through NV-DEPT OF EDUCATION -Mathematics and Science Partnerships - Contract No.: 10-706-40000	84.366	169,210	0	0	0	0	0	0	0	0	169,210
Pass Through NV-DEPT OF EDUCATION -Mathematics and Science Partnerships - Contract No.: 11-706-40002	84.366	102,153	0	0	0	0	0	0	0	0	102,153
Pass Through NV-DEPT OF EDUCATION -Mathematics and Science Partnerships - Contract No.: 11-706-40001	84.366	10,954	0	0	0	0	0	0	0	0	10,954
Pass Through NV-DEPT OF EDUCATION -Mathematics and Science Partnerships - Contract No.: 10-706-40001	84.366	1,894	0	0	0	0	0	0	0	0	1,894
Pass Through NV-DEPT OF EDUCATION -Mathematics and Science Partnerships - Contract No.: 09-2713-58	84.366	851	0	0	0	0	0	0	0	0	851
Pass Through NV-DEPT OF EDUCATION -Mathematics and Science Partnerships - Contract No.: 09-2713-128	84.366	20,746	0	0	0	0	0	0	0	0	20,746
Pass Through NV-DEPT OF EDUCATION -Mathematics and Science Partnerships - Contract No.: 10-706-40002	84.366	68,465	0	0	0	0	0	0	0	0	68,465

(AUDIT COMMITTEE 12/01/11) Ref. A-4, Page 106 of 247

	CFDA Number	mber	UNR	UNLV	DRI	NSC	CSN	GBC	TMCC	WNC	SYSTEM	Total
Other Federal Assistance Direct -Improving Teacher Quality State Grants		84.367	0	0	0	0	0	0	0	0	267,138	267,138
Total for OFFICE OF ELEMENTARY AND SECONDARY EDUCATION			534,128	147,677	0	0	42,371	0	0	0	311,150	1,035,326
OFFICE OF EDUCATIONAL RESEARCH AND IMPROVEMENT Pass Through WASHOE COUNTY SCHOOL DISTRICT 84.215 NV -Fund for the Improvement of Education - Contract No.: R118833	AND IMPROVI STRICT- 8 ntract No.:	EMENT 84.215	8,500	0	0	0	0	0	0	0	0	8,500
Pass Through NV-DEPT OF EDUCATION -Twenty-First Century Community Learning Centers - Contract No.: OSP- 11306PE		84.287	51,750	0	0	0	0	0	0	0	0	51,750
Pass Through NV-DEPT OF EDUCATION -Twenty-First Century Community Learning Centers - Contract No.: 10-170-40000		84.287	21	0	0	0	0	0	0	0	0	21
Pass Through WASHOE COUNTY SCHOOL DISTRICT- NOTwenty-First Century Community Learning Centers - Contract No.: OSP-15174JY		84.287	320	0	0	0	0	0	0	0	0	320
D Pass Through WASHOE COUNTY SCHOOL DISTRICT- NV -Twenty-First Century Community Learning Centers - Contract No.: OSP-15174KL		84.287	В	0	0	0	0	0	0	0	0	e
Pass Through WASHOE COUNTY SCHOOL DISTRICT- No. Twenty-First Century Community Learning Centers - Contract No.: OSP-15174KK		84.287	708	0	0	0	0	0	0	0	0	708
Pass Through WASHOE COUNTY SCHOOL DISTRICT-NV -Iwenty-First Century Community Learning Centers - Contract No.: OSP-15174KJ		84.287	325	0	0	0	0	0	0	0	0	325
Pass Through WASHOE COUNTY SCHOOL DISTRICT-NV -Twenty-First Century Community Learning Centers - Contract No.: OSP-15174KC		84.287	320	0	0	0	0	0	0	0	0	320

(AUDIT COMMITTEE 12/01/11) Ref. A-4, Page 107 of 247

CFDA	CFDA Number	UNR	UNLV	DRI	NSC	CSN	GBC	TMCC	WNC	SYSTEM	Total
Other Federal Assistance Pass Through WASHOE COUNTY SCHOOL DISTRICT- NV-Twenty-First Century Community Learning Centers - Contract No.: OSP-15174KQ	84.287	171	0	0	0	0	0	0	0	0	171
Pass Through WASHOE COUNTY SCHOOL DISTRICT-NV-Twenty-First Century Community Learning Centers - Contract No.: OSP-15174KD	84.287	298	0	0	0	0	0	0	0	0	298
Pass Through WASHOE COUNTY SCHOOL DISTRICT. NV -Twenty-First Century Community Learning Centers - Contract No.: 0906004/TO# 3	84.287	5,740	0	0	0	0	0	0	0	0	5,740
Pass Through WASHOE COUNTY SCHOOL DISTRICT-INV-Twenty-First Century Community Learning Centers Contract No.: OSP-15174KE	84.287	127	0	0	0	0	0	0	0	0	127
Pass Through WASHOE COUNTY SCHOOL DISTRICT. NV -Twenty-First Century Community Learning Centers - Contract No.: OSP-15174JU	84.287	480	0	0	0	0	0	0	0	0	480
Pass Through WASHOE COUNTY SCHOOL DISTRICT-NV-Twenty-First Century Community Learning Centers - Contract No.: OSP-15174JV	84.287	359	0	0	0	0	0	0	0	0	359
Pass Through WASHOE COUNTY SCHOOL DISTRICT-NV -Twenty-First Century Community Learning Centers - Contract No.: OSP-15174JW	84.287	320	0	0	0	0	0	0	0	0	320
Pass Through WASHOE COUNTY SCHOOL DISTRICT-NV -Twenty-First Century Community Learning Centers - Contract No.: OSP-15174JX	84.287	320	0	0	0	0	0	0	0	0	320
Pass Through WASHOE COUNTY SCHOOL DISTRICT-NV -Twenty-First Century Community Learning Centers - Contract No.: OSP-15174JZ	84.287	271	0	0	0	0	0	0	0	0	271
Pass Through WASHOE COUNTY SCHOOL DISTRICT-NV -Twenty-First Century Community Learning Centers - Contract No.: OSP-15174KF	84.287	721	0	0	0	0	0	0	0	0	721

(AUDIT COMMITTEE 12/01/11) Ref. A-4, Page 108 of 247

CFDA	CFDA Number	UNR	UNLV	DRI	NSC	CSN	GBC	TMCC	WNC	SYSTEM	Total
Other Federal Assistance Pass Through WASHOE COUNTY SCHOOL DISTRICT- NV -Twenty-First Century Community Learning Centers - Contract No.: OSP-15174KM	84.287	264	0	0	0	0	0	0	0	0	264
Pass Through WASHOE COUNTY SCHOOL DISTRICT-NV -Twenty-First Century Community Learning Centers - Contract No.: OSP-15174KP	84.287	165	0	0	0	0	0	0	0	0	165
Pass Through WASHOE COUNTY SCHOOL DISTRICT-NV -Twenty-First Century Community Learning Centers - Contract No.: OSP-15174KG	84.287	332	0	0	0	0	0	0	0	0	332
Pass Through WASHOE COUNTY SCHOOL DISTRICT-NV -Twenty-First Century Community Learning Centers - Contract No.: OSP-15174KN	84.287	135	0	0	0	0	0	0	0	0	135
Total for OFFICE OF EDUCATIONAL RESEARCH AND IMPROVEMENT	ND	71,650	0	0	0	0	0	0	0	0	71,650
OFFICE OF VOCATIONAL AND ADULT EDUCATION Pass Through Nevada Dept of Education -Adult Education_State Grant Program - Contract No.: n/a	0N 84.002	0	0	0	0	0	0	1,152,217	0	0	1,152,217
Pass Through Nevada Dept of Education -Adult Education_State Grant Program - Contract No.: 335-030- c152	84.002	0	0	0	0	0	41,318	0	0	0	41,318
Pass Through Nevada Dept of Education -Adult Education_State Grant Program - Contract No.: 335-030- c150	84.002	0	0	0	0	0	323,959	0	0	0	323,959
Pass Through Nevada Dept of Education -Adult Education_State Grant Program - Contract No.: n/a.	84.002	0	0	0	0	0	0	0	469,243	0	469,243
Pass Through Nevada Dept of Education -Adult Education_State Grant Program - Contract No.: multiple	84.002	0	0	0	0	1,361,638	0	0	0	0	1,361,638

(AUDIT COMMITTEE 12/01/11) Ref. A-4, Page 109 of 247

CFDA	CFDA Number	UNR	UNLV	DRI	NSC	CSN	GBC	TMCC	WNC	SYSTEM	Total
Other Federal Assistance Direct -Vocational Education_Basic Grants to States	84.048	0	0	0	0	0	0	0	422,971	0	422,971
Pass Through Nevada Dept of Education -Vocational Education_Basic Grants to States - Contract No.: multiple	84.048	0	0	0	0	1,028,689	0	0	0	0	1,028,689
Pass Through Nevada Dept of Education -Vocational Education_Basic Grants to States - Contract No.: n/a	84.048	0	0	0	0	0	0	484,098	0	0	484,098
Pass Through NV Dept of Education -Vocational Education_Basic Grants to States - Contract No.: 335-030-0160	84.048	0	0	0	0	0	110,536	0	0	0	110,536
Pass Through NV Dept of Education -Vocational Education_Basic Grants to States - Contract No.: 335-030- c123	84.048	0	0	0	0	0	91,159	0	0	0	91,159
Pass Through NV Dept of Education -Vocational Grants to States - Contract No.: 335-030-0125	84.048	0	0	0	0	0	3,400	0	0	0	3,400
7 Pass Through Nevada Dept of Education -Tech-Prep Education - Contract No.: 10-654-42000	84.243	0	0	0	0	466,550	0	0	0	0	466,550
Pass Through Nevada Dept of Education -Tech-Prep Education - Contract No.: n/a	84.243	0	0	0	0	0	0	104,866	0	0	104,866
Pass Through NV Dept of Education -Tech-Prep Education - Contract No.: 335-030-c124	84.243	0	0	0	0	0	79,033	0	0	0	79,033
Total for OFFICE OF VOCATIONAL AND ADULT EDUCATION		0	0	0	0	2,856,877	649,405	1,741,181	892,214	0	6,139,677
Total for Department of Education		1,421,412	6,232,911	0	351,029	3,022,748	701,204	1,919,731	898,049	1,554,355	16,101,438

(AUDIT COMMITTEE 12/01/11) Ref. A-4, Page 110 of 247

CFDA	CFDA Number	UNR	UNLV	DRI	NSC	CSN	GBC	TMCC	WNC	SYSTEM	Total
Other Federal Assistance											
Health and Human Services											
CONTRACT - HEALTH AND HUMAN SERVICES Direct -Contract - Health and Human Services	93.000	218	26,359	0	0	0	0	0	0	0	26,577
Pass Through Southern NV Health District -Contract - Health and Human Services - Contract No.: N/A	93.000	0	35,030	0	0	0	0	0	0	0	35,030
Total for CONTRACT - HEALTH AND HUMAN SERVICES		218	61,389	0	0	0	0	0	0	0	61,607
ADMINISTRATION ON AGING											
Pass Through NV-DEPT OF HEALTH AND HUMAN SERVICES -Special Programs for the Aging_Title III, Part D_Disease Prevention and Health Promotion Services - Contract No.: 16-007-32-DX-11	93.043	40,129	0	0	0	0	0	0	0	0	40,129
Pass Through NV-DEPT OF HEALTH AND HUMAN SERVICES -Special Programs for the Aging_Title IV_and Title II_Discretionary Projects - Contract No.: OSP-11918KA	93.048	14,334	0	0	0	0	0	0	0	0	14,334
Pass Through NV-DEPT OF HEALTH AND HUMAN SERVICES -Special Programs for the Aging_Title IV_and Title II_Discretionary Projects - Contract No.: 16-007-92-KX-10	93.048	52,175	0	0	0	0	0	0	0	0	52,175
Pass Through NV-DEPT OF HEALTH AND HUMAN SERVICES -Special Programs for the Aging_Title IV_and Title II_Discretionary Projects - Contract No.: OSP-11918KE	93.048	50,183	0	0	0	0	0	0	0	0	50,183
Pass Through NV-DEPT OF HEALTH AND HUMAN SERVICES -National Family Caregiver Support - Contract No.: 18-015-45-EX-11	93.052	123,475	0	0	0	0	0	0	0	0	123,475
Pass Through NV-DEPT OF HEALTH AND HUMAN SERVICES -National Family Caregiver Support - Contract No.: 16-007-92-EX-11	93.052	30,233	0	0	0	0	0	0	0	0	30,233

(AUDIT COMMITTEE 12/01/11) Ref. A-4, Page 111 of 247

CFDA	CFDA Number	UNR	UNLV	DRI	NSC	CSN	GBC	TMCC	WNC	SYSTEM	Total
Other Federal Assistance Pass Through NV-DEPT OF HEALTH AND HUMAN SERVICES -National Family Caregiver Support - Contract No.: 16-007-92-EX-10	93.052	Ξ	0	0	0	0	0	0	0	0	Ξ
Total for ADMINISTRATION ON AGING		310,640	0	0	0	0	0	0	0	0	310,640
SUBSTANCE ABUSE AND MENTAL HEALTH SERVICES ADMIN Direct -Substance Abuse and Mental Health Services_Projects of Regional and National Significance	CES ADMIN 93.243	м. 620,742	0	0	0	0	0	0	0	0	620,742
Pass Through Clark County Court -Substance Abuse and Mental Health Services_Projects of Regional and National Significance - Contract No.: 601979-10	93.243	0	20,645	0	0	0	0	0	0	0	20,645
Pass Through EDUCATION DEVELOPMENT CENTER - Substance Abuse and Mental Health Services_Projects of Regional and National Significance - Contract No.: 11210 UNR 006	93.243	1,180,839	0	0	0	0	0	0	0	0	1,180,839
Pass Through EDUCATION DEVELOPMENT CENTER - Substance Abuse and Mental Health Services_Projects of Regional and National Significance - Contract No.: 01- 11262	93.243	44,466	0	0	0	0	0	0	0	0	44,466
Pass Through EDUCATION DEVELOPMENT CENTER - Substance Abuse and Mental Health Services_Projects of Regional and National Significance - Contract No.: 01-	93.243	661,913	0	0	0	0	0	0	0	0	661,913
Pass Through UNIV OF MISSOURI KANSAS -Substance A Abuse and Mental Health Services_Projects of Regional and National Significance - Contract No.: 30677/00030382	93.243	2,845	0	0	0	0	0	0	0	0	2,845
Pass Through VIRGINIA COMMONWEALTH UNIV - Substance Abuse and Mental Health Services_Projects of Regional and National Significance - Contract No.: PT102273-SC102592	93.243	16,203	0	0	0	0	0	0	0	0	16,203
Pass Through VIRGINIA COMMONWEALTH UNIV - Substance Abuse and Mental Health Services_Projects of Regional and National Significance - Contract No.: PT102273-SC102593	93.243	5,771	0	0	0	0	0	0	0	0	5,771

(AUDIT COMMITTEE 12/01/11) Ref. A-4, Page 112 of 247

CFDA	CFDA Number	UNR	UNLV	DRI	NSC	CSN	GBC	TMCC	WNC	SYSTEM	Total
Other Federal Assistance Pass Through VIRGINIA COMMONWEALTH UNIV - Substance Abuse and Mental Health Services_Projects of Regional and National Significance - Contract No.: PTIO773-SCI 107591	93.243	17,951	0	0	0	0	0	0	0	0	17,951
Pass Through FRONTIER COMMUNITY COALITION - Block Grants for Prevention and Treatment of Substance Abuse - Contract No.: OSP-15171CD	93.959	23,893	0	0	0	0	0	0	0	0	23,893
Pass Through Goshen Community Development -Block Grants for Prevention and Treatment of Substance Abuse - Contract No.: 10009PX204	93.959	0	10,687	0	0	0	0	0	0	0	10,687
Pass Through NV-DEPT OF HEALTH AND HUMAN SERVICES -Block Grants for Prevention and Treatment of Substance Abuse - Contract No.: 11186AD	93.959	164,794	0	0	0	0	0	0	0	0	164,794
Pass Through NV-DEPT OF HEALTH AND HUMAN SERVICES -Block Grants for Prevention and Treatment of Substance Abuse - Contract No.: MEMO	93.959	440	0	0	0	0	0	0	0	0	440
Pass Through NV-DEPT OF HEALTH AND HUMAN SERVICES -Block Grants for Prevention and Treatment of Substance Abuse - Contract No.: 11111AD	93.959	426,896	0	0	0	0	0	0	0	0	426,896
Pass Through NV-DEPT OF HEALTH AND HUMAN SERVICES -Block Grants for Prevention and Treatment of Substance Abuse - Contract No.: 10111AD	93.959	8,200	0	0	0	0	0	0	0	0	8,200
Pass Through Partnership Carson City -Block Grants for Prevention and Treatment of Substance Abuse - Contract No.: 100BG	93.959	0	20,310	0	0	0	0	0	0	0	20,310
Pass Through STATE OF WASHINGTON -Block Grants for Prevention and Treatment of Substance Abuse - Contract No.: MEMO	93.959	846	0	0	0	0	0	0	0	0	846
Pass Through STATE OF WASHINGTON -Block Grants for Prevention and Treatment of Substance Abuse - Contract No.: 0765-12612	93.959	113,449	0	0	0	0	0	0	0	0	113,449

(AUDIT COMMITTEE 12/01/11) Ref. A-4, Page 113 of 247

CFDA Number	Vumber	UNR	UNLV	DRI	NSC	CSN	GBC	TMCC	WNC	SYSTEM	Total
Other Federal Assistance Pass Through STATE OF WASHINGTON -Block Grants for Prevention and Treatment of Substance Abuse - Contract No.: 0965-77707	93.959	9,614	0	0	0	0	0	0	0	0	9,614
Pass Through STATE OF WASHINGTON -Block Grants for Prevention and Treatment of Substance Abuse - Contract No.: 1065-93074	93.959	250,017	0	0	0	0	0	0	0	0	250,017
Pass Through STATE OF WASHINGTON -Block Grants for Prevention and Treatment of Substance Abuse - Contract No.: 1065-93074-01	93.959	84,813	0	0	0	0	0	0	0	0	84,813
Pass Through STATE OF WASHINGTON -Block Grants for Prevention and Treatment of Substance Abuse - Contract No.: 0965-77707-01	93.959	23,938	0	0	0	0	0	0	0	0	23,938
Total for SUBSTANCE ABUSE AND MENTAL HEALTH SERVICES ADMIN.	_	3,657,629	51,642	0	0	0	0	0	0	0	3,709,271
HHS Pass Through NV-DEPT OF HEALTH AND HUMAN SERVICES -Public Health Emergency Preparedness - Contract No.: HD 100083	93.069	11,323	0	0	0	0	0	0	0	0	11,323
Pass Through NV-DEPT OF HEALTH AND HUMAN SERVICES -Public Health Emergency Preparedness - Contract No.: HD 11091	93.069	3,204	0	0	0	0	0	0	0	0	3,204
Pass Through NV-DEPT OF HEALTH AND HUMAN SERVICES -Public Health Emergency Preparedness - Contract No.: HD 11078	93.069	3,977	0	0	0	0	0	0	0	0	3,977
Pass Through NV-DEPT OF HEALTH AND HUMAN SERVICES -Public Health Emergency Preparedness - Contract No.: HD11063	93.069	596,018	0	0	0	0	0	0	0	0	596,018
Pass Through NV-DEPT OF HEALTH AND HUMAN SERVICES -Public Health Emergency Preparedness - Contract No.: HD 11077	93.069	10,334	0	0	0	0	0	0	0	0	10,334

[AUDIT COMMITTEE 12/01/11) Ref. A-4, Page 114 of 247

CFDA	CFDA Number	UNR	UNLV	DRI	NSC	CSN	GBC	TMCC	WNC	SYSTEM	Total
Other Federal Assistance Pass Through NV-DEPT OF HEALTH AND HUMAN SERVICES -Public Health Emergency Preparedness - Contract No.: HD 10065	93.069	183,573	0	0	0	0	0	0	0	0	183,573
Direct -Environmental Public Health and Emergency Response	93.070	0	99,379	0	0	0	0	0	0	0	99,379
Pass Through Los Rios Community College -ARRA-ARRA-Death Information Tech Professionals in Health Care Contract No.: 759102	93.721	0	0	0	0	213,255	0	0	0	0	213,255
Pass Through NV-DEPT OF HEALTH AND HUMAN SERVICES -ARRA-ARRA-Prevention and Wellness - State, Treritories and Pacific Islands - Contract No.: HD 11040	93.723	189,165	0	0	0	0	0	0	0	0	189,165
Pass Through SOUTHERN NEVADA HEALTH DISTRICT -ARRA-ARRA- Prevention and Wellness - Communities Putting Prevention to Work - Contract No.: OSP-1192977	93.724	747,338	0	0	0	0	0	0	0	0	747,338
	93.724	0	226,229	0	0	0	0	0	0	0	226,229
Total for HHS		1,744,932	325,608	0	0	213,255	0	0	0	0	2,283,795
NATIONAL INSTITUTES OF HEALTH Direct -Drug Abuse and Addiction Research Programs Direct -Drug Abuse and Addiction Research Programs Direct -Drug Abuse and Addiction Research Programs	93.279	54,964	0	0	0	0	0	0	0	0	54,964
Pass Through Health and Human Services -Biomedical Research and Research Training - Contract No.: 335-030- c182	93.859	0	0	0	0	0	10,692	0	0	0	10,692
Pass Through UNIV OF CALIFORNIA-LOS ANGELES - Medical Library Assistance - Contract No.: MEMO	93.879	14,783	0	0	0	0	0	0	0	0	14,783

(AUDIT COMMITTEE 12/01/11) Ref. A-4, Page 115 of 247

CFDA Number	Number	UNR	UNLV	DRI	NSC	CSN	GBC	TMCC	WNC	SYSTEM	Total
Other Federal Assistance Total for NATIONAL INSTITUTES OF HEALTH		69,747	0	0	0	0	10,692	0	0	0	80,439
CENTERS FOR DISEASE CONTROL Pass Through NV-DEPT OF HEALTH AND HUMAN SERVICES -Project Grants and Cooperative Agreements for Tuberculosis Control Programs - Contract No.: HD 11185	93.116	15,071	0	0	0	0	0	0	0	0	15,071
Pass Through NV-DEPT OF HEALTH AND HUMAN SERVICES -Project Grants and Cooperative Agreements for Tuberculosis Control Programs - Contract No.: HD-10117	93.116	68,702	0	0	0	0	0	0	0	0	68,702
Pass Through Nevada Department of Health & Human Services -Injury Prevention and Control Research and State and Community Based Programs - Contract No.: N/A	93.136	0	086	0	0	0	0	0	0	0	086
Direct -Centers for Disease Control and Prevention_Investigations and Technical Assistance	93.283	269,180	0	0	0	0	0	0	0	0	269,180
D Pass Through ASSOCIATION OF PUBLIC HEALTH LABORATORIES -Centers for Disease Control and Prevention_Investigations and Technical Assistance - Contract No.: U60/CD303019	93.283	1,840	0	0	0	0	0	0	0	0	1,840
	93.283	0	10,923	0	0	0	0	0	0	0	10,923
Pass Through NV-DEPT OF HEALTH AND HUMAN SERVICES -Centers for Disease Control and Prevention_Investigations and Technical Assistance - Contract No.: HD 10232	93.283	96,212	0	0	0	0	0	0	0	0	96,212
Pass Through NV-DEPT OF HEALTH AND HUMAN SERVICES -Centers for Disease Control and Prevention_Investigations and Technical Assistance - Contract No.: HD11188	93.283	75,003	0	0	0	0	0	0	0	0	75,003
Pass Through NV-DEPT OF HEALTH AND HUMAN SERVICES -Centers for Disease Control and Prevention_Investigations and Technical Assistance - Contract No.: HD11041	93.283	19,797	0	0	0	0	0	0	0	0	19,797

(AUDIT COMMITTEE 12/01/11) Ref. A-4, Page 116 of 247

CFDA	CFDA Number	UNR	UNLV	DRI	NSC	CSN	GBC	TMCC	WNC	SYSTEM	Total
Other Federal Assistance Pass Through NV-DEPT OF HEALTH AND HUMAN SERVICES -Centers for Disease Control and Prevention_Investigations and Technical Assistance - Contract No.: HD 11167	93.283	4,620	0	0	0	0	0	0	0	0	4,620
Pass Through NV-DEPT OF HEALTH AND HUMAN SERVICES -Centers for Disease Control and Prevention. Investigations and Technical Assistance - Contract No.: HD 09214	93.283	22	0	0	0	0	0	0	0	0	22
Pass Through NV-DEPT OF HEALTH AND HUMAN SERVICES -Centers for Disease Control and Prevention_Investigations and Technical Assistance - Contract No.: HD 10153-1	93.283	71,948	0	0	0	0	0	0	0	0	71,948
Pass Through NV-DEPT OF HEALTH AND HUMAN SERVICES -Centers for Disease Control and Prevention. Investigations and Technical Assistance - Contract No.: HD 10152-1	93.283	7,458	0	0	0	0	0	0	0	0	7,458
Pass Through NV-DEPT OF HEALTH AND HUMAN SERVICES -Centers for Disease Control and Prevention Investigations and Technical Assistance - Contract No.: HD 10151-1	93.283	3,966	0	0	0	0	0	0	0	0	3,966
P Pass Through NV-DEPT OF HEALTH AND HUMAN SERVICES -The Affordable Care Act: Building Epidemiology, Laboratory, and Info Systems - Contract No.: + HD 11152	93.521	41,346	0	0	0	0	0	0	0	0	41,346
Direct -Cooperative Agreements for State-Based Diabetes Control Programs and Evaluation of Surveillance Systems	93.988	10,210	0	0	0	0	0	0	0	0	10,210
Total for CENTERS FOR DISEASE CONTROL		685,375	11,903	0	0	0	0	0	0	0	697,278
HEALTH RESOURCES AND SERVICES ADMINISTRATION Direct -Model State-Supported Area Health Education 93.10 Centers	ATION 93.107	139,167	0	0	0	0	0	0	0	0	139,167
Direct -Maternal and Child Health Federal Consolidated Programs	93.110	121,945	0	0	0	0	0	0	0	0	121,945

CFDA Number	Number	UNR	UNLV	DRI	NSC	CSN	GBC	TMCC	WNC	SYSTEM	Total
Other Federal Assistance Pass Through NV-DEPT OF HEALTH AND HUMAN SERVICES - Emergency Medical Services for Children - Contract No.: HD 09200	93.127	10,614	0	0	0	0	0	0	0	0	10,614
Pass Through UNIV OF CALIFORNIA-SAN FRANCISCO - AIDS Education and Training Centers - Contract No.: 6184SC	93.145	165,608	0	0	0	0	0	0	0	0	165,608
Direct -Geriatric Training for Physicians, Dentists and Behavioral/Mental Health Professionals	93.156	273,137	0	0	0	0	0	0	0	0	273,137
Direct -Grants to States for Loan Repayment Program	93.165	40,778	0	0	0	0	0	0	0	0	40,778
Direct -State Rural Hospital Flexibility Program	93.241	442,762	0	0	0	0	0	0	0	0	442,762
Direct -Advanced Education Nursing Grant Program	93.247	0	45,805	0	0	0	0	0	0	0	45,805
Pass Through San Diego St Univ Research Fdn -Public Health Training Centers Grant Program - Contract No.: 56483AP13647803212	93.249	0	31,427	0	0	0	0	0	0	0	31,427
Pass Through NV-DEPT OF HEALTH AND HUMAN SERVICES -Universal Newborn Hearing Screening - Contract No.: OSP-1192092	93.251	13,191	0	0	0	0	0	0	0	0	13,191
Direct -Grants for Education, Prevention, and Early Detection of Radiogenic Cancers and Diseases	93.257	48,371	0	0	0	0	0	0	0	0	48,371
Direct -Rural Access to Emergency Devices Grant	93.259	10,603	0	0	0	0	0	0	0	0	10,603

(AUDIT COMMITTEE 12/01/11) Ref. A-4, Page 118 of 247

CFDA	CFDA Number	UNR	UNLV	DRI	NSC	CSN	GBC	TMCC	WNC	SYSTEM	Total
Other Federal Assistance Direct -Small Rural Hospital Improvement Grant Program	93.301	126,207	0	0	0	0	0	0	0	0	126,207
Direct -Advanced Education Nursing Traineeships	93.358	14,548	57,816	0	0	0	0	0	0	0	72,364
Direct -Nurse Education, Practice and Retention Grants	93.359	0	404,536	0	0	0	0	0	0	0	404,536
Direct -Affordable Care Act (ACS) primary care residency expansion	93.510	2,568	0	0	0	0	0	0	0	0	2,568
Direct -Grants for Training in Primary Care Medicine and Dentistry	93.884	0	152	0	0	0	0	0	0	0	152
Direct -Health Care and Other Facilities	93.887	730,809	0	0	0	0	0	0	0	1,139,566	1,870,375
Direct -Specially Selected Health Projects	93.888	0	0	0	181,063	0	0	0	0	0	181,063
Pass Through NV-DEPT OF HEALTH AND HUMAN SERVICES -National Bioterrorism Hospital Preparedness Program - Contract No.: HD 11213	93.889	26,833	0	0	0	0	0	0	0	0	26,833
Pass Through Health and Human Services -Rural Health Care Services Outreach and Rural Health Network Development Program - Contract No.: 333-030-f660	93.912	0	0	0	0	0	63,849	0	0	0	63,849
Direct -Grants to States for Operation of Offices of Rural Health	93.913	166,688	0	0	0	0	0	0	0	0	166,688

(AUDIT COMMITTEE 12/01/11) Ref. A-4, Page 119 of 247

CFDA Number	\umber	UNR	UNLV	DRI	NSC	CSN	GBC	TMCC	WNC	SYSTEM	Total
Other Federal Assistance Pass Through NV-DEPT OF HEALTH AND HUMAN SERVICES -HIV Care Formula Grants - Contract No.: HD 10197	93.917	34,809	0	0	0	0	0	0	0	0	34,809
Direct -Geriatric Education Centers	93.969	345,690	0	0	0	0	0	0	0	0	345,690
Pass Through Nevada Department of Health & Human Services Hith Division -Maternal and Child Health Services Block Grant to the States - Contract No.: HD11043	93.994	0	12,612	0	0	0	0	0	0	0	12,612
Total for HEALTH RESOURCES AND SERVICES ADMINISTRATION		2,714,327	552,347	0	181,063	0	63,849	0	0	1,139,566	4,651,152
INDIAN HEALTH SERVICE Pass Through WASHOE TRIBE NV & CA -Urban Indian Health Services - Contract No.: OSP-12208BN	93.193	12,699	0	0	0	0	0	0	0	0	12,699
Pass Through WASHOE TRIBE NV & CA -Indian Health Service_Health Management Development Program - Contract No.: OSP-12208BM	93.228	10,412	0	0	0	0	0	0	0	0	10,412
Pass Through NEVADA URBAN INDIANS -Demonstration Projects for Indian Health - Contract No.: OSP-1510678	93.933	8,362	0	0	0	0	0	0	0	0	8,362
Total for INDIAN HEALTH SERVICE		31,474	0	0	0	0	0	0	0	0	31,474
ADMINISTRATION FOR CHILDREN AND FAMILIES Pass Through NV-DEPT OF HEALTH AND HUMAN SERVICES -Developmental Disabilities Basic Support and Advocacy Grants - Contract No.: 1105XF3154	93.630	61,531	0	0	0	0	0	0	0	0	61,531
Pass Through NV-DEPT OF HEALTH AND HUMAN SERVICES -Developmental Disabilities Basic Support and Advocacy Grants - Contract No.: 1104XF3154	93.630	66,934	0	0	0	0	0	0	0	0	66,934

(AUDIT COMMITTEE 12/01/11) Ref. A-4, Page 120 of 247

	0 0	0 0 0	0 0 0 0	£4 94 II	433	0 430,209 0 462,508 0 11,302 0 2,196 0 1,554,178 1,139,566 13,379,835
0 0	0 0	0 0 0	0 0 0 0	0 0 0 0		
0 0	0 0	0 0 0	0 0 0 0	0 0 0 0	0 0 0 0	
0 0	0	0 0	0 0	0 0 0		0 0 0 0 0 44,541
0 0	0	0 0	0 0 0	0 0 0 0	0 0 0 0	0 0 0 0 0 0 0 0 0 0 0 0 0 0 0 0 0 0 0 0
0 0	0	0 0	0 0 0	0 0 0		0 0 0 0 181,063
0 0	0	0 0	0 0 0	0 0 0	0 0 0 0	
0 0	462,508	462,508	462,508	462,508	462,508 11,302 0 0 0 0	462,508 11,302 0 0 0 1,476,699
506,329	0	0 0	0 0 2,196	2,196	2,196	0 2,196 1,080,369 10,294,711
93.632	93.648	93.648	93.648	93.648	93.648	93.648
Other Federal Assistance Direct -University Centers for Excellence in Developmental Disabilities Education, Research, and Service Pass Through NV-DEPT OF HEALTH AND HUMAN SERVICES -Children's Justice Grants to States - Contract No.: CJA3145/11-SFY11-029	Pass Through Nevada Division of Child & Family Services - Child Welfare Services Training Grants - Contract No.: N/A	Pass Through Nevada Division of Child & Family Services - Child Welfare Services Training Grants - Contract No.: N/A Pass Through Nevada Division of Child & Family Services - Child Welfare Services Training Grants - Contract No.: 05224	Pass Through Nevada Division of Child & Family Services - Child Welfare Services Training Grants - Contract No.: N/A Pass Through Nevada Division of Child & Family Services - Child Welfare Services Training Grants - Contract No.: 05224 Pass Through WASHOE COUNTY SCHOOL DISTRICT - NV - Child Welfare Services Training Grants - Contract No.: 115750 R2	Pass Through Nevada Division of Child & Family Services - Child Welfare Services Training Grants - Contract No.: N/A Pass Through Nevada Division of Child & Family Services - Child Welfare Services Training Grants - Contract No.: 05224 Pass Through WASHOE COUNTY SCHOOL DISTRICT-NV - Child Welfare Services Training Grants - Contract No.: 115750 R2 Pass Through NV-DEPT OF HEALTH AND HUMAN SERVICES - Child Abuse and Neglect State Grants - Contract No.: CJA3145/11-SFY-11-00	Pass Through Nevada Division of Child & Family Services - Child Welfare Services Training Grants - Contract No.: N/A Pass Through Nevada Division of Child & Family Services - Child Welfare Services Training Grants - Contract No.: 05224 Pass Through WASHOE COUNTY SCHOOL DISTRICT- NV -Child Welfare Services Training Grants - Contract No.: 115750 R2 Pass Through NV-DEPT OF HEALTH AND HUMAN SERVICES -Child Abuse and Neglect State Grants - Contract No.: CJA3145/11-SFY-11-00 Total for ADMINISTRATION FOR CHILDREN AND FAMILIES	Pass Through Nevada Division of Child & Family Services - Child Welfare Services Training Grants - Contract No.: N/A Pass Through Nevada Division of Child & Family Services - Child Welfare Services Training Grants - Contract No.: 05224 Pass Through WASHOE COUNTY SCHOOL DISTRICT-NV - Child Welfare Services Training Grants - Contract No.: 115750 R2 Pass Through NV-DEPT OF HEALTH AND HUMAN SERVICES - Child Abuse and Neglect State Grants - Contract No.: CJA3145/11-SFY-11-00 Total for ADMINISTRATION FOR CHILDREN AND FAMILIES
Pass Through NV-DEPT OF HEALTH AND HUMAN 93.645 430,209 0 0 0 0 SERVICES -Child Welfare Services_State Grants - Contract No.: OSP-12209AP		93.648 0 11,302 0 0	93.648 0 11,302 0 0 93.648 2,196 0 0 0	93.648 0 11,302 0 0 93.648 2,196 0 0 0 93.669 1,884 0 0 0	93.648 0 11,302 0 0 93.648 2,196 0 0 0 93.669 1,884 0 0 0 1,080,369 473,810 0 0 0	STRICT- 93.648 0 11,302 0 0 0 0 0 t No.: STRICT- 93.648 2,196 0 0 0 0 0 MAN 93.669 1,884 0 0 0 0 0 0 is- 10,294,711 1,476,699 0 181,063 213,255

(AUDIT COMMITTEE 12/01/11) Ref. A-4, Page 121 of 247

CFDA Number	Number	UNR	UNLV	DRI	NSC	CSN	GBC	TMCC	WNC	SYSTEM	Total
Other Federal Assistance Pass Through FAMILY TIES OF NV -ARRA-AmeriCorps - Contract No.: OSP-11306NL	94.006	4,683	0	0	0	0	0	0	0	0	4,683
Pass Through FAMILY TIES OF NV -Volunteers in Service to America - Contract No.: OSP-11306NX	94.013	70,757	0	0	0	0	0	0	0	0	70,757
Total for CORPORATION FOR NATIONAL & COMMUNITY SERVICE		210,262	0	0	0	0	0	0	0	0	210,262
Total for Corporation for National and Community Ser	ınity Ser	210,262	0	0	0	0	0	0	0	0	210,262
Department of Homeland Security											
Direct -State and Local Homeland Security Training Program	97.005	0	38,695	0	0	0	0	0	0	0	38,695
Pass Through NV-DEPT OF PUBLIC SAFETY -Hazard Mitigation Grant - Contract No.: 1629-MC-002/97039M6	97.039	46,055	0	0	0	0	0	0	0	0	46,055
Pass Through NV-DEPT OF PUBLIC SAFETY -Hazard Mitigation Grant - Contract No.: 1738-03-02F/97039HM8	97.039	7,875	0	0	0	0	0	0	0	0	7,875
Pass Through NV-DEPT OF PUBLIC SAFETY -Hazard Mitigation Grant - Contract No.: EMF-2010-GR-1016	97.039	17,432	0	0	0	0	0	0	0	0	17,432
Mitigation Grant - Contract No.: 1629-MC-003/97039M6	97.039	22,057	0	0	0	0	0	0	0	0	22,057
Pass Through NV-DEPT OF PUBLIC SAFETY -Emergency Management Performance Grants - Contract No.: 9704210	97.042	33,012	0	0	0	0	0	0	0	0	33,012

(AUDIT COMMITTEE 12/01/11) Ref. A-4, Page 122 of 247

CFD	CFDA Number	UNR	UNLV	DRI	NSC	CSN	GBC	GBC TMCC		WNC SYSTEM	Total
Other Federal Assistance Direct -Earthquake Consortium	97.082	65,276	0	0	0	0	0	0	0	0	65,276
Direct -Homeland Security-related Science, Technology, Engineering and Mathmatics (HS STEM) Career Development Program	97.104	0	56,551	0	0	0	0	0	0	0	56,551
Total for DEPARTMENT OF HOMELAND SECURITY	Y.	191,707	95,246	0	0	0	0	0	0	0	286,953
Total for Department of Homeland Security		191,707	95,246	0	0	0	0	0	0	0	286,953
Other Federal Assistance		20,158,172	10,890,764	0	587,301	3,871,823	782,149	2,705,124	937,456	937,456 4,562,074	44,494,863

CFDA	CFDA Number	UNR	UNLV	DRI	NSC	CSN	GBC	TMCC	WNC	SYSTEM	Total
Research and Development Cluster	ıster										
Department of Agriculture											
CONTRACT - DEPT OF AGRICULTURE Direct -Contract - Dept of Agriculture	10.000	0	159,728	221,595	0	0	0	0	0	0	381,323
Total for CONTRACT - DEPT OF AGRICUL TURE		0	159,728	221,595	0	0	0	0	0	0	381,323
AGRICULTURE RESEARCH SERVICE Direct -Agricultural Research_Basic and Applied Research	10.001	303,730	0	0	0	0	0	0	0	0	303,730
Total for AGRICULTURE RESEARCH SERVICE		303,730	0	0	0	0	0	0	0	0	303,730
COOPERATIVE STATE RESEARCH, EDUCATION, AND EXTENSION SERVICE Direct -Grants for Agricultural Research, Special Research 10.200 693,140 Grants	IND EXTEN	SION SERVI 693,140	CE	0	0	0	0	0	0	0	693,140
Pass Through AGRICULTURE RESEARCH ORGANIZATION -Grants for Agricultural Research, Special Research Grants - Contract No.: 215/9	10.200	1,098	0	0	0	0	0	0	0	0	1,098
Pass Through UNIVERSITY OF ARIZONA -Grants for Agricultural Research, Special Research Grants - Contract No.: 08R-08	10.200	0	0	6,371	0	0	0	0	0	0	6,371
Direct -Cooperative Forestry Research	10.202	147,255	0	0	0	0	0	0	0	0	147,255
Direct -Payments to Agricultural Experiment Stations Under the Hatch Act	10.203	1,378,506	0	0	0	0	0	0	0	0	1,378,506

(AUDIT COMMITTEE 12/01/11) Ref. A-4, Page 124 of 247

CFDA	CFDA Number	UNR	UNLV	DRI	NSC	CSN	GBC	TMCC	WNC	SYSTEM	Total
Research and Development Cluster Direct -Grants for Agricultural Research Competitive Research Grants	<i>18ter</i> 10.206	161,237	88,407	0	0	0	0	0	0	0	249,645
Pass Through South Dakota State University -Grants for Agricultural Research Competitive Research Grants - Contract No.: 2008-35100-05969	10.206	0	32,859	0	0	0	0	0	0	0	32,859
Direct -Animal Health and Disease Research	10.207	7,677	0	0	0	0	0	0	0	0	7,677
Direct -Food and Agricultural Sciences National Needs Graduate Fellowship Grants	10.210	7,809	0	0	0	0	0	0	0	0	7,809
Direct -Higher Education Challenge Grants	10.217	33,560	0	0	0	0	0	0	0	0	33,560
Pass Through DINE COLLEGE -1994 Institutions Research Program - Contract No.: OSP-15352VX	10.227	36,285	0	0	0	0	0	0	0	0	36,285
Pass Through UNIVERSITY OF ARIZONA -Integrated Programs - Contract No.: Y550095	10.303	48,528	0	0	0	0	0	0	0	0	48,528
Pass Through University of Missouri -Integrated Programs - Contract No.: C00015591	10.303	0	44,252	0	0	0	0	0	0	0	44,252
Direct -International Science and Education Grants	10.305	18,357	0	0	0	0	0	0	0	0	18,357
Direct -Agriculture and Food Research Initiative (AFRI)	10.310	275,351	56,730	0	0	0	0	0	0	0	332,081

(AUDIT COMMITTEE 12/01/11) Ref. A-4, Page 125 of 247

CFDA Number	Vumber	UNR	UNLV	DRI	NSC	CSN	GBC	TMCC	WNC	SYSTEM	Total
Research and Development Cluster Pass Through UNIV OF CALIFORNIA-DAVIS -Agriculture 10.31 and Food Research Initiative (AFRI) - Contract No.: 09-	<i>ster</i> 10.310	31,643	0	0	0	0	0	0	0	0	31,643
Direct -Cooperative Extension Service	10.500	1,619,710	0	0	0	0	0	0	0	0	1,619,710
Extension Service - Contract No.: 3048107987-09-441	10.500	25,963	0	0	0	0	0	0	0	0	25,963
Total for COOPERATIVE STATE RESEARCH, EDUCATION, AND EXTENSION SERVICE		4,486,117	222,249	6,371	0	0	0	0	0	0	4,714,737
ECONOMIC RESEARCH SERVICES Direct -Agricultural and Rural Economic Research	10.250	0	5,910	0	0	0	0	0	0	0	5,910
Direct -Program of Research on the Economic of Invasive Species Mgmt	10.254	40,961	0	0	0	0	0	0	0	0	40,961
Total for ECONOMIC RESEARCH SERVICES		40,961	5,910	0	0	0	0	0	0	0	46,871
FOOD AND NUTRITION SERVICE Pass Through ALTARUM INSTITUTE - Team Nutrition Grants - Contract No.: SC-09-011	10.574	31,446	0	0	0	0	0	0	0	0	31,446
Pass Through NV-DEPT OF HEALTH AND HUMAN SERVICES -Food Stamp Program Outreach Grants - Contract No.: OSP 1012094	10.580	11,783	0	0	0	0	0	0	0	0	11,783
Total for FOOD AND NUTRITION SERVICE		43,229	0	0	0	0	0	0	0	0	43,229

(AUDIT COMMITTEE 12/01/11) Ref. A-4, Page 126 of 247

FOREIGN AGRICULTURAL SERVICE

CFDA	CFDA Number	UNR	UNLV	DRI	NSC	CSN	GBC	TMCC	WNC	SYSTEM	Total
Research and Development Cluster Direct -Foreign Market Development Cooperator Program 10.60	<i>ster</i> 10.600	41,359	0	0	0	0	0	0	0	0	41,359
Direct -International Training_Foreign Participant	10.962	16,152	0	0	0	0	0	0	0	0	16,152
Total for FOREIGN AGRICULTURAL SERVICE		57,511	0	0	0	0	0	0	0	0	57,511
FOREST SERVICE Direct -Forestry Research	10.652	444,850	0	681,252	0	0	0	0	0	0	1,126,102
Pass Through Northern Arizona University -Forestry Research - Contract No.: ER134GL-02	10.652	0	П	0	0	0	0	0	0	0	1
Dass Through PORTLAND STATE UNIVERSITY -Forestry Research - Contract No.: 200SCH236	10.652	40,245	0	0	0	0	0	0	0	0	40,245
Pass Through UNIVERSITY OF CALIFORNIA-DAVIS - Forestry Research - Contract No.: 07-001085-03	10.652	0	0	3,211	0	0	0	0	0	0	3,211
Direct -Cooperative Forestry Assistance	10.664	97,586	2,117,949	0	0	0	0	0	0	0	2,215,535
Pass Through NEVADA TAHOE CONVERSATION DISTRICT -National Forest_Dependent Rural Communities - Contract No.: DATED 9/18/08	10.670	0	0	14,238	0	0	0	0	0	0	14,238
Direct -Urban and Community Forestry Program	10.675	0	0	277,041	0	0	0	0	0	0	277,041

(AUDIT COMMITTEE 12/01/11) Ref. A-4, Page 127 of 247

CFDA	CFDA Number	UNR	UNLV	DRI	NSC	CSN	GBC	TMCC	WNC	SYSTEM	Total
Research and Development Cluster Direct -Forest Health Protection 10.68	<i>Ster</i> 10.680	56,255	0	0	0	0	0	0	0	0	56,255
Total for FOREST SERVICE		638,935	2,117,950	975,743	0	0	0	0	0	0	3,732,628
NATURAL RESOURCES CONSERVATION SERVICE Direct -Resource Conservation and Development	10.901	9,133	0	0	0	0	0	0	0	0	9,133
Direct -Soil and Water Conservation	10.902	24,653	0	0	0	0	0	0	0	0	24,653
Total for NATURAL RESOURCES CONSERVATION SERVICE		33,786	0	0	0	0	0	0	0	0	33,786
Total for Department of Agriculture		5,604,269	2,505,837	1,203,709	0	0	0	0	0	0	9,313,816
Department of Commerce											
	STRATION 11.431	0	67,313	129,428	0	0	0	0	0	0	196,741
Pass Through UNIVERSITY OF CALIFORNIA-SAN DIEGO -Climate and Atmospheric Research - Contract No.: p. PO 10167344-019	11.431	0	0	57,754	0	0	0	0	0	0	57,754
Pass Through UNIVERSITY OF CALIFORNIA-SAN DIEGO -Climate and Atmospheric Research - Contract No.: PO 10314980-SUB	11.431	0	0	19,636	0	0	0	0	0	0	19,636
Pass Through INDUSTRIAL ECONOMICS INC -Office of Oceanic and Atmospheric Research (OAR) Joint and Cooperative Institutes - Contract No.: MEMO	11.432	2,199	0	0	0	0	0	0	0	0	2,199

(AUDIT COMMITTEE 12/01/11) Ref. A-4, Page 128 of 247

CFDA Number	Vumber	UNR	UNLV	DRI	NSC	CSN	GBC	TMCC	WNC	SYSTEM	Total
Research and Development Cluster Pass Through UNIVERSITY CORPORATION FOR ATMOSPHERIC RESEARCH - Meteorologic and Hydrologic Modernization Development - Contract No.: Z10-83386	<i>Ster</i> 11.467	0	0	9,911	0	0	0	0	0	0	9,911
Direct -Applied Meteorological Research	11.468	0	0	148,754	0	0	0	0	0	0	148,754
Total for NATIONAL OCEANIC AND ATMOSPHERIC ADMINISTRATION		2,199	67,313	365,483	0	0	0	0	0	0	434,996
NATIONAL INSTITUTE FOR STANDARDS AND TECHNOLOGY Direct -Manufacturing Extension Partnership 11.611	INOLOGY 11.611	0	0	0	0	0	0	0	0	371,722	371,722
Direct -National Institute of Standards and Technology Construction Grant	11.618	479,409	0	0	0	0	0	0	0	0	479,409
Total for NATIONAL INSTITUTE FOR STANDARDS A AND TECHNOLOGY		479,409	0	0	0	0	0	0	0	371,722	851,131
Total for Department of Commerce		481,608	67,313	365,483	0	0	0	0	0	371,722	1,286,126
Department of Defense											
CONTRACT - DEPT OF DEFENSE Direct - Contract - Dept of Defense	12.000	0	105,251	1,581,389	0	0	0	0	0	0	1,686,640
A Pass Through 2Phase Technologies -Contract - Dept of Defense - Contract No.: N/A	12.000	0	68,392	0	0	0	0	0	0	0	68,392
Pass Through Battelle Energy Alliance -Contract - Dept of Defense - Contract No.: US001000025714	12.000	0	302,671	0	0	0	0	0	0	0	302,671

(AUDIT COMMITTEE 12/01/11) Ref. A-4, Page 129 of 247

CFDA	CFDA Number	UNR	UNLV	DRI	NSC	CSN	GBC	TMCC	WNC	SYSTEM	Total
Research and Development Cluster Pass Through Global Defense Electronics -Contract - Dept 12.00 of Defense - Contract No.: N/A	12.000	0	19,837	0	0	0	0	0	0	0	19,837
Pass Through JACOB TECH -Contract - Dept of Defense - Contract No.: JNSG 19201	12.000	0	0	336,466	0	0	0	0	0	0	336,466
Pass Through JACOB TECH -Contract - Dept of Defense - Contract No.: JNSG 20086	12.000	0	0	51,450	0	0	0	0	0	0	51,450
Pass Through JACOB TECH -Contract - Dept of Defense -	12.000	0	0	45,047	0	0	0	0	0	0	45,047
Pass Through JACOB TECH -Contract - Dept of Defense - Contract No.: JNSG 20306	12.000	0	0	88,669	0	0	0	0	0	0	88,669
Description of Defense - Contract - Dept of Defense - Contract No.: JNSG 20305	12.000	0	0	182,507	0	0	0	0	0	0	182,507
Pass Through KYMA Tech. IncContract - Dept of Defense - Contract No.: N/A	12.000	0	47,435	0	0	0	0	0	0	0	47,435
Pass Through Northrop Grumman -Contract - Dept of Defense - Contract No.: 3001-UNLV-IDIQ01	12.000	0	92,030	0	0	0	0	0	0	0	92,030
Pass Through NORWICH UNIVERSITY -Contract - Dept of Defense - Contract No.: SA 2008-056/2008-061	12.000	147,672	0	0	0	0	0	0	0	0	147,672
Pass Through QinitiQ -Contract - Dept of Defense - Contract No.: S11-012000	12.000	0	1,827	0	0	0	0	0	0	0	1,827

(AUDIT COMMITTEE 12/01/11) Ref. A-4, Page 130 of 247

CFDA	CFDA Number	UNR	UNLV	DRI	NSC	CSN	GBC	TMCC	WNC	SYSTEM	Total
Research and Development Cluster Pass Through Science & Engineering Associates -Contract - 12.00 Dept of Defense - Contract No.: SUB-S4931-01	.Ster 12.000	0	68,424	0	0	0	0	0	0	0	68,424
Pass Through SEI GROUP, INC -ARRA-Contract - Dept of Defense - Contract No.: SEII0-TECHVAL#35-015	12.000	0	0	41,687	0	0	0	0	0	0	41,687
Pass Through STRATTON -Contract - Dept of Defense - Contract No.: N/A	12.000	0	21,571	0	0	0	0	0	0	0	21,571
Total for CONTRACT - DEPT OF DEFENSE		147,672	727,438	2,327,215	0	0	0	0	0	0	3,202,324
DEPT OF THE ARMY, OFFICE OF THE CHIEF OF ENGINEER Direct -Collaborative Research and Development 12.114	NGINEER 12.114	43,970	0	0	0	0	0	0	0	0	43,970
Pass Through ADVANCED MATERIAL & DEVICES INC - Collaborative Research and Development - Contract No.: AMAD-02-07	12.114	24,145	0	0	0	0	0	0	0	0	24,145
Pass Through ADVANCED MATERIAL & DEVICES INC - Collaborative Research and Development - Contract No.: AMAD-03-09	12.114	15,441	0	0	0	0	0	0	0	0	15,441
Pass Through UNIV OF CALIFORNIA-DAVIS - Collaborative Research and Development - Contract No.: 07- 003874-01	12.114	40,286	0	0	0	0	0	0	0	0	40,286
Total for DEPT OF THE ARMY, OFFICE OF THE CHIEF OF ENGINEER		123,842	0	0	0	0	0	0	0	0	123,842
DEPT OF THE NAVY, OFFICE OF NAVAL RESEARCH Direct -Basic and Applied Scientific Research	12.300	1,467,415	0	151,499	0	0	0	0	0	0	1,618,914

(AUDIT COMMITTEE 12/01/11) Ref. A-4, Page 131 of 247

SYSTEM Total	0 46,854	002.00	96,579	_	_	_	_	1,5	2,1	
WNC S	0	0	0	0	0	0	0	0	0	0
TMCC	0	0	0	0	0	0	0	0	0	0
GBC	0	0	0	0	0	0	0	0	0	0
CSN	0	0	0	0	0	0	0	0	0	0
NSC	0	0	0	0	0	0	0	0	0	0
DRI	0	0	0	0	0	0	151,499	826,053	826,053	2,205,193
UNLV	0	0	0	0	0	0	0	252,484	252,484	282,342
UNR	46,854	38,599	158,965	3,100	18,449	23,144	1,756,525	118,380	118,380	101,404
CFDA Number	<i>4Ster</i> 12.300	12.300	12.300	12.300	12.300	12.300		12.420		12.431
CFDA	Research and Development Cluster Pass Through ADVANCED MATERIAL & DEVICES INC - 12.30 Basic and Applied Scientific Research - Contract No.: AMAD-01-08	Pass Through ADVANCED MATERIAL & DEVICES INC - Basic and Applied Scientific Research - Contract No.: AMAD-03-08	Pass Through ADVANCED MATERIAL & DEVICES INC - Basic and Applied Scientific Research - Contract No.: AMAD-02-08	Pass Through EPSILON SYSTEMS SOLUTIONS -Basic and Applied Scientific Research - Contract No.:	Pass Through G2 SOFTWARE SYSTEMS -Basic and Applied Scientific Research - Contract No.: UON-0364-001	Pass Through TDA RESEARCH-Basic and Applied Scientific Research - Contract No.: UNR 10.01	Total for DEPT OF THE NAVY, OFFICE OF NAVAL RESEARCH	U.S. ARMY MEDICAL COMMAND Direct -Military Medical Research and Development	Total for U.S. ARMY MEDICAL COMMAND	U.S. ARMY MATERIEL COMMAND Direct -Basic Scientific Research

(AUDIT COMMITTEE 12/01/11) Ref. A-4, Page 132 of 247

	CFDA Number	umber	UNR	UNLV	DRI	NSC	CSN	GBC	TMCC	WNC	SYSTEM	Total
	Research and Development Cluster Pass Through DOD/EYE-COM GAZE DIRECTED ACTN 12.43 Basic Scientific Research - Contract No.: EYE-COM 01	ster 12.431	0	0	80,189	0	0	0	0	0	0	80,189
(Total for U.S. ARMY MATERIEL COMMAND		101,404	282,342	2,285,382	0	0	0	0	0	0	2,669,128
AUDIT CON	OFFICE OF THE SECRETARY OF DEFENSE Pass Through HY-TECH RESEARCH CORP -Basic Scientific Research - Combating Weapons of Mass Destruction - Contract No.: 1111005	12.351	2,431	0	0	0	0	0	0	0	0	2,431
MITTEE	Pass Through SEI GROUP INC -ARRA-Basic, Applied, and Advanced Research in Science and Engineering - Contract No.: SEI-10-TECHVAL#35014	12.630	197,514	0	0	0	0	0	0	0	0	197,514
12/01	Total for OFFICE OF THE SECRETARY OF DEFENSE		199,945	0	0	0	0	0	0	0	0	199,945
/11) Ref. A	DEPARTMENT OF THE AIR FORCE, MATERIEL COMMAND Direct -Air Force Defense Research Sciences Program 12.800	12.800	725,068	289,483	0	0	0	0	0	0	0	1,014,552
-4, Page 1	Pass Through 2PHASE TECHNOLOGIES -Air Force Defense Research Sciences Program - Contract No.: 1005014	12.800	47,484	0	0	0	0	0	0	0	0	47,484
133 of 247	Pass Through SCIENCE APPLICATIONS INTERNATIONAL CORP -Air Force Defense Research Sciences Program - Contract No.: 4400164900	12.800	100,000	0	0	0	0	0	0	0	0	100,000
•	Pass Through Washington Univ - Air Force Defense Research Sciences Program - Contract No.: WU-HT-11-08	12.800	0	28,099	0	0	0	0	0	0	0	28,099
	Total for DEPARTMENT OF THE AIR FORCE, MATERIEL COMMAND		872,552	317,582	0	0	0	0	0	0	0	1,190,134
	NATIONAL SECURITY AGENCY											

	CFDA Number	r UNR	UNLV	DRI	NSC	CSN	GBC	TMCC	WNC	SYSTEM	Total
Research and Development Cluster Direct -Mathematical Sciences Grants Program	ıt Cluster 12.901	0	17,115	0	0	0	0	0	0	0	17,115
Total for NATIONAL SECURITY AGENCY		0	17,115	0	0	0	0	0	0	0	17,115
ADVANCED RESEARCH PROJECTS AGENCY Direct -Research and Technology Development	7X 12.910	0	42,986	0	0	0	0	0	0	0	42,986
Pass Through HRL LABORATORIES -Research and Technology Development - Contract No.: 801885-BS	d 12.910 S) 107,034	0	0	0	0	0	0	0	0	107,034
Total for ADVANCED RESEARCH PROJECTS AGENCY	S ₂	107,034	42,986	0	0	0	0	0	0	0	150,021
Total for Department of Defense		3,427,354	1,639,946	5,590,148	0	0	0	0	0	0 1	10,657,448
Department of the Interior											
CONTRACT - DEPT OF THE INTERIOR Direct - Contract - Dept of the Interior	15.000	0	825,501	160,640	0	0	0	0	0	0	986,141
Dogo.											
Pass Through CARSON WATER SUBCONSERVANCY DISTRICT -Contract - Dept of the Interior - Contract No.: CWSD-DATED 7/25/08	ANCY 15.000 of No.:	0	0	2,098	0	0	0	0	0	0	2,098
Pass Through NV Dept. of Wildlife -Contract - Dept of the Interior - Contract No.: N/A	t of the 15.000	0	1,728	0	0	0	0	0	0	0	1,728
Pass Through PYRAMID LAKE PAIUTE TRIBE - Contract - Dept of the Interior - Contract No.: OSP-11411GN	15.000 11411GN	6,426	0	0	0	0	0	0	0	0	6,426

(AUDIT COMMITTEE 12/01/11) Ref. A-4, Page 134 of 247

CFDA	CFDA Number	UNR	UNLV	DRI	NSC	CSN	GBC	TMCC	WNC	SYSTEM	Total
Research and Development Cluster Total for Contract - Dept of the interior	ıster	6,426	827,229	162,738	0	0	0	0	0	0	996,393
BUREAU OF LAND MANAGEMENT Direct -Cultural Resource Management	15.224	5,820	534,769	24,522	0	0	0	0	0	0	565,111
Total for BUREAU OF LAND MANAGEMENT		5,820	534,769	24,522	0	0	0	0	0	0	565,111
DEPARTMENT OF THE INTERIOR Direct -ARRA-Fish, Wildlife and Plant Conservation Resource Mgmt	15.231	209,395	0	0	0	0	0	0	0	0	209,395
Direct -Fish, Wildlife and Plant Conservation Resource Mgmt	15.231	194,365	49,941	25,634	0	0	0	0	0	0	269,940
Pass Through CLARK COUNTY-NV -Fish, Wildlife and Plant Conservation Resource Mgmt - Contract No.: 2005-	15.231	302,230	0	0	0	0	0	0	0	0	302,230
Pass Through EASTERN NEVADA LANDSCAPE COALITION -Fish, Wildlife and Plant Conservation Resource Mgmt - Contract No.: OSP-15171BC	15.231	5,639	0	0	0	0	0	0	0	0	5,639
Pass Through NV-DEPT OF WILDLIFE -Fish, Wildlife and Plant Conservation Resource Mgmt - Contract No.: OSP-15352WP	15.231	32,230	0	0	0	0	0	0	0	0	32,230
Direct -Wildland Fire Research and Studies Program	15.232	61,342	0	0	0	0	0	0	0	0	61,342
Direct -So. Nevada Public Lands Management	15.235	0	162,742	0	0	0	0	0	0	0	162,742

(AUDIT COMMITTEE 12/01/11) Ref. A-4, Page 135 of 247

CFDA	CFDA Number	UNR	UNLV	DRI	NSC	CSN	GBC	TMCC	WNC	SYSTEM	Total
Research and Development Cluster Pass Through Clark County -So. Nevada Public Lands Management - Contract No.: CBE NO.601683-09	. Ster 15.235	0	228,924	0	0	0	0	0	0	0	228,924
Direct -Rangeland Resource Management	15.237	1,176	0	0	0	0	0	0	0	0	1,176
Direct -Challenge Cost Share	15.238	12,944	0	0	0	0	0	0	0	0	12,945
Total for DEPARTMENT OF THE INTERIOR		819,322	441,608	25,634	0	0	0	0	0	0	1,286,563
BUREAU OF RECLAMATION Direct -Water Desalination Research and Development Program	15.506	57,099	0	0	0	0	0	0	0	0	57,099
Direct -Water 2025	15.507	0	0	547,246	0	0	0	0	0	0	547,246
Direct -Providing Water to At-Risk Natural Desert Terminal Lakes	15.508	105,977	0	1,271,306	0	0	0	0	0	0	1,377,283
Pass Through NATIONAL FISH AND WILDLIFE FOUNDATION -Providing Water to At-Risk Natural Desert Terminal Lakes - Contract No.: 2010-0059-201	15.508	1,407,776	0	0	0	0	0	0	0	0	1,407,776
Pass Through NEVADA TAHOE CONSERVATION DISTRICT -Providing Water to At-Risk Natural Desert Terminal Lakes - Contract No.: 08-FG200112	15.508	14,024	0	0	0	0	0	0	0	0	14,024
Pass Through NEVADA TAHOE CONVERSATION DISTRICT -Fish and Wildlife Coordination Act - Contract No.: DATED 11/2010	15.517	0	0	9,328	0	0	0	0	0	0	9,328

(AUDIT COMMITTEE 12/01/11) Ref. A-4, Page 136 of 247

CFDA	CFDA Number	UNR	UNLV	DRI	NSC	CSN	GBC	TMCC	WNC	SYSTEM	Total
Research and Development Cluster Pass Through CARSON WATER SUBCONSERVANCY DISTRICT -Water Conservation Field Svcs Program - Contract No.: 8/02/10 - R10AP20051	<i>15.530</i>	0	0	27,000	0	0	0	0	0	0	27,000
Total for BUREAU OF RECLAMATION		1,584,877	0	1,854,880	0	0	0	0	0	0	3,439,757
FISH AND WILDLIFE SERVICE Direct -Fish and Wildlife Management Assistance	15.608	807,487	36,520	1,447	0	0	0	0	0	0	845,454
Pass Through Pacific States Marine Fisheries -Fish and Wildlife Management Assistance - Contract No.: 10-47	15.608	0	14,149	0	0	0	0	0	0	0	14,149
Pass Through TAHOE REG PLANNING AGC -Fish and Wildlife Management Assistance - Contract No.: 11C00058	15.608	9,653	0	0	0	0	0	0	0	0	9,653
Direct -Wildlife Conservation and Restoration	15.625	93,041	0	0	0	0	0	0	0	0	93,041
DISTRICT - Wildlife Conservation and Restoration - Contract No.: 84320-8-J488	15.625	20,251	0	0	0	0	0	0	0	0	20,251
Direct -Service Training and Technical Assistance	15.649	0	0	3,410	0	0	0	0	0	0	3,410
Direct -Migratory Bird Monitoring, Assessment & Conservation	15.655	432	0	0	0	0	0	0	0	0	432
Direct -Endangered Species Conservation - Recovery Implementation Funds	15.657	3,419	0	0	0	0	0	0	0	0	3,419

(AUDIT COMMITTEE 12/01/11) Ref. A-4, Page 137 of 247

CFDA]	CFDA Number	UNR	UNLV	DRI	NSC	CSN	GBC	TMCC	WNC	SYSTEM	Total
Research and Development Cluster Direct -Natural Resource Damage Assessment, Restoration 15.65	. <i>Ster</i> 15.658	41,634	0	0	0	0	0	0	0	0	41,634
Total for FISH AND WILDLIFE SERVICE		975,916	20,668	4,857	0	0	0	0	0	0	1,031,442
GEOLOGICAL SURVEY Direct -Assistance to State Water Resources Research Institutes	15.805	0	0	92,739	0	0	0	0	0	0	92,739
Direct -ARRA-Earthquake Hazards Reduction Program	15.807	71,032	0	0	0	0	0	0	0	0	71,032
Direct -Earthquake Hazards Reduction Program	15.807	687,753	0	0	0	0	0	0	0	0	687,753
Dass Through UNIV OF SOUTHERN CALIFORNIA - Dass Earthquake Hazards Reduction Program - Contract No.: PO Date of the Policy of th	15.807	162,210	0	0	0	0	0	0	0	0	162,210
Direct -U.S. Geological Survey_ Research and Data Collection	15.808	474,572	265,085	7,865	0	0	0	0	0	0	747,522
Direct -National Cooperative Geologic Mapping Program	15.810	242,921	3,802	0	0	0	0	0	0	0	246,723
Total for GEOLOGICAL SURVEY		1,638,488	268,887	100,604	0	0	0	0	0	0	2,007,980
NATIONAL PARK SERVICE Pass Through NV-DEPT OF CULTURAL AFFAIRS - Historic Preservation Fund Grants-In-Aid - Contract No.: 32- 10-21935(12)	15.904	21,530	0	0	0	0	0	0	0	0	21,530

(AUDIT COMMITTEE 12/01/11) Ref. A-4, Page 138 of 247

CFDA Number	Vumber	UNR	UNLV	DRI	NSC	CSN	GBC	TMCC	WNC	SYSTEM	Total
Research and Development Cluster Direct -National Register of Historic Places	Ster 15.914	0	2,975	0	0	0	0	0	0	0	2,975
Direct -Technical Preservation Services	15.915	20,212	74,544	0	0	0	0	0	0	0	94,756
Pass Through NV-DEPT OF WILDLIFE -Technical Preservation Services - Contract No.: 09-60	15.915	3,204	0	0	0	0	0	0	0	0	3,204
Direct -Outdoor Recreation_Acquisition, Development and Planning	15.916	780	0	0	0	0	0	0	0	0	780
Direct -Rivers, Trails and Conservation Assistance	15.921	140,192	324,317	0	0	0	0	0	0	0	464,510
Direct -National Center for Preservation Technology and	15.923	0	14,710	0	0	0	0	0	0	0	14,710
Direct -Hydropower Recreation Assistance	15.927	23,933	0	0	0	0	0	0	0	0	23,933
Total for NATIONAL PARK SERVICE		209,851	416,546	0	0	0	0	0	0	0	626,397
GREAT BASIN COOPERATIVE ENVIRONMENTAL STUDIES UNIT Direct -Great Basin Cooperative Environmental Studies Unit 15.DAV	TUDIES UN 15.DAV	(T 61,811	0	109,466	0	0	0	0	0	0	171,276
Total for GREAT BASIN COOPERATIVE ENVIRONMENTAL STUDIES UNIT		61,811	0	109,466	0	0	0	0	0	0	171,276
Total for Department of the Interior		5,302,511	2,539,708	2,282,700	0	0	0	0	0	0	10,124,919

(AUDIT COMMITTEE 12/01/11) Ref. A-4, Page 139 of 247

CFDA	CFDA Number	UNR	UNLV	DRI	NSC	CSN	GBC	TMCC	WNC	SYSTEM	Total
Research and Development Cluster	uster										
Department of Justice											
CORRECTIONS PROGRAM OFFICE Pass Through DEPT OF CORRECTIONS -Offender Reentry Program - Contract No.: N/A	y 16.202	0	19,511	0	0	0	0	0	0	0	19,511
Total for CORRECTIONS PROGRAM OFFICE		0	19,511	0	0	0	0	0	0	0	19,511
OFFICE OF JUVENILE JUSTICE AND DELINQUENCY PREVENT Pass Through NATIONAL 4H COUNCIL -Juvenile 16.726 Mentoring Program - Contract No.: 2010-JU-FX-0016	VCY PREVENT 16.726	34,242	0	0	0	0	0	0	0	0	34,242
Total for OFFICE OF JUVENILE JUSTICE AND DELINQUENCY PREVENT		34,242	0	0	0	0	0	0	0	0	34,242
BUREAU OF JUSTICE STATISTICS Direct -State Justice Statistics Program for Statistical Analysis Centers	16.550	0	53,492	0	0	0	0	0	0	0	53,492
Total for BUREAU OF JUSTICE STATISTICS		0	53,492	0	0	0	0	0	0	0	53,492
NATIONAL INSTITUTE OF JUSTICE Direct -National Institute of Justice Research, Evaluation, and Development Project Grants	16.560	0	86,967	0	0	0	0	0	0	0	86,967
Pass Through VERE SOFTWARE -National Institute of Justice Research, Evaluation, and Development Project Grants - Contract No.: OSP 117-6000	16.560	70,360	0	0	0	0	0	0	0	0	70,360
Total for NATIONAL INSTITUTE OF JUSTICE		70,360	86,967	0	0	0	0	0	0	0	157,327

BUREAU OF JUSTICE ASSISTANCE

CFDA	CFDA Number	UNR	UNLV	DRI	NSC	CSN	GBC	TMCC	WNC	SYSTEM	Total
Research and Development Cluster Direct -Edward Byrne Memorial State and Local Law Enforcement Assistance Discretionary Grants Program	<i>uster</i> 16.580	0	11,702	0	0	0	0	0	0	0	11,702
Total for BUREAU OF JUSTICE ASSISTANCE		0	11,702	0	0	0	0	0	0	0	11,702
DOJ Direct -Congressionally Recommended Awards	16.753	0	57,757	0	0	0	0	0	0	0	57,757
Total for DOJ		0	57,757	0	0	0	0	0	0	0	57,757
Total for Department of Justice		104,602	229,428	0	0	0	0	0	0	0	334,030
Department of State											
BUREAU OF EDUCATIONAL AND CULTURAL AFFAIRS: Pass Through COMEXUS -Professional Exchanges_Annual 15 Open Grant - Contract No.: OSP-11201CR	? AIRS 19.415	14,979	0	0	0	0	0	0	0	0	14,979
Pass Through THE NATIONAL ACADEMIES OF SCIENCE -Professional Exchanges_Annual Open Grant - Contract No.: PGA-P210948	19.415	36,095	0	0	0	0	0	0	0	0	36,095
Total for BUREAU OF EDUCATIONAL AND CULTURAL AFFAIRS		51,075	0	0	0	0	0	0	0	0	51,075
Total for Department of State		51,075	0	0	0	0	0	0	0	0	51,075
Department of Transportation CONTRACT - DEPT OF TRANSPORTATION Pass Through Regional Transportation Commission - Contract - Dept of Transportation - Contract No.: 5020-10/11	20.000	0	16,825	0	0	0	0	0	0	0	16,825
Total for CONTRACT - DEPT OF TRANSPORTATION	N	0	16,825	0	0	0	0	0	0	0	16,825

(AUDIT COMMITTEE 12/01/11) Ref. A-4, Page 141 of 247

CFDA	CFDA Number	UNR	UNLV	DRI	NSC	CSN	GBC	TMCC	WNC	SYSTEM	Total
Research and Development Cluster FEDERAL AVIATION ADMINISTRATION Direct -Aviation Research Grants	<i>2</i> 0.108	66,301	0	0	0	0	0	0	0	0	66,301
Total for FEDERAL AVIATION ADMINISTRATION		66,301	0	0	0	0	0	0	0	0	66,301
FEDERAL HIGHWAY ADMINISTRATION Direct -Highway Research and Development Program	20.200	1,534,061	0	0	0	0	0	0	0	0	1,534,061
Pass Through THE NATIONAL ACADEMIES OF SCIENCE -Highway Training and Education - Contract No.: HR 20-07(262)	20.215	51,772	0	0	0	0	0	0	0	0	51,772
Total for FEDERAL HIGHWAY ADMINISTRATION		1,585,833	0	0	0	0	0	0	0	0	1,585,833
FEDERAL MOTOR CARRIER SAFETY P Pass Through CITY OF RENO POLICE DEPARTMENT - National Motor Carrier Safety - Contract No.: 1008010 D	20.218	21,051	0	0	0	0	0	0	0	0	21,051
Total for FEDERAL MOTOR CARRIER SAFETY		21,051	0	0	0	0	0	0	0	0	21,051
DOT Pass Through REGIONAL TRANSPORTATION COMMISSION OF SOUTHERN NEVADA -NHTSA Discretionary Safety Grants - Contract No.: PO 4500095576- 402	20.614	40,968	0	0	0	0	0	0	0	0	40,968
Total for DOT		40,968	0	0	0	0	0	0	0	0	40,968
FEDERAL TRANSIT ADMINISTRATION Pass Through Regional Transportation Commission -Federal Transit_Metropolitan Planning Grants - Contract No.: 11- 132	20.505	0	7,421	0	0	0	0	0	0	0	7,421

(AUDIT COMMITTEE 12/01/11) Ref. A-4, Page 142 of 247

•	CFDA Number	umber	UNR	UNLV	DRI	NSC	CSN	GBC	TMCC	WNC	SYSTEM	Total
	Research and Development Cluster Pass Through Regional Transportation Commission -Federal 20.50 Transit_Metropolitan Planning Grants - Contract No.:	<i>iter</i> 20.505	0	7,590	0	0	0	0	0	0	0	7,590
. (Total for FEDERAL TRANSIT ADMINISTRATION		0	15,011	0	0	0	0	0	0	0	15,011
AUDIT COM	RESEARCH AND SPECIAL PROGRAMS ADMINISTRATION Pass Through OREGON STATE UNIVERSITY -Biobased 20.76 Transportation Research - Contract No.: T0013G-C	20.761	27,175	0	0	0	0	0	0	0	0	27,175
İMITTI	Total for RESEARCH AND SPECIAL PROGRAMS ADMINISTRATION		27,175	0	0	0	0	0	0	0	0	27,175
EE 12/01/11	UNIVERSITY TRANSPORTATION CENTERS PROGRAM Direct -University Transportation Centers Program 20	.M 20.701	0	166,647	0	0	0	0	0	0	0	166,647
Ref.	Total for UNIVERSITY TRANSPORTATION CENTERS PROGRAM		0	166,647	0	0	0	0	0	0	0	166,647
A-4	Total for Department of Transportation	1	1,741,327	198,483	0	0	0	0	0	0	0	1,939,810
, Pa												
ge 143 of 2	CONTRACT - NATIONAL AERONAUTICS AND SPACE ADMIN. Pass Through Innosence, LLC -Contract - National Aeronautics and Space Administration - Contract No.: N/A	43.000	0	7,386	0	0	0	0	0	0	0	7,386
247	Pass Through JET PROPULSION LAB -Contract - National Aeronautics and Space Administration - Contract No.: RSA# 1372132	43.000	0	0	59,974	0	0	0	0	0	0	59,974
. '	Total for CONTRACT - NATIONAL AERONAUTICS AND SPACE ADMIN.		0	7,386	59,974	0	0	0	0	0	0	67,360

NATIONAL AERONAUTICS AND SPACE ADMINISTRATION

CFDA Number	Number	UNR	UNLV	DRI	NSC	CSN	GBC	TMCC	WNC	SYSTEM	Total
Research and Development Cluster Direct -Aerospace Education Services Program	<i>ster</i> 43.001	373,505	557,150	601,161	0	0	0	0	0	1,054,172	2,585,988
Pass Through ARIZONA STATE UNIVERSITY -Aerospace Education Services Program - Contract No.: 10-396	43.001	0	0	49,620	0	0	0	0	0	0	49,620
Pass Through JET PROPULSION LAB -Aerospace Education Services Program - Contract No.: SUB1355990	43.001	65,209	0	0	0	0	0	0	0	0	65,209
Pass Through JET PROPULSION LAB -Aerospace Education Services Program - Contract No.: 1243304	43.001	7,859	0	0	0	0	0	0	0	0	7,859
Pass Through JET PROPULSION LAB -Aerospace Education Services Program - Contract No.: 1331255	43.001	86,422	0	0	0	0	0	0	0	0	86,422
Pass Through JET PROPULSION LAB/CALIFORNIA INSTITUTE OF TECH -Aerospace Education Services Program - Contract No.: 1360550	43.001	0	0	10,723	0	0	0	0	0	0	10,723
Pass Through JET PROPULSION LAB/CALIFORNIA INSTITUTE OF TECH -Aerospace Education Services Program - Contract No.: 1337038	43.001	0	0	63,309	0	0	0	0	0	0	63,309
Pass Through MALIN SPACE SCIENCE SYSTEMS - Aerospace Education Services Program - Contract No.: 06- 0150	43.001	8,042	0	0	0	0	0	0	0	0	8,042
Pass Through Smithsonian Astrophysicl Observatory - Aerospace Education Services Program - Contract No.: TMO-11010X	43.001	0	23,471	0	0	0	0	0	0	0	23,471
Pass Through Smithsonian Astrophysicl Observatory - Aerospace Education Services Program - Contract No.: TMI- 12008X	43.001	0	450	0	0	0	0	0	0	0	450

(AUDIT COMMITTEE 12/01/11) Ref. A-4, Page 144 of 247

CFDA Number	umber	UNR	UNLV	DRI	NSC	CSN	GBC	TMCC	WNC	SYSTEM	Total
Research and Development Cluster Pass Through Smithsonian Astrophysicl Observatory - Aerospace Education Services Program - Contract No.: AR9- 0006X	<i>Ster</i> 43.001	0	41,888	0	0	0	0	0	0	0	41,888
Pass Through Sonoma State Univ -Aerospace Education Services Program - Contract No.: SA105765	43.001	0	18,844	0	0	0	0	0	0	0	18,844
Pass Through Space Telescope Science Inst -Aerospace Education Services Program - Contract No.: HST-AR-12143- 01-A	43.001	0	1,356	0	0	0	0	0	0	0	1,356
Pass Through Space Telescope Science Inst -Aerospace Education Services Program - Contract No.: HST-AR-12150- 01-A	43.001	0	7,720	0	0	0	0	0	0	0	7,720
Pass Through UNAVCO -Aerospace Education Services Program - Contract No.: CA-NNX10AF07A-S1	43.001	76,442	0	0	0	0	0	0	0	0	76,442
Pass Through UNIVERSITY OF CALIFORNIA-SANTA CRUZ -Aerospace Education Services Program - Contract No.: S0182761	43.001	0	0	8,524	0	0	0	0	0	0	8,524
Pass Through JET PROPULSION LAB -Technology Transfer - Contract No.: 1294724	43.002	1,584	0	0	0	0	0	0	0	0	1,584
Total for NATIONAL AERONAUTICS AND SPACE ADMINISTRATION		619,062	088,059	733,338	0	0	0	0	0	1,054,172	3,057,451
Total for National Aeronautics and Space Admin.	n.	619,062	658,266	793,312	0	0	0	0	0	1,054,172	3,124,811
National Science Foundation CONTRACT - NATIONAL SCIENCE FOUNDATION Direct -ARRA-Contract - National Science Foundation	47.000	0	0	4,292	0	0	0	0	0	0	4,292

(AUDIT COMMITTEE 12/01/11) Ref. A-4, Page 145 of 247

CFDA	CFDA Number	UNR	UNLV	DRI	NSC	CSN	GBC	TMCC	WNC	SYSTEM	Total
Research and Development Cluster Pass Through MARRONE BIO INNOVATIONS -Contract 47.00 National Science Foundation - Contract No.: DATED	<i>tster</i> 47.000	0	0	102,863	0	0	0	0	0	0	102,863
Total for CONTRACT - NATIONAL SCIENCE FOUNDATION		0	0	107,155	0	0	0	0	0	0	107,155
NATIONAL SCIENCE FOUNDATION Direct -Engineering Grants	47.041	1,715,358	18,399	0	0	0	0	0	0	0	1,733,757
Pass Through ADVANCED MATERIAL & DEVICES INC - Engineering Grants - Contract No.: AMAD-02-09	47.041	106,277	0	0	0	0	0	0	0	0	106,277
Pass Through ADVANCED MATERIAL & DEVICES INC - DARRA-Engineering Grants - Contract No.: AMAD-01-09	47.041	29,722	0	0	0	0	0	0	0	0	29,722
Dass Through Clemson Univ -Engineering Grants - Contract No.: CMMI-0928744	47.041	0	20,991	0	0	0	0	0	0	0	20,991
Direct -Mathematical and Physical Sciences	47.049	1,007,134	893,437	13,591	0	0	0	0	0	0	1,914,162
Direct -Geosciences	47.050	635,408	458,737	892,766	0	0	0	0	0	0	1,986,911
Pass Through DREXEL UNIVERSITY -Geosciences - Contract No.: SUBAWARD 235435	47.050	0	0	67,102	0	0	0	0	0	0	67,102
Pass Through UNIV OF CALIFORNIA-SAN DIEGO - Geosciences - Contract No.: PO 10302132	47.050	14,796	0	0	0	0	0	0	0	0	14,796

(AUDIT COMMITTEE 12/01/11) Ref. A-4, Page 146 of 247

CFDA	CFDA Number	UNR	UNLV	DRI	NSC	CSN	GBC	TMCC	WNC	SYSTEM	Total
Research and Development Cluster Pass Through UNIV OF CALIFORNIA-SAN DIEGO - 47.05 Geosciences - Contract No.: PO 10306153	<i>tSter</i> 47.050	8,484	0	0	0	0	0	0	0	0	8,484
Pass Through Univ of Illinois -Geosciences - Contract No.: 2010-06582-07	47.050	0	14,887	0	0	0	0	0	0	0	14,887
Pass Through UNIV OF SOUTHERN CALIFORNIA - Geosciences - Contract No.: PO 137403	47.050	264	0	0	0	0	0	0	0	0	264
Pass Through UNIV OF SOUTHERN CALIFORNIA - Geosciences - Contract No.: 137403	47.050	12,172	0	0	0	0	0	0	0	0	12,172
Pass Through UNIVERSITY OF MINNESOTA - Geosciences - Contract No.: A536621615	47.050	0	0	20,318	0	0	0	0	0	0	20,318
Direct -Computer and Information Science and Engineering	47.070	418,182	179,004	0	0	0	0	0	0	0	597,186
Direct -Biological Sciences	47.074	1,297,681	927,072	179,493	0	0	0	0	0	0	2,404,246
Pass Through Brown University -Biological Sciences - Contract No.: IOS-0840950	47.074	0	30,640	0	0	0	0	0	0	0	30,640
Pass Through DARTMOUTH COLLEGE -Biological Sciences - Contract No.: 273/500436.5000.L004	47.074	1,004	0	0	0	0	0	0	0	0	1,004
Pass Through SOUTH DAKOTA STATE UNIVERSITY - Biological Sciences - Contract No.: 3FF054/KAREN SCHLAUC	47.074	203	0	0	0	0	0	0	0	0	203

(AUDIT COMMITTEE 12/01/11) Ref. A-4, Page 147 of 247

CFDA Number	Number	UNR	UNLV	DRI	NSC	CSN	GBC	TMCC	WNC	SYSTEM	Total
Research and Development Cluster Pass Through SOUTH DAKOTA STATE UNIVERSITY - 47.07 Biological Sciences - Contract No.: 3FD054/GRANT CRAMER	Ster 47.074	56,118	0	0	0	0	0	0	0	0	56,118
Pass Through UNIV OF CALIFORNIA-MERCED - Biological Sciences - Contract No.: EAR 0725097	47.074	99,116	0	0	0	0	0	0	0	0	99,116
Pass Through University of Puerto Rico -Biological Sciences - Contract No.: N/A	47.074	0	40,895	0	0	0	0	0	0	0	40,895
Direct -Social, Behavioral, and Economic Sciences	47.075	334,089	40,394	42,098	0	0	0	0	0	0	416,581
Pass Through University of South Carolina -Social, Behavioral, and Economic Sciences - Contract No.: 09-1575	47.075	0	38,053	0	0	0	0	0	0	0	38,053
Direct -Education and Human Resources	47.076	91,333	41,698	84,735	0	0	0	0	0	0	217,766
Pass Through Arizona State University -Education and Human Resources - Contract No.: KMS0019-34-32	47.076	0	2,737	0	0	0	0	0	0	0	2,737
Pass Through Arizona State University -Education and Human Resources - Contract No.: KMS0019-34-31	47.076	0	756	0	0	0	0	0	0	0	756
Pass Through Arizona State University -Education and Human Resources - Contract No.: KMS0019-34-33	47.076	0	2,268	0	0	0	0	0	0	0	2,268
Pass Through Arizona State University -Education and Human Resources - Contract No.: KMS0019-34-34	47.076	0	134	0	0	0	0	0	0	0	134

(AUDIT COMMITTEE 12/01/11) Ref. A-4, Page 148 of 247

CFDA	CFDA Number	UNR	UNLV	DRI	NSC	CSN	GBC	TMCC	WNC	SYSTEM	Total
Research and Development Cluster Pass Through Arizona State University -Education and Human Resources - Contract No.: KMS0019-34-35	<i>LSter</i> 47.076	0	1,274	0	0	0	0	0	0	0	1,274
Pass Through Hunter College -Education and Human Resources - Contract No.: 40A70-A	47.076	0	15,330	0	0	0	0	0	0	0	15,330
Pass Through National Council Science & Environment - Education and Human Resources - Contract No.: N/A	47.076	0	31,365	0	0	0	0	0	0	0	31,365
Direct -Polar Programs	47.078	27,596	49,750	952,696	0	0	0	0	0	0	1,030,042
Pass Through NORTHERN ILLINOIS UNIVERSITY -Polar Programs - Contract No.: PO 80554	47.078	0	0	6,299	0	0	0	0	0	0	6,299
Pass Through UNIVERSITY OF CALIFORNIA-MERCED - Polar Programs - Contract No.: OPP-0336450	47.078	0	0	-45	0	0	0	0	0	0	45
Direct -International Science and Engineering (OISE)	47.079	101,117	193,779	0	0	0	0	0	0	0	294,897
Pass Through OREGON STATE UNIVERSITY - International Science and Engineering (OISE) - Contract No.: S1315A-A	47.079	0	0	14,802	0	0	0	0	0	0	14,802
Pass Through US CIVILIAN RESEARCH & DEVELOPMENT FOUNDATION -International Science and Engineering (OISE) - Contract No.: UZG2-2993-UG-10	47.079	0	0	3,457	0	0	0	0	0	0	3,457
Pass Through US CIVILIAN RESEARCH DEVELOPMENT FOUNDATION -International Science and Engineering (OISE) - Contract No.: UKG2-2957-KV-08	47.079	7,303	0	0	0	0	0	0	0	0	7,303

CFDA	CFDA Number	UNR	UNLV	DRI	NSC	CSN	GBC	TMCC	WNC	SYSTEM	Total
Research and Development Cluster	ıster										
Total for NATIONAL SCIENCE FOUNDATION		5,963,356	3,001,602	2,277,311	0	0	0	0	0	0	11,242,268
NSF Direct -Office of Cyberinfrastructure	47.080	0	992'6	0	0	0	0	0	0	0	9,766
Direct -Office of Experimental Program to Stimulate Competitive Research	47.081	0	0	0	0	0	0	0	0	3,669,354	3,669,354
Direct -ARRA-NSF Recovery Act Research Support	47.082	1,159,947	604,779	1,012,148	0	0	0	0	0	846,406	3,623,280
Pass Through UNIV OF CALIFORNIA-SAN DIEGO - ARRA-NSF Recovery Act Research Support - Contract No.: PO# 10306556-SUB	47.082	18,739	0	0	0	0	0	0	0	0	18,739
Pass Through UNIVERSITY OF UTAH -ARRA-NSF Recovery Act Research Support - Contract No.: 10011463DRI	47.082	0	0	37,655	0	0	0	0	0	0	37,655
Total for NSF		1,178,686	614,545	1,049,802	0	0	0	0	0	4,515,759	7,358,794
Total for National Science Foundation		7,142,042	3,616,147	3,434,268	0	0	0	0	0	4,515,759	18,708,217
Veteran's Administration VETERANS HEALTH ADMINISTRATION Pass Through SIERRA VETERANS RESEARCH -Sharing Specialized Medical Resources - Contract No.: OSP- 11908IV	64.018	72,705	0	0	0	0	0	0	0	0	72,705
Total for VETERANS HEALTH ADMINISTRATION		72,705	0	0	0	0	0	0	0	0	72,705
Total for Veteran's Administration		72,705	0	0	0	0	0	0	0	0	72,705
Environmental Protection Agency											

(AUDIT COMMITTEE 12/01/11) Ref. A-4, Page 150 of 247

CFD.	CFDA Number	UNR	UNLV	DRI	NSC	CSN	GBC	TMCC	WNC	SYSTEM	Total
Research and Development Cluster contract - environmental protection agency has Through Mickey Leland National Urban 66.00 and toxics research center - contract - environmental Protection Agency - Contract No.: Agreement 2/9/10	'uster gency 66.000	0	0	87,490	0	0	0	0	0	0	87,490
Total for CONTRACT - ENVIRONMENTAL PROTECTION AGENCY		0	0	87,490	0	0	0	0	0	0	87,490
D Direct -Congressionally Mandated Projects MW	66.202	32,105	0	0	0	0	0	0	0	0	32,105
Total for EPA		32,105	0	0	0	0	0	0	0	0	32,105
OFFICE OF WATER Pass Through Nevada Division of Environmental Protection - ARRA-Capitalization Grants for Clean Water State Revolving Funds - Contract No.: 10-022	1- 66.458	0	149,642	0	0	0	0	0	0	0	149,642
 Description Pass Through NV DEPT OF ENVIRONMENTAL PROTECTION -Nonpoint Source Implementation Grants - Contract No.: DEP 09-038 	66.460	0	0	11,159	0	0	0	0	0	0	11,159
B Pass Through NV DEPT OF ENVIRONMENTAL P PROTECTION -Nonpoint Source Implementation Grants - C Contract No.: DEP 07-013	66.460	0	0	7	0	0	0	0	0	0	7
b Pass Through WATER RESEARCH FOUNDATION -Water C Quality Cooperative Agreements - Contract No.: PFA 04102	т 66.463 2	64,512	0	0	0	0	0	0	0	0	64,512
Direct -Surveys, Studies, Investigations, Training Demonstrations and Educational Outreach	66.716	0	8,664	0	0	0	0	0	0	0	8,664
Total for OFFICE OF WATER		64,512	158,306	11,158	0	0	0	0	0	0	233,976

OFFICE OF RESEARCH AND DEVELOPMENT

CFDA	CFDA Number	UNR	UNLV	DRI	NSC	CSN	GBC	TMCC	WNC	SYSTEM	Total
Research and Development Cluster Direct -Science To Achieve Results (STAR) Research 66.50	4Ster 66.509	0	0	229,851	0	0	0	0	0	0	229,851
Pass Through UNIV OF CALIFORNIA-BERKELEY - Science To Achieve Results (STAR) Research Program - Contract No.: SA5866-11875	66.509	30,185	0	0	0	0	0	0	0	0	30,185
Total for OFFICE OF RESEARCH AND DEVELOPMENT		30,185	0	229,851	0	0	0	0	0	0	260,037
OFFICE OF ADMINISTRATION Direct -Science To Achieve Results (STAR) Fellowship Program	66.514	5,337	0	0	0	0	0	0	0	0	5,337
Direct -Surveys, Studies, Investigations, Special Purpose Grants	909.99	0	0	56,422	0	0	0	0	0	0	56,422
Total for OFFICE OF ADMINISTRATION		5,337	0	56,422	0	0	0	0	0	0	61,759
Total for Environmental Protection Agency		132,139	158,306	384,922	0	0	0	0	0	0	675,367
Nuclear Regulatory Commission											
Nuclear Regulatory Commission Direct -Education Grant Program	77.006	0	89,991	0	0	0	0	0	0	0	89,991
Direct -Project Grants	77.009	62,481	0	0	0	0	0	0	0	0	62,481
Total for Nuclear Regulatory Commission		62,481	89,991	0	0	0	0	0	0	0	152,473
Total for Nuclear Regulatory Commission		62,481	89,991	0	0	0	0	0	0	0	152,473
Department of Energy											

(AUDIT COMMITTEE 12/01/11) Ref. A-4, Page 152 of 247

CFI	CFDA Number	UNR	UNLV	DRI	NSC	CSN	GBC	TMCC	WNC	SYSTEM	Total
Research and Development Cluster CONTRACT - DEPARTMENT OF ENERGY Direct -Contract - Department of Energy 81.00	Juster 81.000	0	0	5,943,671	0	0	0	0	0	0	5,943,671
Pass Through Argonne National Lab -Contract - Department of Energy - Contract No.: 7F-01041	nt 81.000	0	118,173	0	0	0	0	0	0	0	118,173
Pass Through ARGONNE NATIONAL LABORATORY - Contract - Department of Energy - Contract No.: 0F-34282	81.000	0	0	658,501	0	0	0	0	0	0	658,501
Pass Through Battelle Energy Alliance -Contract - Department of Energy - Contract No.: 110389	81.000	0	17,831	0	0	0	0	0	0	0	17,831
Pass Through Battelle Energy Alliance -Contract - Department of Energy - Contract No.: 115276	81.000	0	24,912	0	0	0	0	0	0	0	24,912
Pass Through Battelle Energy Alliance -Contract - Department of Energy - Contract No.: 78440-01	81.000	0	104,590	0	0	0	0	0	0	0	104,590
Pass Through Battelle Energy Alliance -Contract -	81.000	0	26,906	0	0	0	0	0	0	0	26,906
Pass Through Battelle Energy Alliance -Contract -	81.000	0	181,609	0	0	0	0	0	0	0	181,609
Pass Through Battelle Energy Alliance -Contract - Department of Energy - Contract No.: 95164	81.000	0	161,583	0	0	0	0	0	0	0	161,583

(AUDIT COMMITTEE 12/01/11) Ref. A-4, Page 153 of 247

	CFDA Number	UNR	UNLV	DRI	NSC	CSN	GBC	TMCC	WNC	SYSTEM	Total
Research and Development Cluster Pass Through Battelle Energy Alliance -Contract Department of Energy - Contract No.: 105844	ent Cluster 81.000	0	22,076	0	0	0	0	0	0	0	22,076
Pass Through Battelle Energy Alliance -Contract - Department of Energy - Contract No.: 10894	81.000	0	13,326	0	0	0	0	0	0	0	13,326
Pass Through Battelle Energy Alliance -Contract - Department of Energy - Contract No.: 0089707	81.000	0	221,169	0	0	0	0	0	0	0	221,169
Pass Through Battelle Energy Alliance -Contract - Department of Energy - Contract No.: 108493	81.000	0	59,195	0	0	0	0	0	0	0	59,195
Pass Through Battelle Energy Alliance -Contract - Department of Energy - Contract No.: 00097422	81.000	0	26,323	0	0	0	0	0	0	0	26,323
Pass Through Battelle Energy Alliance -Contract - Department of Energy - Contract No.: 00097330	81.000	0	38,599	0	0	0	0	0	0	0	38,599
Department of Energy - Contract - Contract - Department of Energy - Contract No.: 00091998	81.000	0	135,670	0	0	0	0	0	0	0	135,670
Pass Through Battelle Energy Alliance -Contract - Department of Energy - Contract No.: 00114815	81.000	0	110,035	0	0	0	0	0	0	0	110,035
Pass Through Battelle Energy Alliance -Contract - Department of Energy - Contract No.: 0081547	81.000	0	69,607	0	0	0	0	0	0	0	69,607
Pass Through Battelle Energy Alliance -Contract - Department of Energy - Contract No.: 0089445	81.000	0	245,451	0	0	0	0	0	0	0	245,451

(AUDIT COMMITTEE 12/01/11) Ref. A-4, Page 154 of 247

CFDA	CFDA Number	UNR	UNLV	DRI	NSC	CSN	GBC	TMCC	WNC	SYSTEM	Total
Research and Development Cluster Pass Through Battelle Energy Alliance -Contract - 81.00 Department of Energy - Contract No.: 00101691	<i>ISter</i> 81.000	0	269,769	0	0	0	0	0	0	0	269,769
Pass Through Battelle Energy Alliance -Contract - Department of Energy - Contract No.: 0094935	81.000	0	36,704	0	0	0	0	0	0	0	36,704
Pass Through Battelle Energy Alliance -Contract - Department of Energy - Contract No.: 104018	81.000	0	95,150	0	0	0	0	0	0	0	95,150
Pass Through Battelle Energy Alliance -Contract - Department of Energy - Contract No.: 00090711	81.000	0	88,834	0	0	0	0	0	0	0	88,834
Pass Through Berkley National Lab -Contract - Department of Energy - Contract No.: 6830152	81.000	0	79,795	0	0	0	0	0	0	0	561,61
Pass Through General Atomics -Contract - Department of Energy - Contract No.: 45000024893	81.000	0	17,587	0	0	0	0	0	0	0	17,587
Pass Through General Atomics -Contract - Department of Energy - Contract No.: PO 4500018722	81.000	0	908	0	0	0	0	0	0	0	908
Pass Through Lawrence Livermore National Lab -Contract - Department of Energy - Contract No.: B591215	81.000	0	48,888	0	0	0	0	0	0	0	48,888
Pass Through LAWRENCE LIVERMORE NATIONAL LAB -Contract - Department of Energy - Contract No.: B- 589140	81.000	0	0	19,380	0	0	0	0	0	0	19,380
Pass Through LAWRENCE LIVERMORE NATIONAL LAB -Contract - Department of Energy - Contract No.: B- 593643	81.000	0	0	75,020	0	0	0	0	0	0	75,020

ឌី០ ឌី០ ឌី០ ឌី៦ ឌី២ ឌី២ ឌី០ (AUDIT COMMITTEE 12/01/11) Ref. A-4, Page 155 of 247

CFD	CFDA Number	UNR	UNLV	DRI	NSC	CSN	GBC	TMCC	WNC	SYSTEM	Total
Research and Development Cluster Pass Through Los Alamos National Lab -Contract - 81.00 Department of Energy - Contract No.: 143341-1	$luster \atop rac{81.000}{}$	0	2,754	0	0	0	0	0	0	0	2,754
Pass Through Los Alamos National Security -Contract - Department of Energy - Contract No.: 81840-001-10	81.000	0	28,496	0	0	0	0	0	0	0	28,496
Pass Through Los Alamos National Security -Contract - Department of Energy - Contract No.: 76399-001-09	81.000	0	58,582	0	0	0	0	0	0	0	58,582
Pass Through Los Alamos National Security -Contract - Department of Energy - Contract No.: 81149-001-10	81.000	0	94,495	0	0	0	0	0	0	0	94,495
Pass Through National Renewable Energy Lab -Contract - Department of Energy - Contract No.: NFH-8-88502-01	81.000	0	151,583	0	0	0	0	0	0	0	151,583
Pass Through National Renewable Energy Lab -Contract - Department of Energy - Contract No.: AXL-9-88336-01	81.000	0	131,205	0	0	0	0	0	0	0	131,205
Pass Through National Renewable Energy Lab -Contract - Department of Energy - Contract No.: NAX-0-66014-07	81.000	0	107,600	0	0	0	0	0	0	0	107,600
Pass Through NATIONAL RENEWABLE ENERGY LABORATORY -Contract - Department of Energy - Contract No.: NAX-9-66014-04	81.000	0	35,559	0	0	0	0	0	0	0	35,559
Pass Through NATIONAL RENEWABLE ENERGY LABORATORY -Contract - Department of Energy - Contract No.: NAX-9-66014-02	81.000	0	0	-11,264	0	0	0	0	0	0	-11,264
Pass Through NATIONAL RENEWABLE ENERGY LABORATORY -Contract - Department of Energy - Contract No.: A99167X	81.000	0	0	131,074	0	0	0	0	0	0	131,074

ជ និជ និជ និជ និជ និជ និជ និជ (AUDIT COMMITTEE 12/01/11) Ref. A-4, Page 156 of 247

CFD	CFDA Number	UNR	UNLV	DRI	NSC	CSN	GBC	TMCC	WNC	SYSTEM	Total
Research and Development Cluster Pass Through NATIONAL RENEWABLE ENERGY LABORATORY - Contract - Department of Energy - Contract No.: AXH-0-40459-01	<i>Iuster</i> 81.000	0	0	356,713	0	0	0	0	0	0	356,713
Pass Through NATIONAL RENEWABLE ENERGY LABORATORY - Contract - Department of Energy - Contract No.: AXL-9-99200-01	81.000	0	0	260,779	0	0	0	0	0	0	260,779
Pass Through NATIONAL RENEWABLE ENERGY LABORATORY - Contract - Department of Energy - Contract No.: B99034X	81.000	0	0	16,596	0	0	0	0	0	0	16,596
Pass Through NATIONAL RENEWABLE ENERGY LABORATORY - Contract - Department of Energy - Contract No.: 799183MO	81.000	0	0	868-	0	0	0	0	0	0	868-
Pass Through National Security Technology -Contract - Department of Energy - Contract No.: 108517	81.000	0	11,776	0	0	0	0	0	0	0	11,776
Pass Through National Security Technology -Contract - Department of Energy - Contract No.: 104777	81.000	0	368,540	0	0	0	0	0	0	0	368,540
Pass Through NYE COUNTY -Contract - Department of Energy - Contract No.: DR108-01	81.000	0	0	5,088	0	0	0	0	0	0	5,088
Pass Through Oak Ridge National Lab -Contract - Department of Energy - Contract No.: 4000087321	81.000	0	12,607	0	0	0	0	0	0	0	12,607
Pass Through Pacific Northwest Lab -Contract - Department of Energy - Contract No.: 131841	ent 81.000	0	102,568	0	0	0	0	0	0	0	102,568
Pass Through Pacific Northwest Lab -Contract - Department of Energy - Contract No.: 143298	ent 81.000	0	17,302	0	0	0	0	0	0	0	17,302

(AUDIT COMMITTEE 12/01/11) Ref. A-4, Page 157 of 247

CFDA	CFDA Number	UNR	UNLV	DRI	NSC	CSN	GBC	TMCC	WNC	SYSTEM	Total
Research and Development Cluster Pass Through PACIFIC NORTHWEST NATIONAL LABORATORY - Contract - Department of Energy - Contract No.: 137057	и <i>Ster</i> 81.000	0	0	15,612	0	0	0	0	0	0	15,612
Pass Through S. M. STOLLER -Contract - Department of Energy - Contract No.: PO 0000003357	81.000	0	0	198,406	0	0	0	0	0	0	198,406
Pass Through Sandia -Contract - Department of Energy - Contract No.: 992596	81.000	0	0	0	0	0	0	0	0	0	0
Pass Through Sandia -Contract - Department of Energy - Contract No.: 705280	81.000	0	100,314	0	0	0	0	0	0	0	100,314
Pass Through Sandia -Contract - Department of Energy - Contract No.: 638220	81.000	0	83,690	0	0	0	0	0	0	0	83,690
Pass Through Sandia -Contract - Department of Energy - Contract No.: 1092595	81.000	0	51,436	0	0	0	0	0	0	0	51,436
Pass Through UNIVERSITY OF WISCONSIN -Contract - Department of Energy - Contract No.: 205K413	81.000	0	0	40,834	0	0	0	0	0	0	40,834
Pass Through UNLV Research Foundation -Contract - Department of Energy - Contract No.: RF-06-RCL-001	81.000	0	8,693	0	0	0	0	0	0	0	8,693
Total for CONTRACT - DEPARTMENT OF ENERGY		0	3,581,787	7,709,512	0	0	0	0	0	0	11,291,299
DEPARTMENT OF ENERGY Direct -Inventions and Innovations	81.036	193,415	0	0	0	0	0	0	0	0	193,415

(AUDIT COMMITTEE 12/01/11) Ref. A-4, Page 158 of 247

CFD	CFDA Number	UNR	UNLV	DRI	NSC	CSN	GBC	TMCC	WNC	SYSTEM	Total
Research and Development Cluster Pass Through NV State Energy 0ffice -State Energy 81.04 Program - Contract No.: DE-EE004471	<i>Iuster</i> 81.041	0	36,210	0	0	0	0	0	0	0	36,210
Direct -Office of Science Financial Assistance Program	81.049	3,219,301	821,198	567,691	0	0	0	0	0	208,586	4,816,776
Direct -ARRA-Office of Science Financial Assistance Program	81.049	160,766	0	0	0	0	0	0	0	0	160,766
Pass Through INL-BATTELLE ENERGY ALLIANCE - Office of Science Financial Assistance Program - Contract No.: 00089911	81.049	139,147	0	0	0	0	0	0	0	0	139,147
Pass Through INL-BATTELLE ENERGY ALLIANCE - Office of Science Financial Assistance Program - Contract No.: 00102514	81.049	63,850	0	0	0	0	0	0	0	0	63,850
Pass Through LAWRENCE LIVERMORE LAB-Office of Science Financial Assistance Program - Contract No.: B594352	f 81.049	24,124	0	0	0	0	0	0	0	0	24,124
Pass Through LOS ALAMOS NATIONAL LAB -Office of Science Financial Assistance Program - Contract No.: 83998-001-10	f 81.049 98-	52,571	0	0	0	0	0	0	0	0	52,571
Pass Through MICHIGAN TECH UNIVERSITY -Office of Science Financial Assistance Program - Contract No.: 950413Z2	of 81.049	16,347	0	0	0	0	0	0	0	0	16,347
Pass Through NATL SECURITY TECHNOLOGIES -Office of Science Financial Assistance Program - Contract No.: 104778/TO# 3	се 81.049	57,001	0	0	0	0	0	0	0	0	57,001
Pass Through NATL SECURITY TECHNOLOGIES -Office of Science Financial Assistance Program - Contract No.: 104778/TO# 2	ce 81.049	27,459	0	0	0	0	0	0	0	0	27,459

CFDA Number	Vumber	UNR	UNLV	DRI	NSC	CSN	GBC	TMCC	WNC	SYSTEM	Total
Research and Development Cluster Pass Through NEI CORPORATION -Office of Science 81.04 Financial Assistance Program - Contract No.: NEI-08-01	Ster 81.049	47,538	0	0	0	0	0	0	0	0	47,538
Pass Through PACIFIC NORTHWEST LAB -Office of Science Financial Assistance Program - Contract No.: 113753	81.049	16,592	0	0	0	0	0	0	0	0	16,592
Pass Through Research Foundation of CUNY -Office of Science Financial Assistance Program - Contract No.: 47824-00-01	81.049	0	69,715	0	0	0	0	0	0	0	69,715
Pass Through SANDIA NATIONAL LAB -Office of Science Financial Assistance Program - Contract No.: 723978	81.049	93,406	0	0	0	0	0	0	0	0	93,406
Pass Through SM STOLLER CORP -Office of Science Financial Assistance Program - Contract No.: SMS-UNR- 4101	81.049	2,825	0	0	0	0	0	0	0	0	2,825
Pass Through STREAMLINE AUTOMATION LLC -Office of Science Financial Assistance Program - Contract No.: OSP-1011057	81.049	856	0	0	0	0	0	0	0	0	856
Pass Through UNIV OF CALIFORNIA-SAN DIEGO - Office of Science Financial Assistance Program - Contract No.: PO 10302989-SUB	81.049	47,804	0	0	0	0	0	0	0	0	47,804
Pass Through UNIVERSITY OF MICHIGAN -Office of Science Financial Assistance Program - Contract No.: 3000716702	81.049	5,784	0	0	0	0	0	0	0	0	5,784
Pass Through UNIVERSITY OF ROCHESTER -Office of Science Financial Assistance Program - Contract No.: PO#415022-G	81.049	59,640	0	0	0	0	0	0	0	0	59,640
Pass Through UNIVERSITY OF ROCHESTER -Office of Science Financial Assistance Program - Contract No.: 414092-G	81.049	100,200	0	0	0	0	0	0	0	0	100,200

(AUDIT COMMITTEE 12/01/11) Ref. A-4, Page 160 of 247

O	CFDA Number	r UNR	UNLV	DRI	NSC	CSN	GBC	TMCC	WNC	SYSTEM	Total
Research and Development Cluster Direct -Nuclear Waste Disposal Siting	' Cluster 81.065	0	79,840	0	0	0	0	0	0	0	79,840
Direct -Conservation Research and Development	81.086	0	0	279,790	0	0	0	0	0	0	279,790
Pass Through General Motors -Conservation Research and Development - Contract No.: TCS31944	and 81.086	9	152,807	0	0	0	0	0	0	0	152,807
Direct -ARRA-Renewable Energy Research and Development	81.087	7 619,912	0	0	0	0	0	0	0	0	619,912
Direct -Renewable Energy Research and Development	1 81.087	7 1,270,194	1,326,182	3,059,367	0	0	0	0	0	0	5,655,742
Pass Through ALLIANCE SUSTAINABLE ENRGY - Renewable Energy Research and Development - Contract No.: NAX-8-66014-03	81.087	7 21,910	0	0	0	0	0	0	0	0	21,910
Pass Through ALTAROCK ENERGY INC -ARRA-Renewable Energy Research and Development - Contract No.: 10-002-1	81.087	7 12	0	0	0	0	0	0	0	0	12
Pass Through ALTAROCK ENERGY INC -ARRA- Renewable Energy Research and Development - Contract No.: OSP-11411GP	81.087	7 78,337	0	0	0	0	0	0	0	0	78,337
Pass Through ARIZONA GEOLOGICAL SURVEY -ARRA-Renewable Energy Research and Development - Contract No.: NV-EE0002850	ARRA- 81.087	7 76,474	0	0	0	0	0	0	0	0	76,474
Pass Through BOISE STATE UNIVERSITY -ARRA-Renewable Energy Research and Development - Contract No.: 014G106215-C	81.087	7 81,257	0	0	0	0	0	0	0	0	81,257

(AUDIT COMMITTEE 12/01/11) Ref. A-4, Page 161 of 247

CFD	CFDA Number	UNR	UNLV	DRI	NSC	CSN	GBC	TMCC	WNC	SYSTEM	Total
Research and Development Cluster Pass Through GAS TECHNOLOGY INSTITUTE - 81.08 Renewable Energy Research and Development - Contract No.: S00000028	<i>luster</i> 81.087	0	0	102,055	0	0	0	0	0	0	102,055
Pass Through MIDWEST RESEARCH INST-NREL - Renewable Energy Research and Development - Contract No.: NAX-9-66014-05	81.087	56,581	0	0	0	0	0	0	0	0	56,581
Pass Through MIDWEST RESEARCH INST-NREL - Renewable Energy Research and Development - Contract No.: NAX-9-66014-06	81.087	85,789	0	0	0	0	0	0	0	0	85,789
Pass Through MIDWEST RESEARCH INST-NREL - Renewable Energy Research and Development - Contract No.: NXL-9-88328-01	81.087	165,738	0	0	0	0	0	0	0	0	165,738
Pass Through Nye County -Renewable Energy Research and Development - Contract No.: N/A	d 81.087	0	296,489	0	0	0	0	0	0	0	296,489
Pass Through PYRAMID LAKE PAIUTE TRIBE -ARRA-Renewable Energy Research and Development - Contract No.: DATED 6/17/10	81.087	0	0	312,855	0	0	0	0	0	0	312,855
Pass Through PYRAMID LAKE PAIUTE TRIBE -ARRA-Renewable Energy Research and Development - Contract No.: 1005064	81.087	420,678	0	0	0	0	0	0	0	0	420,678
Pass Through SANDIA NATIONAL LAB -Renewable Energy Research and Development - Contract No.: 681371	81.087	9,687	0	0	0	0	0	0	0	0	9,687
Pass Through University of Toledo -Renewable Energy Research and Development - Contract No.: N/A	81.087	0	26,675	0	0	0	0	0	0	0	26,675
Pass Through UNLV Research Foundation -Renewable Energy Research and Development - Contract No.: RF-06- FCAST-001	81.087	0	38,094	0	0	0	0	0	0	0	38,094

(AUDIT COMMITTEE 12/01/11) Ref. A-4, Page 162 of 247

CFI	CFDA Number	UNR	UNLV	DRI	NSC	CSN	GBC	TMCC	WNC	SYSTEM	Total
Research and Development Cluster Pass Through UNLV Research Foundation -Renewable 81.08 Energy Research and Development - Contract No.: RF-06- ESN2-001	Tuster 81.087	0	1,421	0	0	0	0	0	0	0	1,421
Pass Through UNLV Research Foundation -Renewable Energy Research and Development - Contract No.: RF-05- SHGR-004	81.087	0	132,143	0	0	0	0	0	0	0	132,143
Pass Through US GEOTHERMAL INC -Renewable Energy Research and Development - Contract No.: 2010-NBMG	33 81.087	58,835	0	0	0	0	0	0	0	0	58,835
Direct -Fossil Energy Research and Development	81.089	393,049	0	0	0	0	0	0	0	0	393,049
Pass Through MIT -Fossil Energy Research and Development - Contract No.: \$710002487	81.089	0	009'69	0	0	0	0	0	0	0	09,600
Pass Through RENEWABLE ENERGY INSTITUTE INTERNATIONAL -ARRA-Fossil Energy Research and Development - Contract No.: NETL-2558-02	81.089	0	0	19,589	0	0	0	0	0	0	19,589
Direct -Office of Environmental Cleanup and Acceleration	n 81.104	331,153	0	0	0	0	0	0	0	0	331,153
Pass Through BOSTON UNIVERSITY -Epidemiology and Other Health Studies Financial Assistance Program - Contract No.: 2411-7	d 81.108	120,567	0	0	0	0	0	0	0	0	120,567
Direct -Stewardship Science Grant Program	81.112	132,759	171,195	0	0	0	0	0	0	0	303,954
Pass Through LAWRENCE LIVERMORE LAB - Stewardship Science Grant Program - Contract No.: B588626	81.112	56,137	0	0	0	0	0	0	0	0	56,137

호표 등 호텔 등 호텔 등 호텔 등 호텔 (AUDIT COMMITTEE 12/01/11) Ref. A-4, Page 163 of 247

CFDA	CFDA Number	UNR	UNLV	DRI	NSC	CSN	GBC	TMCC	WNC	SYSTEM	Total
Research and Development Cluster Pass Through NYE COUNTY -Stewardship Science Grant 81.11 Program - Contract No.: CONTRACT 09-025	<i>Ster</i> 81.112	0	0	23,073	0	0	0	0	0	0	23,073
Pass Through SANDIA NATIONAL LAB -Stewardship Science Grant Program - Contract No.: PO 939165	81.112	27,699	0	0	0	0	0	0	0	0	27,699
Direct -Defense Nuclear Nonproliferation Research	81.113	4,168,242	0	0	0	0	0	0	0	0	4,168,242
Pass Through UNLV Research Foundation -Defense Nuclear Nonproliferation Research - Contract No.: RF-07-ISS-001	81.113	0	203,300	0	0	0	0	0	0	0	203,300
Pass Through UNLV Research Foundation -Defense Nuclear Nonproliferation Research - Contract No.: RF-06-OATS-001	81.113	0	523	0	0	0	0	0	0	0	523
Direct -Dept of Energy -Sandia App. Physics	81.115	0	3,112,378	0	0	0	0	0	0	0	3,112,378
Direct -Energy Efficiency and Renewable Energy Information Dissemination, Outreach, Training and Technical Analysis/Assistance	81.117	168,019	0	0	0	0	0	0	0	0	168,019
Pass Through NEVADA POWER -ARRA-Energy Efficiency and Renewable Energy Information Dissemination, Outreach, Training and Technical	81.117	86,653	0	0	0	0	0	0	0	0	86,653
Analysis/Assistance - Contract No.: POS 3013619/1024090 Direct -Nuclear Energy Research, Development and Demonstration	81.121	399,952	1,646,372	0	0	0	0	0	0	0	2,046,324
Direct -ARRA-Electricity Delivery and Energy Reliability, Research, Development and Analysis	81.122	0	300,435	0	0	0	0	0	0	0	300,435

(AUDIT COMMITTEE 12/01/11) Ref. A-4, Page 164 of 247

CFDA Number	NO	R UNLV	DRI	NSC	CSN	GBC	TMCC	WNC	SYSTEM	Total
Research and Development Cluster Direct-Electricity Delivery and Energy Reliability, 81.122 Research, Development and Analysis	2	0 360,281	0	0	0	0	0	0	0	360,281
Direct -Predictive Science Academic Alliance Program 81.124		0 0	593,421	0	0	0	0	0	0	593,421
Pass Through City of Las Vegas -ARRA-Energy Efficiency 81.128 and Conservation Block Grant Program - Contract No.: N/A		0 32,198	0	0	0	0	0	0	0	32,198
Total for DEPARTMENT OF ENERGY	13,158,259	8,877,056	4,957,840	0	0	0	0	0	208,586	27,201,741
Total for Department of Energy	13,158,259	12,458,843	12,667,352	0	0	0	0	0	208,586	38,493,041
Department of Education										
OFFICE OF SPECIAL EDUCATION & REHABILITATIVE SVCE Direct -Special Education_Personnel Preparation to Improve 84.325 Services and Results for Children with Disabilities		0 105,427	0	0	0	0	0	0	0	105,427
Total for OFFICE OF SPECIAL EDUCATION & REHABILITATIVE SVCE		0 105,427	0	0	0	0	0	0	0	105,427
OFFICE OF POSTSECONDARY EDUCATION Direct -Business and International Education Projects 84.153		0 42,014	0	0	0	0	0	0	0	42,014
Total for OFFICE OF POSTSECONDARY EDUCATION		0 42,014	0	0	0	0	0	0	0	42,014
OFFICE OF ELEMENTARY AND SECONDARY EDUCATION Pass Through WASHOE COUNTY SCHOOL DISTRICT- 84.310 NV -Parental Assistance Centers - Contract No.: 115750	N 10 10,000	0	0	0	0	0	0	0	0	10,000

(AUDIT COMMITTEE 12/01/11) Ref. A-4, Page 165 of 247

CFDA	CFDA Number	UNR	UNLV	DRI	NSC	CSN	GBC	TMCC	WNC	SYSTEM	Total
Research and Development Cluster Pass Through WASHOE COUNTY SCHOOL DISTRICT-84.31 NV -Parental Assistance Centers - Contract No.: PO 117328	<i>ISter</i> 84.310	6,779	0	0	0	0	0	0	0	0	6,779
Pass Through WASHOE COUNTY SCHOOL DISTRICT-NV -Parental Assistance Centers - Contract No.: R118048	84.310	20,565	0	0	0	0	0	0	0	0	20,565
Pass Through Clark County School District -Mathematics and Science Partnerships - Contract No.: N/A	84.366	0	40,405	0	0	0	0	0	0	0	40,405
Pass Through WASHOE COUNTY SCHOOL DISTRICT- NV -Improving Teacher Quality State Grants - Contract No.:	84.367	52,656	0	0	0	0	0	0	0	0	52,656
Pass Through WASHOE COUNTY SCHOOL DISTRICT- NV -Improving Teacher Quality State Grants - Contract No.: OSP-12208BL	84.367	11,555	0	0	0	0	0	0	0	0	11,555
Total for OFFICE OF ELEMENTARY AND SECONDARY EDUCATION		101,556	40,405	0	0	0	0	0	0	0	141,961
► Total for Department of Education		101,556	187,845	0	0	0	0	0	0	0	289,401
Health and Human Services											
Pass Through Clark County -Contract - Health and Human Services - Contract No.: 4800002749-016	93.000	0	11,535	0	0	0	0	0	0	0	11,535
Pass Through Clark County District Attorney's Office - Contract - Health and Human Services - Contract No.: 4800002748-016	93.000	0	10,279	0	0	0	0	0	0	0	10,279
Pass Through Nevada Department of Health & Human Services -Contract - Health and Human Services - Contract No.: HD-10016	93.000	0	4,351	0	0	0	0	0	0	0	4,351

(AUDIT COMMITTEE 12/01/11) Ref. A-4, Page 166 of 247

	CFDA Number		UNR	UNLV	DRI	NSC	CSN	GBC	TMCC	WNC	SYSTEM	Total
Research and Development Cluster Pass Through Nevada Department of Health & Human Services - Contract - Health and Human Services - Contract No.: HD-10019	int Cluster unan 93.000 Contract	. 00	0	48,223	0	0	0	0	0	0	0	48,223
SERVICES	IAN		0	74,387	0	0	0	0	0	0	0	74,387
ADMINISTRATION ON AGING Pass Through NV-DEPT OF HEALTH AND HUMAN SERVICES -Special Programs for the Aging_Title IV_and Title II_Discretionary Projects - Contract No.: 16-007-92-	MAN 93.048 2 IV_and 007-92-	88	37	0	0	0	0	0	0	0	0	37
Total for ADMINISTRATION ON AGING			37	0	0	0	0	0	0	0	0	37
SUBSTANCE ABUSE AND MENTAL HEALTH SERVICES ADMIN Pass Through NV-DEPT OF HEALTH AND HUMAN SERVICES -Substance Abuse and Mental Health Services_Projects of Regional and National Significance - Contract No.: OSP-1510677	TH SERVICES ADN MAN 93.243 ïcance -	DMIN. 43 75,95	954	0	0	0	0	0	0	0	0	75,954
D Pass Through Nevada Division of Child & Family Services - Block Grants for Community Mental Health Services - Contract No.: MHBG 3145/15-SF09038	Services - 93.958 ces -	88	0	3,787	0	0	0	0	0	0	0	3,787
Total for SUBSTANCE ABUSE AND MENTAL HEALTH SERVICES ADMIN.	AL HEALTH	75,	75,954	3,787	0	0	0	0	0	0	0	79,741
HHS Direct -ARRA-Training in Primary Care Medicine and Dentistry	s and 93.403	03	0	85,546	0	0	0	0	0	0	0	85,546
Total for HHS			0	85,546	0	0	0	0	0	0	0	85,546
NATIONAL INSTITUTES OF HEALTH Pass Through Medical University of South Carolina - Biological Response to Environmental Health Hazards - Contract No.: MUSC09-098	na - 93.113 zards -	13	0	12,496	0	0	0	0	0	0	0	12,496

(AUDIT COMMITTEE 12/01/11) Ref. A-4, Page 167 of 247

CFDA	CFDA Number	UNR	UNLV	DRI	NSC	CSN	GBC	TMCC	WNC	SYSTEM	Total
Research and Development Cluster Direct -Research and Training in Complementary and Alternative Medicine	<i>tster</i> 93.213	45,777	0	0	0	0	0	0	0	0	45,777
Direct -Mental Health Research Grants	93.242	40,558	98,559	0	0	0	0	0	0	0	139,117
Direct -Alcohol Research Programs	93.273	8,580	0	0	0	0	0	0	0	0	8,580
Direct -Drug Abuse and Addiction Research Programs	93.279	0	112,251	0	0	0	0	0	0	0	112,251
Pass Through Medical University of South Carolina -Drug Abuse and Addiction Research Programs - Contract No.:	93.279	0	20,738	0	0	0	0	0	0	0	20,738
Direct -Mental Health National Research Service Awards for Research Training	93.282	520,741	0	0	0	0	0	0	0	0	520,741
Direct -Nursing Research	93.361	73,530	0	0	0	0	0	0	0	0	73,530
Pass Through UNIV OF CALIFORNIA-SAN FRANCISCO - Nursing Research - Contract No.: 5572SC	93.361	93,364	0	0	0	0	0	0	0	0	93,364
Direct -National Center for Research Resources	93.389	4,262,397	0	0	0	0	0	0	0	0	4,262,397
Direct -Cancer Cause and Prevention Research	93.393	302,236	0	0	0	0	0	0	0	0	302,236

(AUDIT COMMITTEE 12/01/11) Ref. A-4, Page 168 of 247

CFDA	CFDA Number	UNR	UNLV	DRI	NSC	CSN	GBC	TMCC	WNC	SYSTEM	Total
Research and Development Cluster Pass Through UNIV OF N CAROLINA -Cancer Cause and 93.39 Prevention Research - Contract No.: 5-51116	<i>tSter</i> 93.393	963	0	0	0	0	0	0	0	0	963
Pass Through UNIV OF CALIFORNIA-DAVIS -Cancer Biology Research - Contract No.: 200911216-01	93.396	57,825	0	0	0	0	0	0	0	0	57,825
Direct -Cancer Research Manpower	93.398	509,862	0	0	0	0	0	0	0	0	509,862
Direct -ARRA-Trans-NIH Recovery Act Research Support	93.701	1,486,497	110,523	0	0	0	0	0	0	0	1,597,020
Direct -Heart and Vascular Diseases Research	93.837	1,032,614	0	0	0	0	0	0	0	0	1,032,614
Pass Through MAYO CLINIC -Heart and Vascular Diseases Research - Contract No.: 5P01HL076611-05	93.837	16,537	0	0	0	0	0	0	0	0	16,537
Pass Through University of Kentucky -Heart and Vascular Diseases Research - Contract No.: 3048093000-07-408	93.837	0	7,372	0	0	0	0	0	0	0	7,372
Direct -Blood Diseases and Resources Research	93.839	614,426	0	0	0	0	0	0	0	0	614,426
Pass Through MED COLLEGE OF WISC -Blood Diseases and Resources Research - Contract No.: OSP-15353DM	93.839	27,325	0	0	0	0	0	0	0	0	27,325
Pass Through QUALITY BIOLOGICAL IN -Blood Diseases and Resources Research - Contract No.: CK# 029045	93.839	57,882	0	0	0	0	0	0	0	0	57,882

(AUDIT COMMITTEE 12/01/11) Ref. A-4, Page 169 of 247

CFDA	CFDA Number	UNR	UNLV	DRI	NSC	CSN	GBC	TMCC	WNC	SYSTEM	Total
Research and Development Cluster Direct -Arthritis, Musculoskeletal and Skin Diseases 83.84	<i>ISter</i> 93.846	447,020	0	0	0	0	0	0	0	0	447,020
Pass Through PROTHELIA, INC -Arthritis, Musculoskeletal and Skin Diseases Research - Contract No.: OSP-11914HX	93.846	12,216	0	0	0	0	0	0	0	0	12,216
Direct -Diabetes, Endocrinology and Metabolism Research	93.847	2,732,293	178,282	0	0	0	0	0	0	0	2,910,575
Pass Through MAYO CLINIC -Diabetes, Endocrinology and Metabolism Research - Contract No.: 5R01DK058185-09	93.847	16,302	0	0	0	0	0	0	0	0	16,302
Pass Through University of Texas Health Science Ctr - Diabetes, Endocrinology and Metabolism Research - Contract No.: 131549/130504	93.847	0	12,198	0	0	0	0	0	0	0	12,198
Direct -Extramural Research Programs in the Neurosciences and Neurological Disorders	93.853	549,295	0	0	0	0	0	0	0	0	549,295
Pass Through UNIV OF LOUISVILLE -Extramural Research Programs in the Neurosciences and Neurological Disorders - Contract No.: ULRF 04-0904B	93.853	34,425	0	0	0	0	0	0	0	0	34,425
Direct -Allergy, Immunology and Transplantation Research	93.855	1,163,117	172,933	0	0	0	0	0	0	0	1,336,049
Pass Through UNIV OF CALIFORNIA-IRVINE -Allergy, Immunology and Transplantation Research - Contract No.: 2009-2159	93.855	273,208	0	0	0	0	0	0	0	0	273,208
Pass Through WHITTEMORE PETERSON INSTITUTE - Allergy, Immunology and Transplantation Research - Contract No.: PRIME-R01AI078234-02	93.855	26,083	0	0	0	0	0	0	0	0	26,083

(AUDIT COMMITTEE 12/01/11) Ref. A-4, Page 170 of 247

CFDA	CFDA Number	UNR	UNLV	DRI	NSC	CSN	GBC	TMCC	WNC	SYSTEM	Total
Research and Development Cluster Direct -Microbiology and Infectious Diseases Research 93.85	l ster 93.856	244,451	0	0	0	0	0	0	0	0	244,451
Direct -Biomedical Research and Research Training	93.859	116,460	219,188	0	0	0	0	0	0	0	335,647
Pass Through WASHINGTON UNIV IN ST LOUIS - Biomedical Research and Research Training - Contract No.: WU0956/2904913N	93.859	100,811	0	0	0	0	0	0	0	0	100,811
Direct -Child Health and Human Development Extramural Research	93.865	692,904	0	0	0	0	0	0	0	0	692,904
Pass Through WAKE FOREST UNIV -Aging Research - Contract No.: N01-WH-4-4221	93.866	1,693	0	0	0	0	0	0	0	0	1,693
Direct -Vision Research	93.867	305,863	0	0	0	0	0	0	0	0	305,863
Pass Through SMITH-KETTLE EYE RESEARCH INSTITUTE -Vision Research - Contract No.: PO 015351	93.867	9,411	0	0	0	0	0	0	0	0	9,411
Pass Through SMITH-KETTLE EYE RESEARCH NSTITUTE -Vision Research - Contract No.: PO 017630	93.867	36,919	0	0	0	0	0	0	0	0	36,919
Total for NATIONAL INSTITUTES OF HEALTH		15,913,586	944,539	0	0	0	0	0	0	0	16,858,125
CENTERS FOR DISEASE CONTROL Pass Through Nevada Department of Health & Human Services -Injury Prevention and Control Research and State and Community Based Programs - Contract No.: HD 11038	93.136	0	22,706	0	0	0	0	0	0	0	22,706

(AUDIT COMMITTEE 12/01/11) Ref. A-4, Page 171 of 247

CFDA	CFDA Number	UNR	UNLV	DRI	NSC	CSN	GBC	TMCC	WNC	SYSTEM	Total
Research and Development Cluster Pass Through Southern NV Health District -Childhood Lead Poisoning Prevention Projects_State and Local Childhood Lead Poisoning Prevention and Surveillance of Blood Lead Levels in Children - Contract No. N/A	93.197	0	94,978	0	0	0	0	0	0	0	94,978
Direct -Occupational Safety and Health Program	93.262	365,415	0	0	0	0	0	0	0	0	365,415
Pass Through NV State Health Div -Centers for Disease Control and Prevention_Investigations and Technical Assistance - Contract No:: 11240	93.283	0	13,442	0	0	0	0	0	0	0	13,442
Pass Through NV-DEPT OF HEALTH AND HUMAN SERVICES -Centers for Disease Control and Prevention Investigations and Technical Assistance - Contract No.: HD 09183	93.283	Е	0	0	0	0	0	0	0	0	ю
Pass Through NV-DEPT OF HEALTH AND HUMAN SERVICES -Cooperative Agreements for State-Based Diabetes Control Programs and Evaluation of Surveillance Systems - Contract No.: HD 08243	93.988	1	0	0	0	0	0	0	0	0	-
Total for CENTERS FOR DISEASE CONTROL		365,419	131,126	0	0	0	0	0	0	0	496,544
HEALTH RESOURCES AND SERVICES ADMINISTRATION Pass Through FAMILY TIES OF NV -Maternal and Child 93.1 Health Federal Consolidated Programs - Contract No.: OSP-	4TION 93.110	119	0	0	0	0	0	0	0	0	119
Direct -Grants for Education, Prevention, and Early Detection of Radiogenic Cancers and Diseases	93.257	156,849	0	0	0	0	0	0	0	0	156,849
Direct -Teenage Pregnancy Program	93.297	0	299,321	0	0	0	0	0	0	0	299,321
Pass Through Southern NV Health District -Teenage Pregnancy Program - Contract No.: N/A	93.297	0	21,998	0	0	0	0	0	0	0	21,998

(AUDIT COMMITTEE 12/01/11) Ref. A-4, Page 172 of 247

CFDA Number	umber	UNR	UNLV	DRI	NSC	CSN	GBC	TMCC	WNC	SYSTEM	Total
Research and Development Cluster Direct -Health Care and Other Facilities 93.88	<i>iter</i> 93.887	290,836	0	0	0	0	0	0	0	0	290,836
Total for HEALTH RESOURCES AND SERVICES ADMINISTRATION		447,805	321,319	0	0	0	0	0	0	0	769,124
AGENCY FOR HEAL TH CARE POLICY AND RESEARCH Pass Through Nevada Department of Health & Human Services -Research on Healthcare Costs, Quality and Outcomes - Contract No.: N/A	С Н 93.226	0	76,975	0	0	0	0	0	0	0	76,975
Total for AGENCY FOR HEALTH CARE POLICY AND RESEARCH		0	76,975	0	0	0	0	0	0	0	76,975
ADMINISTRATION FOR CHILDREN AND FAMILIES Pass Through NV-DEPT OF HEALTH AND HUMAN SERVICES - Community Services Block Grant_Discretionary Awards - Contract No.: OSP-12208AP	93.570	15	0	0	0	0	0	0	0	0	15
D Pass Through NV-DEPT OF HEALTH AND HUMAN SERVICES -Community Services Block Grant_Discretionary Awards - Contract No.: OSP-12208BA	93.570	7,037	0	0	0	0	0	0	0	0	7,037
Direct -University Centers for Excellence in Developmental Disabilities Education, Research, and Service	93.632	2,072	0	0	0	0	0	0	0	0	2,072
Total for ADMINISTRATION FOR CHILDREN AND FAMILIES		9,124	0	0	0	0	0	0	0	0	9,124
Total for Health and Human Services	1	16,811,924	1,637,680	0	0	0	0	0	0	0	18,449,603
city Y ntract No.:	97.007	0	38,308	0	0	0	0	0	0	0	38,308

(AUDIT COMMITTEE 12/01/11) Ref. A-4, Page 173 of 247

CFDA Number	lumber	UNR	UNLV	DRI	NSC	CSN	GBC	TMCC	WNC	SYSTEM	Total
Research and Development Cluster Pass Through Clark County -Homeland Security Biowatch 97.09 Program - Contract No.: CBE 601808-09	5 ter 97.091	0	498,641	0	0	0	0	0	0	0	498,641
Direct -Homeland Security, Research, Testing, Evaluation, and Demonstration of Technologies	97.108	130,915	0	0	0	0	0	0	0	0	130,915
U Total for DEPARTMENT OF HOMELAND SECURITY		130,915	536,949	0	0	0	0	0	0	0	667,864
C Total for Department of Homeland Security		130,915	536,949	0	0	0	0	0	0	0	667,864
United States Agency of International DeCONTRACT - U.S. AGENCY FOR INTERNATIONAL DEPASS Through ASSOCIATES IN RURAL DEVELOPMENT - Contract - U.S. AID - Contract No.: 1812-DRI-001	evelop. :VELOP. 98.000	0	0	71,030	0	0	0	0	0	0	71,030
Total for CONTRACT - US AGENCY FOR INTERNATIONAL DEVELOP.		0	0	71,030	0	0	0	0	0	0	71,030
The contract No.: TA-MOU-05-M26-052 UNITED STATES AGENCY FOR INTERNATIONAL DEVELOP. Pass Through AQABA SPECIAL ECONOMIC ZONE 98.001 AUTHORITY -USAID Foreign Assistance for Programs Overseas - Contract No.: TA-MOU-05-M26-052	98.001	0	0	9,803	0	0	0	0	0	0	9,803
Total for UNITED STATES AGENCY FOR INTERNATIONAL DEVELOP.		0	0	9,803	0	0	0	0	0	0	9,803
Total for United States Agency of International D	Develop.	0	0	80,833	0	0	0	0	0	0	80,833
Research and Development Cluster	54	54,943,830	26,524,742	26,802,728	0	0	0	0	0	6,150,240 114,421,539	14,421,539

(AUDIT COMMITTEE 12/01/11) Ref. A-4, Page 174 of 247

	CFDA Number	UNR	UNLV	DRI	NSC	CSN	GBC	TMCC	WNC	WNC SYSTEM	Total
SNAP Cluster											
Department of Agriculture											
FOOD AND NUTRITION SERVICE Pass Through NV-DEPT OF HEALTH AND HUMAN SERVICES -Food Stamps - Contract No.: OSP 1012102	AAN 10.551 12102	590,410	0	0	0	0	0	0	0	0	590,410
Pass Through NV-DEPT OF HEALTH AND HUMAN SERVICES -Food Stamps - Contract No.: FSNE FY2010	AAN 10.551 Y2010	260,387	0	0	0	0	0	0	0	0	260,387
Total for FOOD AND NUTRITION SERVICE	ادا	850,797	0	0	0	0	0	0	0	0	850,797
Total for Department of Agriculture		850,797	0	0	0	0	0	0	0	0	850,797
SNAP Cluster		850,797	0	0	0	0	0	0	0	0	850,797

	CFDA Number	UNR	UNLV	DRI	NSC	CSN	GBC	TMCC	WNC	SYSTEM	Total
Special Education (IDEA) Cluster	Cluster										
Department of Education											
OFFICE OF SPECIAL EDUCATION & REHABILITATIVE SVCE Pass Through NV-DEPT OF EDUCATION -Special 84.027 Education_Grants to States - Contract No.: OSP-11306PA	ABILITATIVE SVCE ul 84.027 306PA	287,058	0	0	0	0	0	0	0	0	287,058
Pass Through NV-DEPT OF EDUCATION -Special Education_Grants to States - Contract No.: OSP-11306PM	n 306PM 84.027	19,474	0	0	0	0	0	0	0	0	19,474
Pass Through NV-DEPT OF EDUCATION -Special Education_Grants to States - Contract No.: P.L. 108-446	ul 84.027 8-446	16,317	0	0	0	0	0	0	0	0	16,317
Pass Through NV-DEPT OF EDUCATION -Special Education_Grants to States - Contract No.: 71-1-51-2010	u 84.027 -2010	95,792	0	0	0	0	0	0	0	0	95,792
Pass Through NV-DEPT OF EDUCATION -Special Education_Grants to States - Contract No.: 74-1-54-2010	u 84.027 2010	1,140	0	0	0	0	0	0	0	0	1,140
Total for OFFICE OF SPECIAL EDUCATION & REHABILITATIVE SVCE	8	419,780	0	0	0	0	0	0	0	0	419,780
Total for Department of Education		419,780	0	0	0	0	0	0	0	0	419,780
Special Education (IDEA) Cluster	er	419,780	0	0	0	0	0	0	0	0	419,780

(AUDIT COMMITTEE 12/01/11) Ref. A-4, Page 176 of 247

CFDA	CFDA Number	UNR	UNLV	DRI	NSC	CSN	GBC	TMCC	WNC	SYSTEM	Total
Student Financial Aid Cluster Department of Education											
OFFICE OF STUDENT FINANCIAL ASSISTANCE PROGRAMS Direct -Perkins Loan Cancellations 84.037	OGRAMS 84.037	71,199	30,461	0	0	0	0	0	0	0	101,660
Total for OFFICE OF STUDENT FINANCIAL ASSISTANCE PROGRAMS		71,199	30,461	0	0	0	0	0	0	0	101,660
Total for Department of Education		71,199	30,461	0	0	0	0	0	0	0	101,660
Dept of Education Student Financial Assistance OFFICE OF STUDENT FINANCIAL ASSISTANCE PROGRAMS Direct -Federal Supplemental Educational Opportunity 84.007	ssistance OGRAMS 84.007	314.075	725.179	0	82.916	248.874	40.311	98.058	37.257	0	1.546.670
Grants Direct -Federal Work-Study Program	84.033	428,744	723,544	0	54,858	479,053	40,371	128,869	49,968	0	1,905,407
Direct -Federal Pell Grant Program	84.063	84.063 13,675,265	32,420,823	0	3,987,503	40,554,204	2,765,566	15,420,341	7,055,419	0 11	115,879,121
Direct -Academic Competitiveness Grants	84.375	502,953	290,543	0	896'89	38,986	8,406	2,050	16,407	0	928,313
Direct -National Science and Mathematics Access to Retain	84.376	745,590	743,599	0	0	0	20,000	0	0	0	1,509,189
Direct -TEACH (Teacher Education Assistance for College and Higher Education)	84.379	72,500	118,945	0	0	0	0	0	0	0	191,445
Total for OFFICE OF STUDENT FINANCIAL ASSISTANCE PROGRAMS		15,739,127	35,022,632	0	4,194,245	41,321,117	2,874,654	15,649,318	7,159,051	0 12	121,960,145

(AUDIT COMMITTEE 12/01/11) Ref. A-4, Page 177 of 247

CFDA Number	ber UNR	S UNLY	DRI	NSC	CSN	GBC	TMCC	WNC	WNC SYSTEM	Total
Student Financial Aid Cluster Total for Dept of Education Student Financial Assistance 15,739,127 Student Financial Aid Cluster	ance15,739,127	7 35,022,632	0	4,194,245	4,194,245 41,321,117	2,874,654	2,874,654 15,649,318 7,159,051 2,874,654 15,649,318 7,159,051	7,159,051	0 0	0 121,960,145
Title I Part A Cluster Department of Education	П	П	П	П	П	П	П	П	П	П
OFFICE OF ELEMENTARY AND SECONDARY EDUCATION Pass Through NV-DEPT OF EDUCATION -Title I Grants to 84.010 Local Educational Agencies - Contract No.: 11-633-40000	010 46,014	0	0	0	0	0	0	0	0	46,014
Total for OFFICE OF ELEMENTARY AND SECONDARY EDUCATION	46,01	0 1	0	0	0	0	0	0	0	46,014
Total for Department of Education	46,01	4 0	0	0	0	0	0	0	0	46,014
Title I Part A Cluster	46,01	0	0	0	0	0	0	0	0	46,014
t t										

	CFDA Number	UNR	UNLV	DRI	NSC	CSN	GBC	TMCC	WNC	SYSTEM	Total
TRIO Cluster											
Department of Education											
OFFICE OF POST SECONDARY EDUCATION - TRIO CLUSTER	ON - TRIO CLUSTER										
Direct -TRIO Student Support Services	84.042	328,515	574,333	0	0	230,896	0	0	0	0	1,133,744
Direct -TRIO Talent Search	84.044	0	770,422	0	0	0	0	0	0	0	770,422
Direct -TRIO Upward Bound	84.047	930,446	1,064,177	0	491,413	0	0	373,637	0	0	2,859,673
Direct -TRIO Educational Opportunity Centers	84.066	0	504,135	0	0	0	0	0	0	0	504,135
Direct -TRIO McNair Post-Baccalaureate Achievement	ment 84.217	235,629	210,029	0	0	0	0	0	0	0	445,658
Total for OFFICE OF POST SECONDARY DEDUCATION - TRIO CLUSTER		1,494,590	3,123,097	0	491,413	230,896	0	373,637	0	0	5,713,633
Total for Department of Education		1,494,590	3,123,097	0	491,413	230,896	0	373,637	0	0	5,713,633
TRIO Cluster		1,494,590	3,123,097	0	491,413	230,896	0	373,637	0	0	5,713,633

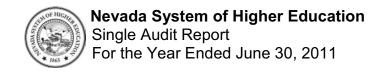
(AUDIT COMMITTEE 12/01/11) Ref. A-4, Page 179 of 247

CFDA Number	UNR	UNLV	DRI	NSC	CSN	GBC	TMCC	WNC	WNC SYSTEM	Total
Vocational Rehabilitation Cluster										
Department of Education										
OFFICE OF SPECIAL EDUCATION & REHABILITATIVE SVCE										
Pass Through NV-DEPT OF EMPLOYMENT, TRAINING AND REHABILITATION -Rehabilitation Services_Vocational Rehabilitation Grants to States - Contract No.: 1597-15-REHAB	29,168	0	0	0	0	0	0	0	0	29,168
Total for OFFICE OF SPECIAL EDUCATION & REHABILITATIVE SVCE	29,168	0	0	0	0	0	0	0	0	29,168
Total for Department of Education	29,168	0	0	0	0	0	0	0	0	29,168
Vocational Rehabilitation Cluster	29,168	0	0	0	0	0	0	0	0	29,168

CFDA	CFDA Number	UNR	UNLV	DRI	NSC	CSN	GBC	TMCC	WNC	SYSTEM	Total
Workforce Investment Act Cluster	er,										
Department of Labor EMPLOYMENT AND TRAINING ADMINISTRATION											
Pass Through NEVADA WORKS -ARRA-WIA Adult Program - Contract No.: ARRA-AD-09-MAP	17.258	0	0	0	0	0	0	0	0	104,549	104,549
Pass Through NEVADA WORKS -ARRA-WIA Adult Program - Contract No.: ARRA-AD-09-UNRNA	17.258	162,733	0	0	0	0	0	0	0	0	162,733
Pass Through NevadaWorks -WIA Adult Program - Contract No.: 333-030-d030	17.258	0	0	0	0	0	86,548	0	0	0	86,548
Pass Through Workforce Connections -ARRA-WIA Adult Pass Through Workforce Connections -ARRA-CSN-00 Program - Contract No.: 10-ADW-WIA-ARR-CSN-00	17.258	0	0	0	0	68,840	0	0	0	0	68,840
Pass Through NEVADA WORKS -WIA Youth Activities - Contract No.: YIS-09-UNRDFS	17.259	124,407	0	0	0	0	0	0	0	0	124,407
Pass Through NYE COMMUNITIES COALITION -WIA Divinities - Contract No.: PY2009	17.259	46,237	0	0	0	0	0	0	0	0	46,237
Pass Through NYE COMMUNITIES COALITION -ARRA-WIA Youth Activities - Contract No.: OSP-15171CC	17.259	1,700	0	0	0	0	0	0	0	0	1,700
Pass Through Workforce Connecctions -ARRA-WIA Youth Activities - Contract No.: 09-YOU-ARR-CSN-00	17.259	0	0	0	0	149,944	0	0	0	0	149,944
Pass Through Workforce Connections -ARRA-WIA Dislocated Workers - Contract No.: 10-ADW-WIA-ARR- CSN-00	17.260	0	0	0	0	38,172	0	0	0	0	38,172

(AUDIT COMMITTEE 12/01/11) Ref. A-4, Page 181 of 247

O	CFDA Number	UNR	UNLV	DRI	NSC	CSN	GBC	TMCC	WNC	DRI NSC CSN GBC TMCC WNC SYSTEM	Total
Workforce Investment Act Cluster Total for EMPLOYMENT AND TRAINING ADMINISTRATION	Juster	335,077	0	0	0	256,956	86,548	0	0	104,549	783,130
Total for Department of Labor		335,077	0	0	0	256,956	86,548	0	0	0 104,549	783,130
Workforce Investment Act Cluster		335,077	0	0	0	256,956	86,548	0	0	104,549	783,130
Total Expenditures of Federal Awards	86\$	\$98,460,656	\$77,116,733 \$2	26,813,125	\$5,272,959	\$45,680,792	\$3,743,351	\$18,755,688	\$8,096,507	\$77,116,733 \$26,813,125 \$5,272,959 \$45,680,792 \$3,743,351 \$18,755,688 \$8,096,507 \$10,816,863 \$294,756,674	,756,674



Notes to the Supplementary Schedule of Expenditures of Federal Awards

Note 1:

The purpose of the Supplementary Schedule of Expenditures of Federal Awards is to present a summary of the activities of the Nevada System of Higher Education for the year ended June 30, 2011, which have been financed by the United States Government.

For the purpose of this Schedule, Federal awards have been classified into two types:

- Direct Federal awards
- Pass-through funds received from non-Federal organizations made under Federally sponsored programs coordinated by those organizations

Because the Schedule presents only a selected portion of the activities of the Nevada System of Higher Education, it is not intended to and does not present either the net assets, revenues, expenses, changes in net assets, or changes in cash flows of the Nevada System of Higher Education.

The Nevada System of Higher Education consists of:

University of Nevada, Reno University of Nevada, Las Vegas

Desert Research Institute

College of Southern Nevada

Truckee Meadows Community College

Nevada System of Higher Education

Nevada State College

Great Basin College

Western Nevada College

System Administration

The Schedule is prepared on the accrual basis of accounting.

The Schedule does not include inter-system pass-through funds.

Note 2:

The following schedule represents loans advanced by the System for the year ended June 30, 2011:

Federal Perkins Loan Advances (CFDA Number 84.038): \$749,033 Nursing Student Loan Advances (CFDA Number 93.364): \$107,000 Health Professions Student Loan Advances (CFDA Number 93.342): \$0

The Federal Perkins, Nursing Student Loan Programs ("NSL") and Health Professions Student Loan Programs ("HPSL") are administered directly by the System and balances and transactions relating to these programs are included in the System's financial

statements. The balances of loans outstanding under the Perkins, NSL and HPSL programs were \$7,436,907, \$504,727, and \$449,650 respectively as of June 30, 2011.

Note 3:

For the fiscal year ended June 30, 2011, the System processed approximately \$240,043,954 in new loans under the Direct Lending Program (CFDA 84.268). Loan amounts include subsidized and unsubsidized loans and Parent Loans for Undergraduate Students (PLUS).

Note 4:

The total value of the Federal awards in the form of non-cash assistance during the fiscal year ended June 30, 2011 was zero.



Audit • Tax • Advisory

Grant Thornton LLP 100 W Liberty Street, Suite 770 Reno, NV 89501-1965 T 775.786.1520 F 775.786.7091

www.GrantThornton.com

Report of Independent Certified Public Accountants on Internal Control over Financial Reporting and on Compliance and Other Matters Based on an Audit of Financial Statements Performed in Compliance with Government Auditing Standards

Board of Regents Nevada System of Higher Education

We have audited the financial statements of the business-type activity and the aggregate discretely presented component units of the Nevada System of Higher Education (the "System") as of and for the year ended June 30, 2011, which collectively comprise the System's basic financial statements and have issued our report thereon dated November 1, 2011. Our report was modified to include a reference to other auditors. We conducted our audit in accordance with auditing standards generally accepted in the United States of America established by the American Institute of Certified Public Accountants and the standards applicable to financial audits contained in Government Auditing Standards, issued by the Comptroller General of the United States. Other auditors audited the financial statements of DRI Research Foundation, DRI Research Parks, Ltd., Truckee Meadows Community College Foundation, College of Southern Nevada Foundation, and the Nevada State College Foundation as described in our report on the System's financial statements. This report does not include the results of other auditors' testing of internal control over financial reporting or compliance and other matters that are reported on separately by other auditors. The financial statements of the Practice Plans, DRI Research Parks, Ltd., DRI Research Foundation, Truckee Meadows Community College Foundation, Great Basin College Foundation, College of Southern Nevada Foundation and the Nevada State College Foundation were not audited in accordance with Government Auditing Standards.

Internal Control over Financial Reporting

In planning and performing our audit, we considered the System's internal control over financial reporting as a basis for designing our audit procedures for the purpose of expressing an opinion on the financial statements, but not for the purpose of expressing an opinion on the effectiveness of the System's internal control over financial reporting. Accordingly, we express no such opinion.

A deficiency in internal control over financial reporting exists when the design or operation of a control does not allow management or employees, in the normal course of performing their assigned functions, to prevent or detect and correct misstatements on a timely basis. A material weakness is a deficiency, or combination of deficiencies, in internal control over financial reporting, such that there is a reasonable possibility that a material misstatement of the System's financial statements will not be prevented, or detected and corrected on a timely basis.



Our consideration of internal control would not necessarily identify all deficiencies in internal control over financials reporting that might be material weaknesses. Given these limitations, during our audit we did not identify any deficiencies in the System's internal control over financial reporting that we consider to be material weaknesses. However, material weaknesses may exist that were not identified.

Our audit was also not designed to identify all deficiencies in internal control over financial reporting that might be significant deficiencies. A significant deficiency is a deficiency, or combination of deficiencies, in internal control over financial reporting that is less severe than a material weakness, yet important enough to merit attention by those charged with governance. We identified a deficiency in internal control over financial reporting, described in the accompanying Schedule of Findings and Questioned Costs Section II-Financial Statement Findings that we consider to be a significant deficiency in the System's internal control over financial reporting.

Compliance and Other Matters

Grant Thouston LLP

As part of obtaining reasonable assurance about whether the System's financial statements are free of material misstatement, we performed tests of its compliance with certain provisions of laws, regulations, contracts, and grant agreements, noncompliance with which could have a direct and material effect on the determination of financial statement amounts. However, providing an opinion on compliance with those provisions was not an objective of our audit, and accordingly, we do not express such an opinion. The results of our tests did not disclose any instances of noncompliance or other matters that are required to be reported under Government Auditing Standards.

We did not audit the System's written response to the matters described in the accompanying Schedule of Findings and Questioned Costs and accordingly, we express no opinion on it.

This report is intended solely for the information and use of the audit committee, Board of Regents, management, and federal awarding agencies and is not intended to be and should not be used by anyone other than these specified parties.

Reno, Nevada

November 1, 2011



Audit • Tax • Advisory

Grant Thornton LLP 100 W Liberty Street, Suite 770 Reno, NV 89501-1965

T 775.786.1520 F 775.786.7091 www.GrantThornton.com

Report of Independent Certified Public Accountants on Compliance with Requirements That Could Have a Direct and Material Effect on Each Major Program and on Internal Control over Compliance in Accordance with OMB Circular A-133

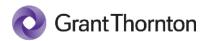
Board of Regents Nevada System of Higher Education

Compliance

We have audited the compliance of Nevada System of Higher Education (the "System") with the types of compliance requirements described in the *U.S. Office of Management and Budget ("OMB") Circular A-133 Compliance Supplement* that could have a direct and material effect on each of its major federal programs for the year ended June 30, 2011. The System's major federal programs are identified in the summary of auditor's results section of the accompanying Schedule of Findings and Questioned Costs. Compliance with the requirements of laws, regulations, contracts, and grants applicable to each of its major federal programs is the responsibility of the System's management. Our responsibility is to express an opinion on the System's compliance based on our audit.

We did not audit the System's compliance with requirements governing student status change reporting in accordance with requirements of the Student Financial Assistance Cluster described in the OMB Circular A-133 Compliance Supplement. In addition, for the University of Nevada, Las Vegas and College of Southern Nevada, we did not audit the Institutions' compliance with requirement governing Federal Perkins Loan Program repayments in accordance with requirements of the Student Financial Assistance Cluster described in the OMB Circular A-133 Compliance Supplement. Those requirements govern functions that are performed by third party service providers. Since we did not apply auditing procedures to satisfy ourselves as to compliance with those requirements, the scope of our work was not sufficient to enable us to express and we do not express, an opinion on compliance with those requirements. The service providers' compliance with the requirements governing functions that they perform for the Institutions for the year ended June 30, 2011 were examined by other accountants' in accordance with the U.S. Department of Education's Audit Guide, Audits of Federal Student Financial Assistance Programs at Participating Institutions and Institution Servicers. Our report does not include the results of the other accountants' examinations of the service providers' compliance with such matters.

We conducted our audit of compliance in accordance with auditing standards generally accepted in the United States of America established by the American Institute of Certified Public Accountants; the standards applicable to financial audits contained in *Government Auditing Standards*, issued by the Comptroller General of the United States; and OMB Circular A-133, *Audits of States, Local Governments, and Non-Profit Organizations*. Those standards and OMB Circular A-133 require that we plan and perform the audit to obtain reasonable assurance about whether noncompliance with the types of compliance



requirements referred to above that could have a direct and material effect on a major federal program occurred. An audit includes examining, on a test basis, evidence about the System's compliance with those requirements and performing such other procedures as we considered necessary in the circumstances. We believe that our audit provides a reasonable basis for our opinion. Our audit does not provide a legal determination of the System's compliance with those requirements.

In our opinion, the System complied, in all material respects, with the requirements referred to above that could have a direct and material effect on each of its major federal programs for the year ended June 30, 2011. However, the results of our audit procedures disclosed instances of noncompliance, described in the accompanying Schedule of Findings and Questioned Costs as Findings 2011-03 through 2011-13 and 2011-15 through 2011-27 which are required to be reported in accordance with OMB Circular A-133.

Internal Control over Compliance

Management of the System is responsible for establishing and maintaining effective internal control over compliance with the requirements of laws, regulations, contracts, and grants applicable to federal programs. In planning and performing our audit, we considered the System's internal control over compliance with requirements that could have a direct and material effect on a major federal program as a basis for designing audit procedures for the purpose of expressing an opinion on compliance, but not for the purpose of expressing an opinion of the effectiveness of the System's internal control over compliance. Accordingly, we express no such opinion.

Requirements governing student status change reporting are performed by third party service providers for all institutions in the System. For the University of Nevada, Las Vegas and College of Southern Nevada, requirements governing Federal Perkins Loan Program repayments are performed by third party service providers. Internal control over compliance relating to such functions for the year ended June 30, 2011 were reported on by other accountants in accordance with the U.S. Department of Education's Audit Guide, Audits of Federal Student Financial Assistance Programs at Participating Institutions and Institution Servicers. Our report does not include the results of the other accountants' testing of the service providers internal control over compliance related to such functions.

A deficiency in internal control over compliance exists when the design or operation of a control over compliance does not allow management or employees, in the normal course of performing their assigned functions, to prevent, or detect and correct noncompliance with a type of compliance requirement of a federal program on a timely basis. A material weakness is a deficiency, or a combination of deficiencies, in internal control over compliance such that there is a reasonable possibility that material noncompliance with a type of compliance requirement of a federal program will not be prevented, or detected and corrected on a timely basis.

Our consideration of internal control would not necessarily identify all deficiencies in internal control over compliance that might be material weaknesses. However, we identified certain deficiencies in internal control over compliance, described in the accompanying Schedule of Findings and Questioned Costs as items 2011-19 through 2011-24, that we consider to be material weaknesses in the System's internal control over compliance.

Our audit was also not designed to identify all deficiencies in internal control over compliance that might be significant deficiencies. A significant deficiency is a deficiency, or a combination of deficiencies, in internal control over compliance with a type of compliance requirement of a federal program that is less severe than a material weakness, yet important enough to merit attention by those charged with governance. We identified certain deficiencies in internal control over compliance, described in the



accompanying Schedule of Findings and Questioned Costs as Findings 2011-02 through 2011-18 and 2011-25 through 2011-27, which we consider to be significant deficiencies in the System's internal control over compliance.

We did not audit the System's written response to the matters described in the accompanying Schedule of Findings and Questioned costs, and accordingly, we express no opinion on it.

This report is intended solely for the information and use of the audit committee, Board of Regents, management, and federal awarding agencies and is not intended to be and should not be used by anyone other than these specified parties.

Reno, Nevada November 1, 2011

Grant Thouston LLP

SCHEDULE OF FINDINGS AND QUESTIONED COSTS

Year ended June 30, 2011

SECTION I — SUMMARY OF AUDITORS' RESULTS

Financial Statements
Type of auditors' report issued:
Internal control over financial reporting:
Material weakness identified?
Significant deficiency identified that are not considered to be material weaknesses? yes
Noncompliance material to financial statements noted?no
Federal Awards
Internal control over major programs:
Material weakness identified? yes
Significant deficiency identified that are not considered to be material weaknesses? yes
Type of auditors' report issued on compliance for major programs:
Any audit findings disclosed that are required to be reported in accordance with section 510(a) of Circular A-133?yes
Identification of major programs:
Student Financial Aid Cluster (CFDA 84.007, 84.032, 84.033, 84.037, 84.038, 84.063, 84.268, 84.375, 84.376, 84.379, 84.408, 93.264, 93.342, 93.364, 93.407, 93.408, and 93.925) Research and Development Cluster (CFDA various) TRIO Cluster (CFDA 84.042, 84.044, 84.047, 84.066, and 84.217) Head Start Cluster (CFDA 93.600, 93.708, and 93.709) Adult Education (CFDA 84.002) WIA Cluster (CFDA 17.258, 17.259, and 17.260)
Dollar threshold used to distinguish between type A and type B programs:\$3,000,000
Auditee qualified as low-risk auditee?no

SCHEDULE OF FINDINGS AND QUESTIONED COSTS - CONTINUED

Year ended June 30, 2011

SECTION II — FINANCIAL STATEMENT FINDING

FINDING 2011-01 – Significant Deficiency

Criteria

Internal controls related to financial reporting, effected by the System's Board of Regents, management and other personnel, should be designed to provide reasonable assurance the financial statements are free of material misstatement.

Condition

Internal Controls over Financial Statement preparation

During our audit of the System-wide financial statements, we noted several errors in the financial statements that were not prevented by the System's current processes and internal controls. Among the errors identified were inaccurate inter-entity eliminations of revenue and expense for federal awards passed between certain institutions, incomplete disclosures in the statement of cash flows for investment gains and loss on disposal of assets, missing information from institutions in the functional expense and property under capital lease disclosures, and system related organization disclosures missing reclassifications to prior year information to conform to current year presentation. Those issues have subsequently been corrected.

Cause

Current processes and internal controls over the preparation of the System-wide financial statements do not include comprehensive review and validation of institutionally-provided information at the System level.

Effect

Preventable errors were identified in the System-wide financial statements requiring subsequent correction.

Recommendation

We recommend existing processes and internal controls be enhanced such that these errors are prevented in the future.

Views of Responsible Officials and Planned Corrective Actions (Unaudited)

We agree with the recommendation. Current staff assignments are not adequate to perform the requested procedures. The System Office will evaluate alternatives to provide the support recommended.

SECTION III — FEDERAL AWARD FINDINGS AND QUESTIONED COSTS

FINDING 2011-02 - Internal Control over Compliance (Repeat finding 2010-04)

Federal Programs

Department of Education and Department of Health and Human Services Student Financial Assistance Cluster Award year ended June 30, 2011

Criteria

The A-102 Common Rule and OMB Circular A-110 (2 CFR part 215) require that non-Federal entities receiving Federal awards (i.e., auditee management) establish and maintain internal control designed to reasonably ensure compliance with Federal laws, regulations, and program compliance requirements.

SCHEDULE OF FINDINGS AND QUESTIONED COSTS - CONTINUED

Year ended June 30, 2011

FINDING 2011-02 - Internal Control over Compliance (Repeat finding 2010-04) - Continued

Condition

We noted a lack of security administration and program maintenance policies and procedures related to the PeopleSoft application. Specifically, controls were lacking around passwords and restricting access as it relates to the PeopleSoft application over financial aid eligibility configuration at UNLV. It was also noted that there are no periodic user access reviews conducted for PeopleSoft or supporting systems. Change management documentation around testing results and approval by users was not consistently available for the PeopleSoft application.

Context

Testing of the information technology controls at UNLV surrounding PeopleSoft identified two terminated user accounts that had access to PeopleSoft servers. In addition, one terminated user and one business process user had access to PeopleSoft's PeopleTools. It was also noted that programmers had access to live applications. Password and account lockout controls for the PeopleSoft application were not currently in place. Documentation around testing results and approval by users was not consistently available for the PeopleSoft application

Effect

Data validity may be affected by unauthorized or inappropriate users having access or users having conflicting roles or access levels. Data validity may be affected by unauthorized, inappropriate, or untested changes to the system.

Cause

The issues identified are part of the implementation of PeopleSoft and the lack of a robust post implementation clean-up process.

Recommendation

Security policies and procedures should be established and communicated including restricting access rights to appropriate users. The policies and procedures should include periodic user access review. Security administration and program maintenance policies and procedures should be formally documented for the PeopleSoft application. Programmers should be restricted from access to live applications.

Views of Responsible Officials and Planned Corrective Actions (Unaudited)

UNLV Response

UNLV agrees with this recommendation. As is commonly the case, the implementation and 'go-live' period for a new institutional system of this magnitude is a very dynamic time period. Throughout the implementation and go-live process, the UNLV Office of Information Technology made best efforts to maintain complete documentation of processes as they were initially developed and implemented. Now that the system is stabilized in its second year of operation at UNLV, the department has transitioned into maintenance and support role which will include revisiting processes and associated documentation ensuring that system maintenance procedures are clearly and accurately documented and maintained as needed.

The specific user permissions findings identified above were corrected at that time. The UNLV Office of Information Technology has now documented the established application security procedures to address user access controls, user profile maintenance and password controls for the PeopleSoft system. Procedures for periodic user access reviews have been established and are in process of being implemented across all PeopleSoft functions.

SCHEDULE OF FINDINGS AND QUESTIONED COSTS - CONTINUED

Year ended June 30, 2011

FINDING 2011-03 - Special Tests and Provisions: Return of Title IV Funds for Withdrawn and Unofficially Withdrawn Students

Federal Programs

Department of Education & Department of Health and Human Services Student Financial Assistance Cluster Award year ended June 30, 2011

Criteria

34 CFR 668.22(f)(2)(i) requires that the total number of calendar days in a payment period or period of enrollment includes all days within the period, except that scheduled breaks of at least five (5) consecutive days are excluded from the total number of calendar days in a payment period or period of enrollment and the number of calendar days completed in that period.

Condition

We noted that the University of Nevada, Las Vegas (UNLV) did not exclude spring break (scheduled break greater than five days) in the Return to Title IV calculation, in either the period of enrollment or the number of calendar days completed in the period.

Context

Testing at the University of Nevada, Las Vegas indicated eight of twenty-four students selected for testing, had an incorrect percentage of aid earned calculation as the PeopleSoft system automatically calculated the number of days in the spring 2011 semester and periods of enrollment from the first day of instruction until the last day of exams, not excluding any scheduled breaks.

Questioned Costs

\$4,130

Effect

Return to Title IV funds were calculated incorrectly.

Cause

The admissions department did not include spring break as a holiday in the PeopleSoft calendar that was used to calculate the number of days in the semester in Return to Title IV calculations. As a result of the new software conversion to PeopleSoft, the admissions department was not aware that the calendar entered was used by the system for the Return to Title IV calculation.

Recommendation

We recommend the Institution re-compute student returns for all applicable students, and implement a more comprehensive review process of Return to Title IV calculations including the calendar used as the basis for the calculation.

Views of Responsible Officials and Planned Corrective Actions (Unaudited)

UNLV Response

UNLV agrees with the recommendation. This finding was attributable to improper program set up within the PeopleSoft system. Since the PeopleSoft system was new, it was difficult to discover this error until the error actually occurred. Consultants that where hired to help bring up the PeopleSoft system at UNLV did not discuss how the holiday break calendar functioned within the Records Office and in relation to the Return of Title IV (R2T4) fund calendar dates within the Financial Aid & Scholarships Office.

SCHEDULE OF FINDINGS AND QUESTIONED COSTS - CONTINUED

Year ended June 30, 2011

FINDING 2011-03 - Special Tests and Provisions: Return of Title IV Funds for Withdrawn and Unofficially Withdrawn Students - Continued

Views of Responsible Officials and Planned Corrective Actions (Unaudited) - Continued

UNLV Response - Continued

When UNLV determined the number of calendar days were incorrect, all R2T4 calculations for the spring 2011 semester were re-reviewed and adjusted, if necessary. At this time, there are no outstanding Title IV funds which must be returned back to the U.S. Department of Education based upon this finding.

The Financial Aid & Scholarships Office has already provided programming staff from the Record's Office the correct number of days to be excluded for the upcoming spring 2012 semester. No R2T4's will be started for the spring 2012 semester unless the holiday break calendar has been confirmed as updated within the PeopleSoft system.

The Financial Aid & Scholarships Office will also annually confirm holiday calendar breaks each term. This confirmation will ensure R2T4 break in attendance calculations are accurate for future terms.

FINDING 2011-04 - Special Tests and Provisions: Return of Title IV Funds for Withdrawn and Unofficially Withdrawn Students

Federal Programs

Department of Education & Department of Health and Human Services Student Financial Assistance Cluster Award year ended June 30, 2011

Criteria

34 CFR 668.22(c) states that the "Withdrawal date for a student who withdraws from an institution that is not required to take attendance: (1) For purposes of this section, for a student who ceases attendance at an institution that is not required to take attendance, the student's withdrawal date is— (i) The date, as determined by the institution, that the student began the withdrawal process prescribed by the institution."

Condition

We noted that the University of Nevada, Las Vegas, University of Nevada, Reno (UNR), and College of Southern Nevada (CSN) used incorrect withdraw dates in Return to Title IV calculations.

Context

During our testing at University of Nevada, Las Vegas, it was noted for one of eighty-four student selected for testing, the Return to Title IV form had an incorrect withdrawal date. During our testing at University of Nevada, Reno, it was noted for two of forty-nine students selected for testing, the Return to Title IV forms had incorrect withdrawal dates. During our testing at College of Southern Nevada, it was noted for one of one hundred seven students selected for testing, the Return to Title IV form had an incorrect withdrawal date.

Questioned Costs

\$52.81

Effect

The Return to Title IV funds were calculated incorrectly.

SCHEDULE OF FINDINGS AND QUESTIONED COSTS - CONTINUED

Year ended June 30, 2011

FINDING 2011-04 - Special Tests and Provisions: Return of Title IV Funds for Withdrawn and Unofficially Withdrawn Students - Continued

Cause

The withdrawal dates were entered incorrectly into the Return to Title IV calculations by personnel processing the calculation due to typographical errors.

Recommendation

We would recommend implementing a more comprehensive review process of the Return to Title IV calculations.

Views of Responsible Officials and Planned Corrective Actions (Unaudited)

UNLV Response

UNLV agrees with this recommendation. This record was adjusted to represent the correct withdrawal date when the error was found. At this time, there are no outstanding Title IV funds which must be returned back to the U.S. Department of Education based upon this finding.

The PeopleSoft programming within R2T4 does not import the student's withdrawal date from the Records module of information. This is a programming deficiency that we hope Oracle will correct in the future. At this time, an employee must manually enter the correct withdrawal date. This opens up the R2T4 calculation to potential human error. The overwhelming majority of withdrawal dates were entered appropriately and correctly.

To minimize or prevent such errors in the future, a supervisor will conduct random reviews of R2T4 calculations for accuracy to minimize future audit findings.

UNR Response

The Financial Aid Office recognizes that there have been past issues with the processing of return of Title IV aid. To remedy these issues for the 2011-2012 academic year and to ensure that funds are returned in a timely manner, the following procedures have been implemented. The R2T4 module that is available as a part of PeopleSoft will be used in combination with reports designed to identify which students have withdrawn from the university. A team of three staff members have been assigned to monitor the Return of Title IV funds. This team will meet on a regular basis to review the reports and process the return of aid as necessary.

CSN Response

The College of Southern Nevada (CSN) concurs with this finding. The department will use greater care to accurately and appropriately record information on the Return to Title IV form to ensure that funds are calculated correctly.

The Return of Title IV funding is a comprehensive process and federal guidelines and requirements must be closely monitored and administered at the campus level. Over the past several years, CSN has experienced a significant growth in the number of students who avail themselves of the use of Title IV. The numbers of applications, along with the stringent requirements for student eligibility that had to be applied to each, and the manual processing that was being utilized, all were contributing factors to the huge increase in workload.

CSN has increased staffing levels in this area for added administrative support for the oversight and coordination of these students. The addition of these staff will allow for some redundancy in work processes, enhanced quality assurance and review of data entry, and an overall assistance with the increased workload.

SCHEDULE OF FINDINGS AND QUESTIONED COSTS - CONTINUED

Year ended June 30, 2011

FINDING 2011-04 - Special Tests and Provisions: Return of Title IV Funds for Withdrawn and Unofficially Withdrawn Students - Continued

Views of Responsible Officials and Planned Corrective Actions (Unaudited) - Continued

CSN Response - Continued

CSN has also developed procedures for processing the Return of Title IV funding that are designed to ensure that guidelines are carefully and consistently followed; the processing is timely and in compliance with established requirements; and that funds are properly returned to the Department of Education.

FINDING 2011-05 - Special Tests and Provisions: Return of Title IV Funds for Withdrawn and Unofficially Withdrawn Students

Federal Programs

Department of Education & Department of Health and Human Services Student Financial Assistance Cluster Award year ended June 30, 2011

Criteria

34 CFR 668.22(j) states that the "Timeframe for the return of Title IV funds: (2) For an institution that is not required to take attendance, an institution must determine the withdrawal date for a student who withdraws without providing notification to the institution no later than 30 days after the end of the earlier of the—(i) Payment period or period of enrollment, as appropriate, in accordance with paragraph (e)(5) of this section; (ii) Academic year in which the student withdrew; or (iii) Educational program from which the student withdrew."

Condition

We noted that the University of Nevada, Las Vegas, in one instance, did not determine the withdrawal date for a student within 30 days after the end of the semester.

Context

During our testing at University of Nevada, Las Vegas, it was noted for one of eighty-four students selected for testing, the Return to Title IV calculation documented a determination date more than 30 days from the end of the fall 2010 semester.

Questioned Costs

\$0

Effect

The University of Nevada, Las Vegas is not in compliance with federal regulation timeframes.

Cause

The Return to Title IV form was not initiated within 30 days after grades were due in the fall 2010 semester.

Recommendation

We recommend the University develop and implement policies to ensure both accuracy in returning funds and timely communication between departments.

SCHEDULE OF FINDINGS AND QUESTIONED COSTS - CONTINUED

Year ended June 30, 2011

FINDING 2011-05 - Special Tests and Provisions: Return of Title IV Funds for Withdrawn and Unofficially Withdrawn Students - Continued

Views of Responsible Officials and Planned Corrective Actions (Unaudited)

UNLV Response

UNLV agrees with this recommendation. This finding was attributable to human error. The query to find such students was run late, due primarily to bringing up the PeopleSoft system and having sufficient time to review many departmental business processes. Nonetheless, the overwhelming majority of other calculations were conducted within the 30-day window of opportunity.

The current PeopleSoft environment is substantially more stable from the previous inaugural year. Financial aid staff have sufficient time to devote toward business processes to minimize or prevent future deadline issues.

FINDING 2011-06 - Special Tests and Provisions: Return of Title IV Funds for Withdrawn and Unofficially Withdrawn Students

Federal Programs

Department of Education & Department of Health and Human Services Student Financial Assistance Cluster Award year ended June 30, 2011

Criteria

34 CFR 668.22(g)(1)(i), the institution must return the total amount of unearned Title IV assistance calculated.

Condition

We noted at University of Nevada, Las Vegas one instance where the amount calculated to be returned to the Common Origination and Disbursement (COD) service for PELL was \$1,387; however, the amount actually returned was \$0.

Context

During our testing at the University of Nevada, Las Vegas, it was noted for one of eighty-four students selected for testing, the amount calculated for Return of Title IV funds varied from the amounts actually returned.

Questioned Costs

\$1,387

Effect

Title IV funds calculated and required to be returned to the Department of Education varied from the amounts actually returned.

Cause

The refund of federal funds were deducted from the student account in PeopleSoft, student financial aid system, but were not uploaded to COD in the automated batch process due to a technical error.

SCHEDULE OF FINDINGS AND QUESTIONED COSTS - CONTINUED

Year ended June 30, 2011

FINDING 2011-06 - Special Tests and Provisions: Return of Title IV Funds for Withdrawn and Unofficially Withdrawn Students - Continued

Recommendation

We recommend the University develop and implement policies to improve the review of amounts to be returned compared to actual funds returned and the timing of the returns.

Views of Responsible Officials and Planned Corrective Actions (Unaudited)

UNLV Response

UNLV agrees with this recommendation. This record was manually readjusted within the COD system to represent the correct value when the error was found. At this time, there are no outstanding Title IV funds which must be returned back to the U.S. Department of Education based upon this finding.

A query was also run to determine if there were other students affected and none were found. We believe this to be an isolated incident that should not reoccur. PeopleSoft technology staff could find no reason why this single record was not automatically sent to COD for processing. The overwhelming majority of other automated transactions were uploaded and downloaded between PeopleSoft and COD seamlessly.

Future errors should be reviewed and corrected in a timely manner since UNLV has completed its first year in PeopleSoft. Reconciliation reports are being run and reviewed in a timely manner. Financial aid staff have sufficient time to devote toward business processes to minimize or prevent future COD issues.

FINDING 2011-07 - Reporting

Federal Program
Department of Education
Student Financial Assistance Cluster
Award year ending June 30, 2011

Criteria

Federal Perkins Loan (34 CFR 674.19), Federal Work Study (34 CFR 675.19) and FSEOG (34 CFR 676.19) state that if you spent campus-based program funds in 2010-2011 or have a Federal Perkins Loan Fund, you must submit a Fiscal Operations Report and Application (FISAP) to Participate. This electronic report is required to be submitted annually to receive funds for the campus-based programs. FISAPs are required to be submitted by October 1 following the end of the award year. The OMB A-133 Compliance Supplement identifies key line items in the report that contain critical information.

Condition

We noted that the College of Southern Nevada did not report accurate student numbers in Part II, Section F, fields 25 – 40 of the FISAP report. We noted that the University of Nevada, Reno did not report accurate student numbers in Part II, Section D, field 7(b) and Part II, Section F, fields 25–40 of the FISAP report. We noted that the University of Nevada, Las Vegas did not report accurate student numbers in Part VI, Section A, fields 1-18 for column (g).

Context

The University of Nevada, Reno, the University of Nevada, Las Vegas and the College of Southern Nevada did not accurately complete the FISAP report.

Questioned Costs

\$0

SCHEDULE OF FINDINGS AND QUESTIONED COSTS - CONTINUED

Year ended June 30, 2011

FINDING 2011-07 - Reporting - Continued

Effect

The report was filed incorrectly.

Cause

The responsible party did not accurately prepare the FISAP report using proper information.

Recommendation

We recommend the Institution educate those responsible for completing the FISAP report on the key line items in the report that contain critical information. Accurate supporting documentation for each of these items should be complied and maintained.

Views of Responsible Officials and Planned Corrective Actions (Unaudited)

UNR Response

The Financial Aid Office at the University of Nevada, Reno has implemented PeopleSoft and will be using the FISAP function to complete the next FISAP report. The Financial Aid Office will ensure to maintain the supporting documentation for the FISAP.

UNLV Response

UNLV concurs with this finding. This was UNLV's first year of using PeopleSoft. Queries previously used to gather FISAP data needed to be reconstructed within the new PeopleSoft system. The logic within the queries will be adjusted for accuracy. The FISAP was required to be submitted on September 30, 2011 and any corrections can be made up until December 15, 2011.

CSN Response

The College of Southern Nevada (CSN) concurs with this finding. The FISAP was required to be submitted on September 30, 2011 and any corrections can be made up until December 15, 2011. This was the first time the FISAP was completed by the Interim Director for Financial Aid. The data that was keyed for Part II, Section F, fields 25-40 was apparently not saved correctly and the initial FISAP was submitted with the prior year's data. Accurate supporting documentation has been compiled and is maintained. The Interim Director will take greater care when submitting the final FISAP prior to the December deadline to ensure that these fields contain the current year's information. This section will also be reviewed to the supporting documentation by a supervisor to ensure accurate reporting.

FINDING 2011-08 – Special Tests and Provisions: Return of Title IV Funds for Withdrawn Students (Repeat finding 2010-07)

Federal Programs

Department of Education & Department of Health and Human Services Student Financial Assistance Cluster Award year ended June 30, 2011

Criteria or Specific Requirement

Per 34 CFR 668.22(j)(1), an institution must return the amount of Title IV funds for which it is responsible as soon but no later than 45 days after the date of the institution's determination that the student withdrew.

SCHEDULE OF FINDINGS AND QUESTIONED COSTS - CONTINUED

Year ended June 30, 2011

FINDING 2011-08 – Special Tests and Provisions: Return of Title IV Funds for Withdrawn Students (Repeat finding 2010-07) - Continued

Condition

During our testing of student files at the University of Nevada, Reno and College of Southern Nevada, we noted instances where funds were not returned within 45 days after the date of the institution's determination that the student withdrew.

Questioned Costs

\$0

Context

For two of forty-nine students selected for testing, the University of Nevada, Reno did not return Title IV within the 45-day requirement. The College of Southern Nevada, for one of one hundred seven students selected for testing, did not return Title IV within the 45-day requirement.

Effect

Title IV funds required to be returned to the Department of Education were not returned within the required timeframe.

Cause

The Institutions did not generate disbursement records in COD within 45 days of their determination date used in the Return to Title IV calculation due to the incorrect withdrawal/determination date used in the calculation.

Recommendation

We recommend the Institutions develop and implement policies to ensure returned funds are accurate and timely.

Views of Responsible Officials and Planned Corrective Actions (Unaudited)

UNR Response

The Financial Aid Office has recently implemented PeopleSoft. There is a R2T4 module in PeopleSoft that we will be learning to use. The Financial Aid Office has developed policies and procedures to ensure Title IV funds are returned in a timely manner. There is a team of three staff members assigned to assist with the monitoring of the Return to Title IV funds. The Financial Aid Office will monitor the timely return of Title IV funds to COD.

CSN Response

The College of Southern Nevada (CSN) concurs with this finding. The department will use greater care to ensure that compliance with the Return of Title IV funds is conducted within the 45-day requirement. With the implementation of PeopleSoft and MyCSN, the institution has been able to create reports that assist the department with this process. Previously, this was a manual process due to the Student Information System's (SIS) limited functionality.

CSN has increased the number of staff in Student Financial Services who are dedicated to the Return of Title IV process. The additional staffing will allow for some redundancy in work processes, enhanced quality assurance and review of data entry, and an overall assistance with the increased workload.

CSN has also developed procedures for processing the Return of Title IV funding that are designed to ensure that guidelines are carefully and consistently followed; the processing is timely and in compliance with established requirements; and that funds are properly returned to the Department of Education.

SCHEDULE OF FINDINGS AND QUESTIONED COSTS - CONTINUED

Year ended June 30, 2011

FINDING 2011-09 - Special Tests and Provisions: Return of Title IV Funds for Withdrawn Students

Federal Programs

Department of Education & Department of Health and Human Services Student Financial Assistance Cluster Award year ended June 30, 2011

Criteria or Specific Requirement

34 CFR 668.22 (e) Calculation of the amount of Title IV assistance earned by the student (1) General. The amount of Title IV grant or loan assistance that is earned by the student is calculated by— (i) Determining the percentage of Title IV grant or loan assistance that has been earned by the student, as described in paragraph (e)(2) of this section; and (ii) Applying this percentage to the total amount of Title IV grant or loan assistance that was disbursed (and that could have been disbursed, as defined in paragraph (l)(1) of this section) to the student, or on the student's behalf, for the payment period or period of enrollment as of the student's withdrawal date.

Condition

In one instance at each of the institutions, the College of Southern Nevada and the University of Nevada, Las Vegas, we noted incorrect amounts of aid disbursed and at the University of Nevada, Reno incorrect institutional charges were used in the calculation which resulted in incorrect Return to Title IV calculations and incorrect amounts returned.

Questioned Costs

\$190

Context

During our testing, it was noted, for one of one hundred and seven students at the College of Southern Nevada, one of twenty-four students at University of Nevada, Las Vegas, and one of forty-nine students at University of Nevada, Reno selected for testing that the Return to Title IV calculation had an incorrect amount of aid disbursed or incorrect institution charges used in the calculation which resulted in an incorrect amount returned.

Effect

Returned Title IV funds were calculated incorrectly.

Cause

The amount of aid was entered incorrectly into the forms by personnel processing the calculation due to typographical errors at College of Southern Nevada and University of Nevada, Las Vegas. The incorrect amount of institutional charge was entered incorrectly into the form by personnel processing the calculation due to a typographical error at University of Nevada, Reno.

Recommendation

We recommend implementing a more comprehensive review process of the Return to Title IV form.

SCHEDULE OF FINDINGS AND QUESTIONED COSTS - CONTINUED

Year ended June 30, 2011

FINDING 2011-09 - Special Tests and Provisions: Return of Title IV Funds for Withdrawn Students - Continued

Views of Responsible Officials and Planned Corrective Actions (Unaudited)

CSN Response

The College of Southern Nevada (CSN) concurs with this finding. The department will use greater care to record and enter data. In addition, the Student Financial Services department has increased its staff dedicated to the Return of Title IV process. This will allow for some redundancy in work processes, enhanced quality assurance and review of data entry, and an overall assistance with the increased workload.

UNLV Response

UNLV agrees with this recommendation. This record was readjusted to represent the correct institutional charges when the error was found. At this time, there are no outstanding Title IV funds which must be returned back to the U.S. Department of Education based upon this finding.

UNLV Response

The PeopleSoft programming within R2T4 does not import the student's institutional charges from the Student Account's module of information. This is a programming deficiency that we hope Oracle will correct in the future. At this time, an employee must manually enter the correct institutional charges. This opens up the R2T4 calculation to potential human error. The overwhelming majority of institutional charges were entered appropriately and correctly.

To minimize or prevent such errors in the future, a supervisor will conduct random reviews of R2T4 calculations for accuracy to minimize future audit findings.

In regards to the student with the incorrect amount of institutional charges, the correct charges were entered into R2T4 and the student's amounts of returned funds were not affected by this miscalculation. The Financial Aid Office has recently implemented PeopleSoft. There is a R2T4 module in PeopleSoft that we will be learning to use. The Financial Aid Office has developed policies and procedures to ensure Title IV calculations are processed correctly. There is a team of three staff members assigned to assist with the monitoring of the Return to Title IV calculations.

FINDING 2011-10 - Special Tests and Provisions: Return of Title IV Funds for Withdrawn Students

Federal Programs

Department of Education & Department of Health and Human Services Student Financial Assistance Cluster Award year ended June 30, 2011

Criteria or Specific Requirement

34 CFR 690.79(c) ...if the student fails to repay a Federal Pell Grant overpayment or make arrangements satisfactory to the holder of the overpayment debt to repay the Federal Pell Grant overpayment, after the institution has taken the action required by paragraph (B) of this section, the institution must refer the overpayment to the Secretary for collection purposes in a accordance with procedures required by the Secretary. After referring the Federal Pell Grant overpayment to the Secretary under this section, the institution needs to make no further efforts to recover the overpayment.

SCHEDULE OF FINDINGS AND QUESTIONED COSTS - CONTINUED

Year ended June 30, 2011

FINDING 2011-10 - Special Tests and Provisions: Return of Title IV Funds for Withdrawn Students - Continued

Condition

At the College of Southern Nevada, we noted two instances where the amount of aid disbursed to the student that was used in the Return to Title IV calculation was adjusted for an overpayment of Pell that was not communicated to the Department of Education.

Questioned Costs

\$190

Context

During our testing at the College of Southern Nevada, we encountered two instances out of 107 students selected for Return to Title IV testing, where the College determined the student was overpaid Pell as the student failed to attend at least one of their classes causing a change in the student's enrollment status. The College performed the mandatory recalculation of Pell awarded to the student and adjusted the amount of Pell disbursed to the student in the Return to Title IV calculation but failed to report the overpayment or reported an incorrect amount of overpayment to the Department of Education when the student failed to repay the overpayment.

Effect

The College failed to report the correct amount of overpayment to the Department of Education as required by the regulations.

Cause

In one instance, the Pell adjustment was entered incorrectly on the Department of Education's Letter of Overpayment due to a typographical error. The second instance, the College simply did not send the communication to the Department of Education.

Recommendation

We recommend implementing a more comprehensive review process of the Return to Title IV form and related required communications to the Department of Education.

Views of Responsible Officials and Planned Corrective Actions (Unaudited)

CSN Response

The College of Southern Nevada (CSN) concurs with this finding. The finding is a result of an oversight by the department of Student Financial Services. Departmental procedures have been developed to address the requirement of timely notification to the Department of Education. Staff training will be conducted for all appropriate Student Financial Services personnel to ensure accuracy of calculations and that reporting is properly performed. Through the implementation of PeopleSoft, CSN is automating the Department of Education's notification process to ensure that proper and timely reporting is made. Staff will utilize greater care in data entry to ensure typographical errors are minimized.

SCHEDULE OF FINDINGS AND QUESTIONED COSTS - CONTINUED

Year ended June 30, 2011

FINDING 2011-11 - Special Tests and Provisions: Return of Title IV Funds for Withdrawn Students

Federal Programs

Department of Education & Department of Health and Human Services Student Financial Assistance Cluster Award year ended June 30, 2011

Criteria or Specific Requirement

34 CFR 668.32 (a)(1)(i) A student is eligible to received Title IV, HEA program assistance if...[They are] a regular student enrolled, or accepted for enrollment, in an eligible program at an eligible institution.

Condition

We noted that no Return of Title IV calculation was performed for an unofficially withdrawn student.

Questioned Costs

\$0

Context

Testing at College of Southern Nevada indicated no Return to Title IV was completed for a student that changed enrollment status from credit to audit for one class and unofficially withdraw from their remaining classes. The student earned greater than 60% of the Title IV funds and therefore no Title IV funds would need to be returned.

Effect

The College of Southern Nevada did not complete the Return to Title IV calculation for a withdrawn student as required by the federal regulations.

Cause

The Student Financial Aid office of the College was not aware of the need to perform the calculation and does not complete R2T4 calculations for students that change enrollment status from credit earning to audit.

Recommendation

We recommend the College develop and implement policies to ensure Return to Title IV calculations are completed for all applicable students.

Views of Responsible Officials and Planned Corrective Actions (Unaudited)

CSN Response

The College of Southern Nevada (CSN) concurs with this audit finding. CSN Student Financial Services staff were not aware of the Department of Education requirement relative to the change of a student's status from credit enrollment to audit status. The requirement of the Department of Education to have a student considered "withdrawn" from the class with the appropriate effective date is being implemented into College policies and procedures. The change in status makes the student ineligible for an award of Title IV funds if a class is not taken for credit and funding is affected consistent with the federal requirements.

CSN has revised procedures to address the requirement and will immediately implement the recalculation process beginning in Fall Semester 2011. In addition, CSN policies are being revised and updated to reflect a deadline for students to change a course from credit to audit status. Proposed dates will be closer to the start of each semester to ensure timely reporting, recalculation of eligibility, and return of funds as may be appropriate.

SCHEDULE OF FINDINGS AND QUESTIONED COSTS - CONTINUED

Year ended June 30, 2011

FINDING 2011-12 - Special Tests and Provisions: Borrower Data Transmission and Reconciliation (Direct Loan)

Federal Programs

Department of Education & Department of Health and Human Services Student Financial Assistance Cluster – CFDA 84.268 Award year ended June 30, 2011

Criteria

34 CFR 685.102(b), 685.301 and 303. Institutions must report all loan disbursements and submit required records to the Direct Loan Servicing System (DLSS) via the Common Origination and Disbursement (COD) within 30 days of disbursement (OMB No. 1845-0021). Each month, the COD provides institutions with a School Account Statement (SAS) data file which consists of a Cash Summary, Cash Detail, and (optional at the request of the school) Loan Detail records. The school is required to reconcile these files to the institution's financial records. Since up to three Direct Loan program years may be open at any given time, schools may receive three SAS data files each month. (Note: The Direct Loan School Guide describes the reconciliation process.)

The school is required to reconcile these files to the institution's financial records

Condition

The University of Nevada, Las Vegas and University of Nevada, Reno did not perform the required reconciliation of SAS data file to the Institution's financial records.

Context

Testing at the University of Nevada, Las Vegas and University of Nevada, Reno, indentified that the required reconciliation noted above was not performed during the fiscal year ending June 30, 2011.

Questioned Costs

\$0

Effect

The Universities do not comply with the specific requirements of Federal Regulation with respect to reconciling the SAS data file to the institutions' records.

Cause

At the University of Nevada, Las Vegas, due to implementation of PeopleSoft, new student financial aid system, there have been difficulties with information uploads to COD and the institution has not been able to reconciliation student financial aid system, SAS data file and general ledger system in total at any given point-in-time. The Student Financial Aid Office runs exception reports from the PeopleSoft system at least weekly, investigates, and clears exceptions but is unable to perform reconciliation in total on a monthly basis due to volume of system exceptions on a daily basis.

At the University of Nevada, Reno the reconciliation is not being performed by the University. The Student Financial Aid office runs exceptions reports from EDExpress, investigates, and clears exceptions but does not perform reconciliation in total on a monthly basis.

Recommendation

We recommend the Universities implement processes to ensure reconciliation is being performed and documented on a monthly basis.

SCHEDULE OF FINDINGS AND QUESTIONED COSTS - CONTINUED

Year ended June 30, 2011

FINDING 2011-12 - Special Tests and Provisions: Borrower Data Transmission and Reconciliation (Direct Loan) - Continued

Views of Responsible Officials and Planned Corrective Actions (Unaudited)

UNLV Response

UNLV concurs with this recommendation. The system implementation of PeopleSoft delayed account reconciliation on a consistent basis. As the PeopleSoft system became more stabilized throughout the 2010-2011 school year from programming efficiencies along with staff learning how to use the system more productively, account reconciliation has significantly improved.

Current Direct Lending account reconciliation is occurring within 30 days. Direct Loan School Account Statement Reconciliation Reports (SAS) are being reviewed and compared to institutional transactional records each week for anomalies and corrected. Historical SAS transactions are also being kept to demonstrate compliance within this area for future audit review.

UNR Response

Along with the recent implementation of PeopleSoft, the Financial Aid Office has developed a series of policies and procedures to ensure direct lending reconciliation is being performed on a monthly basis. The Financial Aid Office is now working closely with the Assistant Director of Sponsored Projects to ensure the draw downs are done on a monthly basis. The offices have developed procedures to better communicate and work together more efficiently to ensure compliance with direct lending reconciliation.

FINDING 2011-13 - Special Tests and Provisions: Eligibility Testing

Federal Programs
Department of Education
Student Financial Assistance Cluster – CFDA 84.376 and 84.063
Award year ended June 30, 2011

Criteria

34 CFR 690.6(a) states a student is eligible to receive a Federal Pell Grant for the period of time required to complete his or her first undergraduate baccalaureate course of study. 34 CFR 691.6(2)(i) states a student's eligibility to receive up to one National SMART Grant Scheduled Award as a fourth-year student, in the case of a National SMART Grant-eligible program with less than five full years of coursework, extends from the beginning of the student's fourth year until he or she completes his or her first undergraduate baccalaureate course of study.

Condition

We noted that the University of Nevada, Las Vegas had one instance where a post-baccalaureate student was awarded SMART and Pell Grants.

Context

During our testing at the University of Nevada, Las Vegas, it was noted for one of sixty students selected, disbursements of SMART and PELL Grants were made to an ineligible student due to their post-baccalaureate status.

SCHEDULE OF FINDINGS AND QUESTIONED COSTS - CONTINUED

Year ended June 30, 2011

FINDING 2011-13 - Special Tests and Provisions: Eligibility Testing - Continued

Questioned Costs \$3,028

Effect

Post-baccalaureate student was disbursed funding they were ineligible to receive.

Cause

When the PeopleSoft system was originally integrated there was no designation between post-baccalaureate and baccalaureate students. Status is now designated in the system this, but students who were not originally designated as "post-bacc" need to be manually updated by the Financial Aid Staff.

Recommendation

We recommend that the Institution correct student disbursements to ineligible students in the student financial aid system and return funds to the federal government.

Views of Responsible Officials and Planned Corrective Actions (Unaudited)

UNLV Response

UNLV agrees with this recommendation. The affected records were readjusted to remove the SMART grant and Pell grant aid from the records of the two students. Since this was a UNLV error, an institutional grant was applied to the account of both students to prevent a balance due from the student. A query was also run to determine if there were other students impacted and none were found. At this time, there are no outstanding Title IV funds which must be returned back to the U.S. Department of Education based upon this finding.

The PeopleSoft system setup has been corrected to prevent such an event from occurring in the future for the Pell Grant program. The SMART Grant program no longer exists for future years.

FINDING 2011-14 - Special Tests and Provisions: Eligibility Testing

Federal Programs

Department of Education

Student Financial Assistance Cluster - CFDA 84.376 and 84.063

Award year ended June 30, 2011

Criteria or Specific Requirement

The A-102 Common Rule and OMB Circular A-110 (2 CFR part 215) require that non-Federal entities receiving Federal awards (i.e., auditee management) establish and maintain internal control designed to reasonably ensure compliance with Federal laws, regulations, and program compliance requirements.

Condition

Testing of student eligibility at the University of Nevada, Las Vegas and the College of Southern Nevada identified two instances where the student's cost of attendance was incorrect in the calculation of eligible student financial aid.

SCHEDULE OF FINDINGS AND QUESTIONED COSTS - CONTINUED

Year ended June 30, 2011

FINDING 2011-14 - Special Tests and Provisions: Eligibility Testing - Continued

Questioned Costs

\$0

Context

For one of forty-four students selected for testing at the University of Nevada, Las Vegas and for one of twenty-one students selected for testing at the College of Southern Nevada, the amount included as the cost of attendance was incorrect.

Effect

The errors noted did not result in an over award of federal funds; however, the operating ineffectiveness of controls over this process and the incorrect application of the cost of attendance could result in a student receiving federal funds greater than their need.

Cause

The error at the University of Nevada, Las Vegas was a result of the cost of attendance defaulting to an incorrect amount due to the incorrect designation of the student's living status (on or off campus) in the student's account and the PeopleSoft system not updating the student's status from their ISIR. The error at College of Southern Nevada resulted from the student's status changing from out-of-state to in-state. The transportation budget was not changed to reflect the status change.

Recommendation

We recommend the Institutions ensure system edit checks are operating effectively and producing accurate information to avoid an over award of funds.

Views of Responsible Officials and Planned Corrective Actions (Unaudited)

UNLV Response

UNLV agrees with this recommendation. The U.S. Department of Education changed the housing field coding late after Oracle had already provided schools PeopleSoft updates to process financial aid. Oracle never changed the housing field code for schools. This housing field code should be changed within PeopleSoft for the 2012-2013 school year and this will be confirmed prior to processing.

CSN Response

The College of Southern Nevada concurs with this finding. The oversight was a result of a staff member's incorrect entry for a manual adjustment to a student's cost of attendance. Staff will utilize greater care to ensure that accurate information is posted and recorded to the system.

In the Fall Semester of 2011, CSN implemented PeopleSoft or MyCSN. With the implementation of this robust and more current student information system, processes that were previously required to be performed manually can be automated within the design and programming, and will minimize the possibility of errors and data entry mistakes.

SCHEDULE OF FINDINGS AND QUESTIONED COSTS - CONTINUED

Year ended June 30, 2011

FINDING 2011-15 - Loan Disbursement Notification Requirements (Repeat finding 2010-15)

Federal Programs
Department of Education
Student Financial Assistance Cluster - CFDA 84.032
Award year ending June 30, 2011

Criteria or Specific Requirement

Per 34 CFR 668.165, before an institution disburses program funds for any award year, the institution must notify a student of the amount of funds that the student or his or her parent can expect to receive under each program, and how and when those funds will be disbursed. If those funds include Direct Loan or FFEL Program funds, the notice must indicate which funds are from subsidized loans and which are from unsubsidized loans.

The institution must provide the notice described in writing: No earlier than 30 days before, and no later than 30 days after, crediting the student's account at the institution, if the institution obtains affirmative confirmation from the student under paragraph (a)(6)(i) of this section; or

No earlier than 30 days before, and no later than seven days after, crediting the student account at the institution, if the institution does not obtain affirmative confirmation from the student under paragraph (a)(6)(i) of this section.

Condition

We noted that the College of Southern Nevada had one instance where it failed to send the required notifications.

Questioned Costs

\$0

Context

For one of forty-two students selected for testing at the College of Southern Nevada, the required communication was not sent.

Effect

The College did not comply with the specific requirements of Federal Regulations with respect to communications with students.

Cause

The College emails the notification letters to students in batches. This letter's email batch was not sent out due to the College sending the previous day's batch of notifications a second time by mistake.

Recommendation

We recommend the College develop policies and procedures to ensure these required communications are sent to all students receiving Direct Loan funds.

SCHEDULE OF FINDINGS AND QUESTIONED COSTS - CONTINUED

Year ended June 30, 2011

FINDING 2011-15 - Loan Disbursement Notification Requirements (Repeat finding 2010-15)

- Continued

Views of Responsible Officials and Planned Corrective Actions (Unaudited)

CSN Response

The College of Southern Nevada (CSN) concurs with this finding. In the past, the process to notify students was a manual one. Prior to the implementation of the automated process (PeopleSoft or MyCSN), an error occurred whereby one daily e-mail notification transmission was duplicated the day after the original mailing, and the student notification that should have been sent on the second day was not sent at all.

With the automation of a number of manual processes in PeopleSoft or MyCSN, departmental procedures have been updated and revised to ensure that compliance with federal requirements is consistent. Once loans are awarded, the MyCSN system automatically generates an email notification to be sent out to students, which eliminates the previous error of missed or duplicated notifications.

FINDING 2011-16 - Special Tests and Provisions: Enrollment Reporting

Federal Programs
Department of Education
Student Financial Assistance Cluster – CFDA 84.268
Award year ended June 30, 2011

Criteria

Per 34 CFR 685.309, upon receipt of a student status confirmation report from the Secretary, complete and return that report to the Secretary within 30 days of receipt; and unless it expects to submit its next student status confirmation report to the Secretary within the next 60 days, notify the Secretary within 30 days if it discovers that a Direct Subsidized, Direct Unsubsidized, or Direct PLUS Loan has been made to or on behalf of a student who:

- Enrolled at that school but has ceased to be enrolled on at least a half-time basis;
- Has been accepted for enrollment at that school but failed to enroll on at least a half-time basis for the period which the loan was intended; or
- Has changed his or her permanent address.

Condition

The University of Nevada, Las Vegas had fourteen instances where student statuses reported on NSLDS "Enrollment Detail" report did not accurately reflect student's enrollment status as presented in the Student Financial Aid system.

Context

Testing at the University of Nevada, Las Vegas identified fourteen of twenty five students selected for testing where the status of "Less Than Half Time" was reported to NSLDS even though students were withdrawn from institution.

SCHEDULE OF FINDINGS AND QUESTIONED COSTS - CONTINUED

Year ended June 30, 2011

FINDING 2011-16 - Special Tests and Provisions: Enrollment Reporting - Continued

Questioned Costs

\$0

Effect

The University did not comply with the specific requirements of Federal Regulations with respect to student status communications to the Secretary.

Cause

The student enrollment status uploaded to clearinghouse was incorrectly programmed in PeopleSoft to reflect student's withdrawn status as "Less Than Half Time" instead of "Withdrawn". The Registrar's office was in the process of resolving the issue with the clearinghouse at the time of audit fieldwork.

Recommendation

We recommend the University develop policies and procedures to ensure student status changes are uploaded and reported accurately to the clearinghouse.

Views of Responsible Officials and Planned Corrective Actions (Unaudited)

UNLV Response

UNLV agrees with the recommendation. This issue was identified and resolved as of the spring 2011 semester. With the PeopleSoft system now set up to accurately reflect "withdrawn" as zero enrollment, this will no longer be a problem at UNLV.

FINDING 2011-17 - Special Tests and Provisions: Enrollment Reporting

Federal Programs

Department of Education Student Financial Assistance Cluster – CFDA 84.268 Award year ended June 30, 2011

Criteria

Per 34 CFR 685.309, upon receipt of a student status confirmation report from the Secretary, complete and return that report to the Secretary within 30 days of receipt; and unless it expects to submit its next student status confirmation report to the Secretary within the next 60 days, notify the Secretary within 30 days if it discovers that a Direct Subsidized, Direct Unsubsidized, or Direct PLUS Loan has been made to or on behalf of a student who:

- Enrolled at that school but has ceased to be enrolled on at least a half-time basis;
- Has been accepted for enrollment at that school but failed to enroll on at least a half-time basis for the period which the loan was intended; or
- Has changed his or her permanent address.

SCHEDULE OF FINDINGS AND QUESTIONED COSTS - CONTINUED

Year ended June 30, 2011

FINDING 2011-17 - Special Tests and Provisions: Enrollment Reporting - Continued

Condition

The University of Nevada, Las Vegas had nine instances where student status changes reflected on NSLDS "Enrollment Detail" were not reported within 30 days of the student's status change. The College of Southern Nevada failed to report status changes for a period in excess of 30 days November 19, 2010 to January 4, 2011.

Context

For nine of twenty five students selected for testing at the University of Nevada, Las Vegas, status for students who graduated in the fall 2010 semester (12/11/2010) were not reported to the Clearinghouse until January 31, 2011. Status changes for twenty-five students occurring at the College of Southern Nevada between November 20, 2010 and December 3, 2010 would not have been submitted to the clearinghouse within the 30-day compliance requirement.

Questioned Costs

\$0

Effect

The University did not comply with the specific requirements of Federal Regulations with respect to student status communications to the Secretary.

Cause

With the implementation of PeopleSoft, registration and student financial aid system, the University was able to have graduated students uploaded automatically to Clearinghouse. However, for students who graduated fall 2010, the upload was not sent automatically by the system as expected due to a technical error. Therefore an upload of students who graduated December 11, 2010 was then sent January 31, 2011. At the College of Southern Nevada institution, the control designed to ensure compliance with this requirement failed to operate effectively during the period and the 30-day submission did not occur.

Recommendation

We recommend the University of Nevada, Las Vegas and the College of Southern Nevada develop policies and procedures to ensure student status changes are reported in a timely manner and test the controls put in place to ensure they are operating effectively.

Views of Responsible Officials and Planned Corrective Actions (Unaudited)

UNLV Response

UNLV agrees with the recommendation. During the time period in question, the job that transmits enrollment status updates was not run within 4 weeks of Fall 2010 graduation as is normal practice (due to the transition to PS from SIS, there was a breakdown in communication and the job was not ready on time). This has been corrected. The job will now run within 30 days of graduation and again every 30 days and will be monitored to ensure that it runs according to plan. Every effort is made to report graduate eligible students in a timely manner. UNLV continues to review the degree conferral process and strives for efficiency.

SCHEDULE OF FINDINGS AND QUESTIONED COSTS - CONTINUED

Year ended June 30, 2011

FINDING 2011-17 - Special Tests and Provisions: Enrollment Reporting - Continued

Views of Responsible Officials and Planned Corrective Actions (Unaudited) - Continued

CSN Response

Prior to Fall Semester 2011, preparing enrollment reports for the Clearinghouse was a manual process that was completed at or near the time that the Clearinghouse reminder messages were received. These reports were completed by Institutional Research with the Office of the Registrar serving in a "backup" role for these data. This due date occurred during a holiday period when many staff members were on vacation and/or furlough. The oversight was discovered after the holiday, and the report was completed in January 2011.

- Corrective actions have been implemented so that this oversight will not reoccur. Effective Fall Semester 2011, the Office of the Registrar is completing enrollment reporting via PeopleSoft according to the following timeframes:
- The Registrar sets the scheduled Transmission Dates for the academic year; first transmission is completed the Friday before the semester start and then monthly thereafter until the end of the semester.

The Transmission Dates are set within the production calendar, and the National Clearinghouse also provides reminder e-mails prior to the due date.

Two processes are employed to extract the data and if any errors are encountered a report is generated. Student records are corrected if necessary, and the file is uploaded to the National Student Clearinghouse. Once the National Student Clearinghouse processes the report, an e-mail is directed to the College to confirm that the report has been received and processed.

FINDING 2011-18 - Special Tests and Provisions: Disbursements to/Behalf of the Students (Direct Loans)

Federal Programs
Department of Education
Student Financial Assistance Cluster – CFDA 84.268
Award year ended June 30, 2011

Criteria

Per 34 CFR 685.301(e), a school must submit the initial disbursement record for a loan to the Secretary no later than 30 days following the date of the initial disbursement. The school must submit subsequent disbursement records, including adjustment and cancellation records, to the Secretary no later than 30 days following the date the disbursement, adjustment, or cancellation is made.

Condition

The University of Nevada, Reno did not submit loan disbursement information to the Department of Education's Common Origination and Disbursement (COD) in a timely manner.

Context

Testing at the University of Nevada, Reno identified sixteen of twenty-two students selected for testing where the direct loan disbursement was not communicated to COD within 30 days as required by federal regulation

SCHEDULE OF FINDINGS AND QUESTIONED COSTS - CONTINUED

Year ended June 30, 2011

FINDING 2011-18 - Special Tests and Provisions: Disbursements to/Behalf of the Students (Direct Loans) - Continued

Questioned Costs

\$0

Effect

Disbursement records were not reported to the Department of Education within the required timeframe designated in the federal regulations.

Cause

Documentation of the required communication was not maintained.

Recommendation

We recommend the University develop and implement policies and procedures to ensure the required information is uploaded to COD in a timely manner and documented.

Views of Responsible Officials and Planned Corrective Actions (Unaudited)

UNR Response

With the recent implementation of PeopleSoft, a loan module is now available that will be used to send files to COD. In addition, the Financial Aid Office has developed specific policies and procedures, along with increased oversight to ensure disbursement records are sent to COD in a timely manner.

FINDING 2011-19 - Student Loan Repayments - Perkins Loans (Repeat finding 2010-09 and 2009-03)

Federal Programs
Department of Education
Student Financial Assistance Cluster – CFDA 84.038
Award year ending June 30, 2011

Criteria or Specific Requirement

34 CFR 674.43 – An institution must notify shall send a first overdue notice within 15 days after the due date for a payment if the institution has not received a payment, a request for deferment; or a request for postponement or for cancellation. If the borrower does not satisfactorily respond to the first overdue notice, the institution shall continue to contact the borrower as follows, until the borrower makes satisfactory repayment arrangements or demonstrates entitlement to deferment, postponement, or cancellation. The institution shall send a second overdue notice within 30 days after the first overdue notice is sent. The institution shall send a final demand letter within 15 days after the second overdue notice. This letter must inform the borrower that unless the institution receives a payment or a request for deferment, postponement, or cancellation within 30 days of the date of the letter, it will refer the account for collection or litigation, and will report the default to a credit bureau. If the borrower does not respond to the final demand letter within 30 days from the date it was sent, the institution shall attempt to contact the borrower by telephone before beginning collection procedures.

SCHEDULE OF FINDINGS AND QUESTIONED COSTS - CONTINUED

Year ended June 30, 2011

FINDING 2011-19 - Student Loan Repayments - Perkins Loans (Repeat finding 2010-09 and 2009-03) - Continued

Condition

We noted that the University of Nevada Reno, during its processing of Federal Perkins Loans, failed to produce and send the required notifications for overdue Perkins loans.

Context

For ten of fourteen students selected for testing at the University of Nevada Reno, we noted that the required communications were not completed timely or at all.

Questioned Costs

\$0

Effect

The University did not consistently comply with the specific requirements of Federal Regulations with respect to student loan repayments.

Cause

The notifications were not sent timely by the University.

Recommendation

We recommend the University develop policies and procedures to ensure timely notifications are sent. In addition, the University should consider reviewing overall process related to management of outstanding Perkins loans. Attention should be given to appropriate ownership and monitoring controls for the overall process.

Views of Responsible Officials and Planned Corrective Actions (Unaudited)

UNR Response

The Manager of Student Accounts and two Loan Office staff members have documented the required policies and procedures noted above to ensure that notifications will be generated in a timely manner. Crosstraining between these two staff members has been conducted and a scheduling mechanism has been put into place to ensure that these duties will be carried out in a timely manner and can be completed by either of the employees in the Loan Office independently. A monthly meeting with the Manager of Student Accounts and the Loan Office employees will be held to evaluate progress.

FINDING 2011-20 - Student Loan Repayments - Perkins Loans (Repeat finding 2010-10)

Federal Programs

Department of Education

Student Financial Assistance Cluster - CFDA 84.038

Award year ending June 30, 2011

Criteria or Specific Requirement

Per 34 CFR 674.45, the institution, as part of the collection activities, must provide the borrower with information on the availability of the Student Loan Ombudsman's office.

SCHEDULE OF FINDINGS AND QUESTIONED COSTS - CONTINUED

Year ended June 30, 2011

FINDING 2011-20 - Student Loan Repayments - Perkins Loans (Repeat finding 2010-10) - Continued

Condition

We noted that the University of Nevada Reno maintained no documented communication with borrowers informing them of the Student Loan Ombudsman's office.

Questioned Costs

\$0

Context

For ten of fourteen students selected for testing, there was no documentation of communication with the borrower informing them of the Student Loan Ombudsman's office.

Effect

The University does not consistently comply with the specific requirements of Federal Regulations with respect to student loan repayments.

Cause

University did not start including the communication in the overdue notices until June 2011.

Recommendation

We recommend the University review borrower communication requirements related to student loan repayments and adequately train the loan processing staff.

Views of Responsible Officials and Planned Corrective Actions (Unaudited)

UNR Response

The University agrees with this finding. The Loan Office employees had not followed through with the implementation of the revised letters in a timely manner. The Manager of Student Accounts will review the communication requirements annually, conduct a review of our business practices, make updates per regulation changes, and conduct training with the loan department personnel. On a quarterly basis the Manager of Student Accounts will review a sample of loan files to ensure they contain documented communication notifying students of the Student Loan Ombudsman's office.

FINDING 2011-21 - Student Loan Repayments - Perkins Loans (Repeat finding 2010-11)

Federal Programs

Department of Education

Student Financial Assistance Cluster – CFDA 84.038

Award year ending June 30, 2011

Criteria or Specific Requirement

Per 34 CFR 674.45, if a borrower does not respond to the final demand letter or the following telephone contact, the institution shall engage a collection firm to collect the account. If the collection firm does not succeed in converting the account to regular payment status within twelve months, the institution shall place the account with a different firm.

SCHEDULE OF FINDINGS AND QUESTIONED COSTS - CONTINUED

Year ended June 30, 2011

FINDING 2011-21 - Student Loan Repayments - Perkins Loans (Repeat finding 2010-11) - Continued

Condition

We noted the University of Nevada Reno did not attempt to collect using institutional personnel or a collection firm in a timely manner

Questioned Costs

\$0

Context

For eight of fourteen loans in default for more than twelve months, we noted that the University did not attempt to collect using a collection firm until April 2011.

Effect

The University does not comply with the specific requirements of Federal Regulations with respect to collection efforts.

Cause

University staff re-performed overdue notice process, by sending the three overdue notices and calling the borrower prior to sending defaulted loans to collections, which prolonged the collections process.

Recommendation

We recommend the University dedicate additional resources to monitor borrower loan status to help ensure compliance with the Federal Regulations as they relate to collection proceedings.

Views of Responsible Officials and Planned Corrective Actions (Unaudited)

UNR Response

The Loan Office had a long term employee leave during the summer of 2010. Due to the lengthy hiring process, a replacement for this position was not in place until late October. At this point, the Manager of Student Accounts made the managerial decision to start the entire collection process over to ensure that all communications were generated and all call attempts were made prior to sending these accounts to collections. The accounts were already out of compliance with regards to the time frame of the due diligence process and being sent to collections. However, by starting the communication process from the beginning, we ensured that the correct communications (letters and calls) were in fact performed prior to sending borrowers to collections. This decision was made to avoid having exceptions in this area. As a result, all letters and communications were sent to these students prior to being sent to collections and we were able to collect on some of the accounts in the process.

The Loan Office has developed a checklist with all required steps for past due loans. The Manager of Student Accounts will perform a monthly review of delinquent loan files to ensure the required collection proceedings are being followed.

SCHEDULE OF FINDINGS AND QUESTIONED COSTS - CONTINUED

Year ended June 30, 2011

FINDING 2011-22 - Student Loan Repayments - Perkins Loans

Federal Programs
Department of Education
Student Financial Assistance Cluster – CFDA 84.038
Award year ending June 30, 2011

Criteria or Specific Requirement

Per 34 CFR 674.45, if a borrower does not respond to the final demand letter or the following telephone contact, the institution shall engage a collection firm to collect the account. If the collection firm does not succeed in converting the account to regular payment status within twelve months, the institution shall place the account with a different firm.

Condition

We noted the University of Nevada Reno engaged a collection firm for a period longer than federal regulation designated period of 12 months.

Questioned Costs

\$0

Context

For three of fourteen loans selected for testing at the University of Nevada, Reno, we noted that the loans were held with a collection agency for a 24-month period.

Effect

The University does not comply with the specific requirements of Federal Regulations with respect to collection efforts.

Cause

University staff did not receive notification from the collection agency at the end of the 12-month collection period stating the agency was unable to collect on these borrowers, as the notification was emailed to a former employee's address. Therefore no collection attempts were made for an additional twelve-month period until the University inquired about missing notifications.

Recommendation

We recommend the University dedicate additional resources to monitor borrower loan status to help ensure compliance with the Federal Regulations as they relate to collection proceedings.

Views of Responsible Officials and Planned Corrective Actions (Unaudited)

UNR Response

This finding is the result of the collection agencies still having the previous employee's contact information in their system. All collection agencies have now been updated with the new contact information of both Loan Office employees to ensure that the Loan Office receives the notifications sent from the agencies.

In addition, the loan personnel are proactively running reports now to determine when an account should be returned from a collection agency and contacting the collection agency to either confirm if the account is in regular repayment status or to recall the loan if a payment agreement has not been achieved.

SCHEDULE OF FINDINGS AND QUESTIONED COSTS - CONTINUED

Year ended June 30, 2011

FINDING 2011-23 - Student Loan Repayments - Perkins Loans (Repeat finding 2010-13)

Federal Programs
Department of Education
Student Financial Assistance Cluster – CFDA 84.038
Award year ending June 30, 2011

Criteria or Specific Requirement

Per 34 CFR 674.42, an institution must ensure that exit counseling is conducted with each borrower either in person, by audiovisual presentation, or by interactive electronic means. The institution must ensure that exit counseling is conducted shortly before the borrower ceases at least half-time study at the institution.

Condition

We noted the University of Nevada Reno failed to send exit counseling material within 30 days of learning that the borrower's student status changed as required by federal regulation.

Questioned Costs

\$0

Context

For seven of forty-three borrowers selected for testing at the University of Nevada, Reno, we noted that the required materials were not sent in a timely manner.

Effect

The University did not provide the required exit counseling

Cause

The exit counseling materials for students that graduated in December 2009 were not sent within the 30 day limit.

Recommendation

We recommend the University monitor loans more closely in an effort to ensure compliance with Federal Regulations.

Views of Responsible Officials and Planned Corrective Actions (Unaudited)

UNR Response

The Loan Office employees will run a report in October and February after the last date to withdraw from courses and in November and March of each year to determine graduating students and students who are no longer enrolled at the University. The loan personnel will send out letters to each student requesting the student to come in to complete their exit interview. The loan personnel will conduct the exit counseling in person with the borrower and will have the borrower sign and date the Exit Interview verification form and file the original in the borrowers file. If no response is received from the student by the end of December, for the fall semester, or May, for the spring semester, the loan personnel will mail the exit interview material to the last known address of borrower and document when and where sent.

The Manager of Student Accounts will be responsible for providing oversight of this process to ensure that accounts are being reviewed for attendance requirements and that the Exit Interviews are being conducted as required.

SCHEDULE OF FINDINGS AND QUESTIONED COSTS - CONTINUED

Year ended June 30, 2011

FINDING 2011-24 - Student Loan Repayments - Perkins Loans (Repeat finding 2010-14)

Federal Programs
Department of Education
Student Financial Assistance Cluster – CFDA 84.038
Award year ending June 30, 2011

Criteria or Specific Requirement

Per 34 CFR 674.42, the institution shall contact the borrower for the first time ninety days after the commencement of any grace period. The institution shall at this time remind the borrower of his or her responsibility to comply with the terms of the loans and shall send the borrower information about the total amount remaining outstanding on the loan, including principal and interest, and the date and amount of the next required payment.

Condition

We noted one instance where the University of Nevada Reno acting as the loan processor for Truckee Meadows Community College (TMCC) failed to send 90-day and 150-day communications as a result of untimely student status reporting by TMCC.

Questioned Costs

\$0

Context

For one of forty-three borrowers selected for testing, we noted the required communications were not sent.

Effect

The University established the appropriate nine-month grace period of June 1, 2010 to March 1, 2011. However, due to the timing of the institution's determination of the students status change, the 90-day and 150-day grace period notices were not communicated.

Cause

The borrower's loan was deferred due to the student being enrolled in another institution (TMCC), however, the student withdrew from TMCC in May 2010. UNR, however, was not notified until October 2010 by the Clearinghouse as the status change was not uploaded by TMCC to NSLDS until October 2010 as well.

Recommendation

We recommend that Truckee Meadows Community College report student status changes to NSLDS timely in order to ensure that required student loan communications occur as required.

SCHEDULE OF FINDINGS AND QUESTIONED COSTS - CONTINUED

Year ended June 30, 2011

FINDING 2011-24 - Student Loan Repayments - Perkins Loans (Repeat finding 2010-14) - Continued

Views of Responsible Officials and Planned Corrective Actions (Unaudited)

TMCC Response

Clearinghouse reporting is performed in PeopleSoft out of the Student Records module, and the delivered PeopleSoft Clearinghouse reporting was not functional and required a modification. TMCC reported the student to the Clearinghouse at the end of Spring 2010 on May 27, 2010. At this time the reporting was still performed via the former SIS process. The Fall 2010 Reporting Period was the first time Clearinghouse reporting was performed via the required modification to PeopleSoft. The modification was not completed and installed in PeopleSoft by the normal reporting date of September 7, 2010. The first date we were able to run the Clearinghouse process correctly in PeopleSoft was October 7, 2010.

Planned Corrective Action: This was a one-time occurrence and the Clearinghouse reporting is performed as scheduled and according to federal regulations.

FINDING 2011-25 - Reporting (Repeat finding 2010-01 and 2009-4)

Federal Programs

Research and Development Cluster

University of Nevada, Las Vegas: CFDA 81.000 (Award 81840-001-10).

Desert Research Institute: CFDA 11.431 (Award NA07OAR4310462); CFDA 10.652 (Award 08-DG-11272170-004).

Criteria

OMB Circular A-110, Subpart C, .51(b) and .52(1) outlines the requirements for submission of performance reports. Performance reports "shall be due 90 calendar days after the grant year: quarterly or semi-annual reports shall be due 30 days after the reporting period." Filing requirements can also be indicated either as a general requirement by the granting agency or specifically in the grant award document.

Condition

We noted that the Desert Research Institute and the University of Las Vegas are not filing technical reports timely.

Context

Testing at the Desert Research Institute identified two out of nine technical reports tested were filed late.

Testing at the University of Nevada Las Vegas identified one out of five technical report tested were filed late.

Questioned Costs

\$0

Effect

Failure to submit required reports timely could potentially cause delay or elimination of federal funding.

Cause

The responsible party did not prepare and submit the report prior to deadline.

SCHEDULE OF FINDINGS AND QUESTIONED COSTS - CONTINUED

Year ended June 30, 2011

FINDING 2011-25 - Reporting (Repeat finding 2010-01 and 2009-4) - Continued

Recommendation

We recommend that the Institutions educate those responsible for filing technical and financial reports noting that the lack of timely filing of reports could lead to a delay in reimbursement of grant funds, or a possible loss or non-renewal of the grant.

Views of Responsible Officials and Planned Corrective Actions (Unaudited)

UNLV Response

UNLV has procedures in place to track the timeliness of technical report submission and we will continue to educate faculty regarding the importance of fulfilling our reporting requirements. We successfully implemented a reporting policy November 2010 to increase reporting compliance. The policy includes sending notifications indicating failing to submit reports is a serious issue and can threaten future funding, escalating communications to include Chairs and Deans, and suspending new account set up for principal investigators that have seriously delinquent reports until they fulfill the reporting requirements. In regard to the late report noted, OSP notified the principal investigator of the required report and the importance of fulfilling reporting requirements. The report was submitted shortly thereafter, although it was after the deadline.

DRI Response

DRI continues to emphasize the need to file technical reports timely. We have discussed with the Principal Investigators responsible for the late filing the consequences of filing these late reports, including future personnel action.

As part of our commitment to proper management of grants and contracts, DRI has purchased the ARGIS system, an electronic research administration system for grants and contracts. Part of the system includes a systemic notification and reporting system for when reports are due, when they are late, and provides for additional follow up by all levels of management to control this important area. This feature will reduce or eliminate late technical reports. Implementation of the system is scheduled for approximately spring 2012.

FINDING 2011-26 - Equipment and Real Property Management

Federal Programs

Research and Development Cluster

University of Nevada, Las Vegas: CFDA 47.074 (Award IOS-0719551); CFDA 81.046 (Award 30451-32).

Criteria

OMB Circular A-110, Subpart C, .34(f)(1)(ix) outlines property management standards for equipment acquired with federal funds. Among other records, it states "equipment records shall be maintained accurately and shall include" the "date of disposal". In addition, Subpart C, .34 (g) states, when the recipient no longer needs the equipment, the equipment may be used for other activities in accordance with the following standards. For equipment with a current per unit fair market value of \$5000 or more, the recipient may retain the equipment for other uses provided that compensation is made to the original Federal awarding agency or its successor. The amount of compensation shall be computed by applying the percentage of Federal participation in the cost of the original project or program to the current fair market value of the equipment. If the recipient has no need for the equipment, the recipient shall request disposition instructions

SCHEDULE OF FINDINGS AND QUESTIONED COSTS - CONTINUED

Year ended June 30, 2011

FINDING 2011-26 - Equipment and Real Property Management - Continued

Criteria - Continued

from the Federal awarding agency. The Federal awarding agency shall determine whether the equipment can be used to meet the agency's requirements. If no requirement exists within that agency, the availability of the equipment shall be reported to the General Services Administration by the Federal awarding agency to determine whether a requirement for the equipment exists in other Federal agencies. The Federal awarding agency shall issue instructions to the recipient no later than 120 calendar days after the recipient's request and the following procedures shall govern.

Condition

We noted that the University of Nevada, Las Vegas did not consistently fulfill these requirements.

Context

Testing at the University of Nevada, Las Vegas identified two equipment disposals out of fifteen tested that may have required communication to the Federal awarding agency. Upon further investigation, it was determined that the equipment had not been actually disposed of and that the equipment records were not accurate.

Questioned Costs

\$0

Effect

The compliance requirement to maintain accurate equipment inventory records was not achieved for certain items.

Cause

The responsible parties failed to identify equipment that was still on property and recorded the items as disposals.

Recommendation

We recommend the Institution evaluate its current process and procedures for equipment and real property management to better incorporate review procedures and ensure accurate records for equipment.

Views of Responsible Officials and Planned Corrective Actions (Unaudited)

UNLV Response

UNLV agrees with this recommendation. Per NSHE Policy each department has custodial responsibility for all equipment within its jurisdiction. Each department is also responsible for reporting all additions, deletions, and material changes in condition of equipment within their unit, to the respective Property Control department.

It should be noted that in each case of the equipment that was recorded as disposed of the department head, through the department's annual inventory process has identified the equipment as being disposed of. In order to help mitigate these misstatement and to assist the departments more effectively, property control has modified the current inventory reconciliation procedures to allow the department to clearly identify the status of the equipment upon completion of the annual reconciliation process.

SCHEDULE OF FINDINGS AND QUESTIONED COSTS - CONTINUED

Year ended June 30, 2011

FINDING 2011-26 - Equipment and Real Property Management - Continued

Views of Responsible Officials and Planned Corrective Actions (Unaudited) - Continued

UNLV Response - Continued

UNLV property records identify federally funded equipment, but to improve upon monitoring and reporting of disposals/transfers of federally funded equipment, UNLV has modified its current workflow for the process used to declare surplus property. UNLV uses a Property Movement Request (PMR) form that the end user must complete to declare equipment as surplus property. An extra step was added to the process to allow the end user to identify whether or not the equipment was funded from a federal grant and to declare the fair market value (FMV) of the equipment. If the equipment is declared to have a FMV of over \$5000 than a notification is forwarded to OSP for further review to ensure the proper compensation is returned to the Federal awarding agency or is successor.

FINDING 2011-27 – Cash Management

Federal Program
Department of Education
Adult Education State Grant Program, CFDA 84.002.
Award year ending June 30, 2011

Criteria

Part III, Section C, Cash Management, of the 2011 A-133 Compliance Supplement states that recipients and subrecipients must adhere to the U.S. Department of the Treasury regulations at 31 CFR part 205, which implements the Cash Management Improvement Act. This requires State recipients to have an agreement that prescribes specific methods for drawing Federal funds for selected large programs. Programs, such as Adult Education, which are not covered by the Treasury-State Agreement, are required to adhere to the procedures prescribed by the Treasury in Subpart B of 31 CFR part 205. Section 205.33 states that the time between the drawdown of Federal funds from the Federal government and their disbursement for Federal program purposes must be minimized. The disbursement must be timed to be in accord with the actual, immediate cash requirements. The timing and amount of funds transfers must be as close as is administratively feasible to the actual cash outlay for direct program costs and the proportionate share of any allowable indirect costs.

Condition

We noted that the College of Southern Nevada completed only one drawdown on May 6, 2011 for the fiscal year ended June 30, 2011. This drawdown requested funds in excess of expenditures to date as well as funds in excess of actual expenditures incurred through June 30, 2011.

Context

College of Southern Nevada did not adhere to applicable cash management requirements.

Questioned Costs

\$0

Effect

The Federal Agency disbursed funds prior to the actual, immediate cash requirements of the program.

SCHEDULE OF FINDINGS AND QUESTIONED COSTS - CONTINUED

Year ended June 30, 2011

FINDING 2011-27 - Cash Management - Continued

Cause

The responsible party was unaware of the requirement to minimize the time between the drawdown of Federal Funds and the expenditures of those funds.

Recommendation

We recommend the Institution train those responsible for leading the adult education program and those responsible for the drawdown of Federal Funds about the applicable cash management requirements.

Views of Responsible Officials and Planned Corrective Actions (Unaudited)

CSN Response

The College of Southern Nevada (CSN) concurs with this finding. CSN will review with those personnel responsible for leading the adult education program and personnel responsible for the draw down of federal funds the applicable cash management requirements. Staff will work to ensure that draw downs more closely align with cash outlays.

STATUS OF PRIOR YEAR FINDINGS AND QUESTIONED COSTS

Year ended June 30, 2011

FINDING 2010-01 – Reporting

Federal Programs

Research and Development Cluster

University of Nevada, Reno: CFDA 47.041 (Award 650935); CFDA 43.001 (Award NNG05Q32G); CFDA 10.652 (Award 08-JV-11052007-117); CFDA 81.049 (DE-FG02-04ER63819).

University of Nevada, Las Vegas: CFDA 43.001 (Award NNG05GC22G).

Desert Research Institute: CFDA 15.507 (Award 06FC811245); CFDA 47.041 (Award CMS-0626485); CFDA 15.DAV (Award J8R07060005); CFDA 47.050 (Award EAR-0840171).

Criteria

OMB Circular A-110, Subpart C, .51(b) and .52(1) outlines the requirements for submission of performance reports. Performance reports "shall be due 90 calendar days after the grant year: quarterly or semi-annual reports shall be due 30 days after the reporting period." Filing requirements can also be indicated either as a general requirement by the granting agency or specifically in the grant award document.

Condition

We noted that the Desert Research Institute, University of Nevada, Reno, and University of Nevada, Las Vegas are not filing technical and financial reports timely.

Context

Testing at the University of Nevada, Reno identified four out of five technical reports tested were filed late. Testing at the University of Nevada, Las Vegas identified one out of five technical report tested were filed late.

Testing at the Desert Research Institute identified four out of ten technical reports tested were filed late.

Questioned Costs

\$0

Effect

Failure to submit required reports timely could potentially cause delay or elimination of federal funding.

Cause

The responsible party did not prepare and submit the report prior to deadline.

Recommendation

We recommend that the Institutions educate those responsible for filing technical and financial reports noting that the lack of timely filing of reports could lead to a delay in reimbursement of grant funds, or a possible loss or non-renewal of the grant.

STATUS OF PRIOR YEAR FINDINGS AND QUESTIONED COSTS - CONTINUED

Year ended June 30, 2011

FINDING 2010-01 - Reporting - Continued

Views of Responsible Officials and Planned Corrective Actions (Unaudited)

UNR Response

We agree with the finding. It is part of the mandatory training for principal investigators (PIs) to emphasize the need to file timely technical reports. It is the procedure of OSP to send an automatic email notification to the PI approximately 45 days prior to the end date of the grant to remind them of the technical report requirements. The UNR Sponsored Projects Office continues to manually review and send additional requests as part of the close-out process if the report has not been submitted. If a technical report is not received, OSP continues to follow up until received or verified received by the granting agency.

UNLV Response

UNLV has procedures in place to track the timeliness of technical report submission and we will continue to inform faculty of the importance of fulfilling our reporting requirements. We are implementing a new policy effective 11/16/10 to increase reporting compliance. The new policy includes sending notifications indicating failing to submit reports is a serious issue and can threaten future funding, escalating communications to include Chairs and Deans, and suspending new account set up for principal investigators that have seriously delinquent reports until they fulfill the reporting requirements. In regard to the late report noted, OSP notified the principal investigator of the required report and continued to follow up regularly to convey the importance of reporting and promote compliance, and the report was submitted albeit after the deadline.

DRI Response

DRI continues to emphasize the need to file technical reports timely. We have discussed with the Principal Investigators responsible for the late filing the consequences of filing these late reports, including future personnel action. As part of our commitment to proper management of grants and contracts, DRI has purchased the ARGIS system, an electronic research administration system for grants and contracts. Part of the system includes a systemic notification and reporting system for when reports are due, when they are late, and provides for additional follow up by all levels of management to control this important area. This feature will reduce or eliminate late technical reports. Implementation of the system is scheduled for approximately July 2011.

Status

Repeat finding 2011-25.

FINDING 2010-02 – Subrecipient Monitoring

Federal Programs

Research and Development Cluster

University of Nevada, Reno: CFDA 10.001 (Award 58-5360-8-430); CFDA 47.041 (Award CMS-0530737); CFDA 93.262 (Award 5R01OH007803-06 REV); CFDA 93.855 (5R01AI059348-05); CFDA 93.866 (Award CTA-62-00-ADNI); CFDA 10.200 (Award 2009-34631-19807).

University of Nevada, Las Vegas: CFDA 81.087 (Award RF-06-ESN2-001); CFDA 81.113 (Award RF-06-OATS-001).

Desert Research Institute: CFDA 10.652 (Award 08-DG-11272170-005); CFDA 47.078 (Award ANT-0440817).

STATUS OF PRIOR YEAR FINDINGS AND QUESTIONED COSTS - CONTINUED

Year ended June 30, 2011

FINDING 2010-02 - Subrecipient Monitoring - Continued

Criteria or Specific Requirement

Per the 2010 OMB Compliance Supplement; part (3); subpart (M), pass-through entities are required to ensure that the required subrecipient audits were completed. For subrecipients that are not required to submit a copy of the reporting package to a pass-through entity because there were "no audit findings" (i.e., because the schedule of findings and questioned costs did not disclose audit findings relating to the Federal awards that the pass-through entity provided and the summary schedule of prior audit findings did not report the status of audit findings relating to Federal awards that the pass-through entity provided, as prescribed in OMB Circular A-133 §___320(e)), the pass-through entity may use the information in the Federal Audit Clearinghouse (FAC) database as evidence to verify that the subrecipient had "no audit findings" and that the required audit was performed. This FAC verification would be in lieu of reviewing submissions by the subrecipient to the pass-through entity when there are no audit findings.

Condition

We noted that the Desert Research Institute, University of Nevada, Reno, and University of Nevada, Las Vegas did not verify the accuracy of the audit information submitted by subrecipients.

Context

Testing at the Desert Research Institute identified two of five subrecipients were not verified against the FAC. Testing at the University of Nevada, Reno identified six of eight subrecipients were not verified against the FAC. Testing at the University of Nevada, Las Vegas identified two of three subrecipients were not verified against the FAC.

Effect

Failure to verify statements of compliance made by subrecipients could result in material non-compliance with grant requirements and loss of grant funding by the Universities noted above.

Cause

The responsible parties were not aware of the additional requirements to verify the accuracy of the subrecipient audit information.

Recommendation

We recommend the Institutions implement processes to verify the accuracy of subrecipient audit information received and to document the verification took place.

Views of Responsible Officials and Planned Corrective Actions (Unaudited)

UNR Response

We agree that the University should verify the accuracy of sub-recipient audit information and document that process. We do that by requesting copies of A-133 audit reports from all sub-recipients. That process is as follows: The University sends out notices to all sub-recipients and maintains an Excel spreadsheet of A-133 reports returned and follows up with additional requests if needed. If a report is not received, UNR will follow up with the Federal Audit Clearinghouse database to verify the sub-recipient's response and notate this information in the spreadsheet.

STATUS OF PRIOR YEAR FINDINGS AND QUESTIONED COSTS - CONTINUED

Year ended June 30, 2011

FINDING 2010-02 - Subrecipient Monitoring - Continued

Views of Responsible Officials and Planned Corrective Actions (Unaudited) - Continued

UNLV Response

UNLV is in the process of enhancing existing practices to assure the accuracy of the audit information submitted by subrecipients is verified and documented to assure subrecipient monitoring compliance. Current processes require the subrecipient to complete and sign an annual A-133 Audit certification indicating whether or not they are subject to the Audit, and if so whether or not they had any findings. The certification is retained for documentation purposes. Additional procedures have been implemented to verify the accuracy of the certification. Effective immediately verification will be completed via the Federal Audit Clearinghouse (FAC) database at http://harvester.census.gov/fac/. The website verification will be printed and filed for documentation purposes. If discrepancies exist between the FAC and the certification document, clarification and additional documentation will be requested from the subrecipient.

DRI Response

DRI has developed a process to document the requested audit information from the subrecipient by recording the information request in a log, when the reply was sent and received, whether we received a copy of the audit or have an electronic link, determination of any findings or material weaknesses, and document any needed follow-up in the project file.

Status

Corrective action taken.

FINDING 2010-03 - Equipment and Real Property Management

Federal Programs

Research and Development Cluster

University of Nevada, Las Vegas: CFDA 93.887 (Award C76HF10910).

Criteria

OMB Circular A-110, Subpart C, .34(f)(1)(viii) outlines property management standards for equipment acquired with federal funds. Amount other records, it states "equipment records shall be maintained accurately and shall include" the "unit acquisition cost".

Condition

We noted that the University of Nevada, Las Vegas did not consistently fulfill this requirement.

Context

Testing at the University of Nevada, Las Vegas identified two equipment purchases out of twenty four tested that, while accurately recorded in expenditures, were not accurately recorded within the University's equipment subsidiary ledger.

Questioned Costs

\$0

Effect

The compliance requirement to maintain equipment records at unit acquisition cost in the equipment inventory records was not achieved for certain items.

STATUS OF PRIOR YEAR FINDINGS AND QUESTIONED COSTS - CONTINUED

Year ended June 30, 2011

FINDING 2010-03 - Equipment and Real Property Management - Continued

Cause

The responsible party failed to record a trade discount for one asset, while the other was recorded at the purchase order price rather than the invoice cost.

Recommendation

We recommend the Institution evaluate its current process and procedures for equipment and real property management to better incorporate review procedures for lower cost items.

Views of Responsible Officials and Planned Corrective Actions (Unaudited)

UNLV Response

UNLV's procedures for tagging equipment are such that whenever possible, equipment is tagged prior to the equipment leaving the Receiving Department. While this process provides an efficient control for ensuring all equipment received is inventoried, this also often results in the equipment being tagged and inventoried prior to receiving the vendor invoice. As a result, historically, the inventory control staff have relied on purchase order data when recording the cost of inventoried equipment which may result in minor discrepancies between inventoried cost and final actual invoiced cost. To further reduce the possibility of discrepancies within the resource constraints of the property inventory process, the inventory control staff has revised its procedure to use invoice data whenever available at the time equipment is recorded in the inventory system.

Status

Corrective action taken.

FINDING 2010-04 – Eligibility

Federal Programs
Department of Education
Student Financial Assistance Cluster
Award year ended June 30, 2010

Criteria

In order to ensure compliance with the student Eligibility requirements associated with the Student Financial Aid (SFA) cluster, (34 CFR parts 600 and 668-691) institutions are required to maintain an internal control environment which supports such compliance.

Condition

At UNLV, we noted the following as it relates to the Rebel Aid application over financial aid eligibility configuration: a lack of segregation of duty controls for security administration and program maintenance personnel; and a lack of security administration controls around restricting access.

Context

Internal control testing of IT controls over Student Financial Aid indicated significant control deficiencies in internal controls over the Rebel Aid application.

Effect

The internal control issues noted may give risk to non-compliance which could impact the SFA cluster at UNLV.

STATUS OF PRIOR YEAR FINDINGS AND QUESTIONED COSTS - CONTINUED

Year ended June 30, 2011

FINDING 2010-04 - Eligibility - Continued

Cause

The Associate Director of Applications Development for the Rebel Aid application performs security administration and program maintenance duties. The Scholarship Coordinator, Associate Director of Processing, and Program Officer all have access to modifying the Rebel Aid database through an MS Access ODBC connection set up for querying purposes. Security Administration and Program Maintenance policies and procedures are also not formally in place for the Rebel Aid application.

Recommendation

We are aware that the Rebel Aid application has been retired subsequent to June 30, 2010. However, we recommend that future financial aid programs should: enforce segregation of duties between program maintenance and security administration roles; limit database access for business user accounts to "Read Only;" and should have formal policies and procedures defined.

Views of Responsible Officials and Planned Corrective Actions (Unaudited)

UNLV Response

The segregation of duties and access to financial aid data is corrected within the PeopleSoft system. Access to financial aid data within the PeopleSoft system is limited to the business process role (segregation of duties) of the user. Access can be limited to view, update and correct history. Access to the PeopleSoft system and maintenance is set up via Application Security. Application Security provides an added layer of scrutiny to ensure any access allowed to the PeopleSoft system is appropriate according to the user role within respective job duties.

Status

Repeat finding 2011-02.

FINDING 2010-05 - Special Tests and Provisions: Return of Title IV Funds for Withdrawn and Unofficially Withdrawn Students

Federal Programs

Department of Education Student Financial Assistance Cluster Award year ended June 30, 2010

Criteria

34 CFR 668.22(l)(2) requires that for purposes of determining the amount of Title IV funds to be returned upon withdrawal of a student, the period of enrollment is the academic period established by the institution for which institutional charges are generally assessed.

Condition

We noted that the College of Southern Nevada had used multiple dates for the end of a semester when calculating returns.

Context

Testing at the College of Southern Nevada indicated that when calculating the percentage of aid to be returned, the student financial assistance office used dates when classes ended, rather than the official semester end date for 23 of 58 students selected for testing. In discussion with the Director of Student Financial Services, it was indicated this finding was widespread.

STATUS OF PRIOR YEAR FINDINGS AND QUESTIONED COSTS - CONTINUED

Year ended June 30, 2011

FINDING 2010-05 - Special Tests and Provisions: Return of Title IV Funds for Withdrawn and Unofficially Withdrawn Students - Continued

Questioned Costs \$1,275

Effect

Title IV funds to be returned were calculated incorrectly.

Cause

Personnel responsible for completion of the calculation had been using the class end date recorded in the Institution's student database, rather than the official semester end date. The end dates in the student database were improperly recorded by department officials at the Institution.

Recommendation

We recommend the Institution re-compute student returns for all applicable students, and implement a more comprehensive review process.

Views of Responsible Officials and Planned Corrective Actions (Unaudited)

CSN Response

The College of Southern Nevada concurs with this recommendation. Student Financial Services reviewed and identified all of the affected records and re-computed the Return to Title IV calculations as appropriate. The College identified that 747 records were reviewed and recalculated.

Staff from the Registrar's and Student Financial Services' Offices identified the fact that an academic department loaded the course schedules with the last class meeting date rather than by using the end of the academic semester date. Information meetings were conducted with the appropriate academic dean and department chairs, and procedures have been developed to ensure that the official semester dates, as published by the Registrar, are utilized.

Additionally, staff members from the Registrar's Office conduct edit checks of the Course Schedule after it is uploaded, but prior to its publication, to ensure that the official dates are utilized. They will continue this procedure until such time as the Peoplesoft system is implemented. Peoplesoft has been configured so that the unintended use of incorrect dates will be eliminated.

Status

Corrective action taken.

FINDING 2010-06 - Special Tests and Provisions: Return of Title IV Funds for Withdrawn and Unofficially Withdrawn Students

Federal Programs
Department of Education
Student Financial Assistance Cluster
Award year ended June 30, 2010

STATUS OF PRIOR YEAR FINDINGS AND QUESTIONED COSTS - CONTINUED

Year ended June 30, 2011

FINDING 2010-06 - Special Tests and Provisions: Return of Title IV Funds for Withdrawn and Unofficially Withdrawn Students - Continued

Criteria

34 CFR 668.22(f)(2)(i) requires that for purposes of determining the amount of Title IV funds to be returned, the total number of calendar days in a period of enrollment includes all days within the period, except that scheduled breaks of at least five consecutive days are excluded from the total number of calendar days in a period of enrollment and the number of calendar days completed in that period.

Condition

We noted that the University of Nevada, Reno did not exclude the full number of days for spring break in either the period of enrollment or the number of calendar days completed in the period.

Context

Testing at the University of Nevada, Reno identified a systemic error in all spring 2010 return of Title IV calculations. The Institution excluded only five days for spring break, rather than the official nine days stated in the Institution's course catalog. This lead to incorrect return to Title IV calculations for 32 of 74 students selected for testing.

Questioned Costs

\$746

Effect

Since the Institution did not initially correctly calculate funds to be returned, these additional amounts needed to be returned after the end of the semester.

Cause

The Student Financial Assistance office simply used a standard five day spring break rather than the official scheduled break.

Recommendation

Prior to the start of each semester, the student financial assistance office should review the academic calendar and ensure that staff are properly informed of the requirements when calculating funds to be returned.

Views of Responsible Officials and Planned Corrective Actions (Unaudited)

UNR Response

We agree with the finding and have established the following process. The Office of Admissions and Records establishes the Academic Calendar each year. The Financial Aid Office will use this calendar to ensure the correct calendar days are used for Spring Break in the Return to Title IV calculations. When the Academic Calendar is posted, the Assistant Director of Financial Aid will print off the Academic Calendar and meet with the Director of Financial Aid to complete the set-up in the Department of Education Return to Title IV calculations.

Status

Corrective action taken.

STATUS OF PRIOR YEAR FINDINGS AND QUESTIONED COSTS - CONTINUED

Year ended June 30, 2011

FINDING 2010-07 - Special Tests and Provisions: Return of Title IV Funds for Withdrawn Students

Federal Programs
Department of Education
Student Financial Assistance Cluster
Award year ending June 30, 2010

Criteria or Specific Requirement

Per 34 CFR 668.22(j)(1), an institution must return the amount of Title IV funds for which it is responsible as soon but no later than 45 days after the date of the institution's determination that the student withdrew.

Condition

During our testing of student files at the University of Nevada, Reno we noted instances where funds were not returned within 45 days after the date of the Institution's determination that the student withdrew.

Questioned Costs

\$0

Context

The University of Nevada, Reno had two instances out of a sample of 74 that were not returned within the 45 day requirements.

Effect

Title IV funds required to be returned to the Department of Education were returned but not within the required timeframe.

Cause

One student was a medical student, and the Student Financial Aid office was not informed timely from the medical school of the student's withdrawal. For the second student, there was a typographical error when returning the funds, and the remaining funds were returned subsequent to our discovery.

Recommendation

We recommend the University develop and implement policies to ensure both accuracy in returning funds, and communication between the medical school and the Student Financial Aid office.

Views of Responsible Officials and Planned Corrective Actions (Unaudited)

UNR Response

We agree and the Financial Aid Office has developed policies and procedures to ensure Title IV funds are returned in a timely manner. The Assistant Director of Financial Aid has been given this program responsibility. The Assistant Director of Financial Aid will have a report run each week to determine which students have withdrawn from the University and received Title IV Aid. The Financial Aid Office has discussed and is working closely with the Medical School to improve communications between the offices to ensure that each office is aware when a student withdrawals from the Medical School. The Coordinator of Medical School Records and Registration is responsible for notifying the Financial Aid Office in a timely manner when students drop or withdrawal from classes in order to adjust financial aid awards within the required federal guidelines.

Status

Repeat finding 2011-08.

STATUS OF PRIOR YEAR FINDINGS AND QUESTIONED COSTS - CONTINUED

Year ended June 30, 2011

FINDING 2010-08 - Special Tests and Provisions: Return of Title IV Funds for Withdrawn Students

Federal Programs

Department of Education Student Financial Assistance Cluster Award year ending June 30, 2010

Criteria or Specific Requirement

Per 34 CFR 668.22(g)(1)(i), the institution must return the total amount of unearned Title IV assistance calculated.

Condition

During our testing of student files at the University of Nevada, Reno we noted one instance where the amount calculated to be returned to the Common Origination and Disbursement (COD) service was \$1,252; however, the amount returned was \$0, and the amount calculated to be returned to Education Loan Management (ELM) resources was \$1,622; however, the amount returned was \$1,252.

Questioned Costs

\$1,622

Context

University of Nevada, Reno had one instance of 74 students tested where amounts calculated for return varied from the amounts actually returned.

Effect

Title IV funds calculated and required to be returned to the Department of Education varied from the amounts actually returned until after our audit testing was completed.

Cause

The amounts calculated for return were not properly submitted timely.

Recommendation

We recommend the University develop and implement policies to improve the review of amounts to be returned compared to actual funds returned and the timing of the returns.

Views of Responsible Officials and Planned Corrective Actions (Unaudited)

After reviewing the student's file in question and pulling their record it was determined that the funds were properly returned to COD and ELM. The student's Pell Grant of \$1,252 was returned to COD. The same dollar amount of \$1,252 was returned to ELM for the student's loan. The correct amount to be returned to ELM should have been \$1,622. The additional \$370 was returned to ELM in June 2010 as a result of this finding.

The Financial Aid Office will run a report on a weekly basis to determine which students have withdrawn from the University and received Title IV Aid. The Financial Aid Office will adjust the student's aid in COD once the Return to Title IV calculation is done. The Financial Aid Office is working closely with the Assistant Director, Sponsored Projects Post-Award to ensure that Title IV funds are returned within the required timeframe. The offices are working and communicating together to ensure compliance with Return of Title IV Aid and cash management regulations.

Status

Corrective action taken.

STATUS OF PRIOR YEAR FINDINGS AND QUESTIONED COSTS - CONTINUED

Year ended June 30, 2011

FINDING 2010-09 - Student Loan Repayments - Perkins Loans

Federal Programs
Department of Education
CFDA 84.038 Federal Perkins Loans
Award year ending June 30, 2010

Criteria or Specific Requirement

Pursuant to Code of Federal Regulations 674.43 – An institution must send the first overdue notice within 15 days after the due date if the institution has not received a payment, a request for deferment; or a request for postponement or for cancellation. If the borrower does not satisfactorily respond to the first overdue notice, the institution shall continue to contact the borrower, in the timeframe described below, until the borrower makes satisfactory repayment arrangements or demonstrates entitlement to deferment, postponement, or cancellation. The institution shall send a second overdue notice within 30 days after the first overdue notice is sent. The institution shall send a final demand letter within 15 days after the second overdue notice. This letter must inform the borrower that unless the institution receives a payment or a request for deferment, postponement, or cancellation within 30 days of the date of the letter, it will refer the account for collection or litigation, and will report the default to a credit bureau. Prior to referring the account to collections, the institution shall attempt to contact the borrower by telephone.

Condition

We noted that the University of Nevada, Reno, during its processing of Federal Perkins Loans, failed to produce and send the required notifications for overdue Perkins loans. Additionally, documentation was not provided that would support the institution contacting the borrower by telephone.

Questioned Costs

\$0

Context

For twenty-three of the twenty-four students chosen for testing at the University of Nevada, Reno, we noted that the required communications were not completed timely or at all.

Effect

The University does not consistently comply with the specific requirements of Federal Regulations with respect to student loan repayments.

Cause

The notifications were not sent timely by the University and documentation of any telephone contact is not maintained.

Recommendation

We recommend the University develop policies and procedures to ensure timely notifications are sent. In addition, the University should consider reviewing overall process related to management of outstanding Perkins loans. Attention should be given to appropriate ownership and monitoring controls for the overall process.

STATUS OF PRIOR YEAR FINDINGS AND QUESTIONED COSTS - CONTINUED

Year ended June 30, 2011

FINDING 2010-09 - Student Loan Repayments - Perkins Loans - Continued

Views of Responsible Officials and Planned Corrective Actions (Unaudited)

UNR Response

We agree and note that this finding was made in the 2009 audit. The Manager of Student Accounting became aware of this finding at the end of December 2009 when the previous audit was released. Starting in January of 2010, we implemented new procedures and began sending letters to all delinquent accounts. The University has developed written policies and procedures and assigned proper task completion and oversight responsibility to ensure that timely notifications are sent to delinquent borrowers. The two loan personnel shall be held responsible to carry out the tasks of creating and mailing the letters and the Manager of Student Accounting shall monitor these activities by reviewing the Management Assignment Report to ensure that they are being carried out as assigned.

Letters are to be sent within 15 days of a borrower becoming delinquent. A second correspondence shall be sent 30 days from the first delinquency notice and a third and final demand letter shall be sent within 15 days from the second giving the borrower 30 days to respond. This letter will inform the borrower that unless the institution receives a payment or a request for deferment, postponement or cancellation within 30 days of the date of the letter, the University will refer the account for collection or litigation and will report the default to a credit bureau. If no response is received within the 30 days, the loan personnel will attempt to contact the borrower by phone prior to taking further action. Proper documentation of the phone contact attempts are to be recorded in the loan software application by utilizing the documentation selections under the Collections section within the loan accounting program.

Status

Repeat finding 2011-19.

FINDING 2010-10 - Student Loan Repayments - Perkins Loans

Federal Programs
Department of Education
CFDA 84.038
Award year ending June 30, 2010

Criteria or Specific Requirement

Per CFR34 674.45 the institution, as part of the collection activities, must provide the borrower with information on the availability of the Student Loan Ombudsman's office.

Condition

We noted that the University of Nevada, Reno maintained no documented communication with borrowers informing them of the Student Loan Ombudsman's office.

Questioned Costs

\$0

Context

For twenty-three of twenty-four students selected for testing, there was no documentation of communication with the borrower informing them of the Student Loan Ombudsman's office.

STATUS OF PRIOR YEAR FINDINGS AND QUESTIONED COSTS - CONTINUED

Year ended June 30, 2011

FINDING 2010-10 - Student Loan Repayments - Perkins Loans - Continued

Effect

The University does not consistently comply with the specific requirements of Federal Regulations with respect to student loan repayments.

Cause

University staff appeared unaware of this communication requirement.

Recommendation

We recommend the University review borrower communication requirements related to student loan repayments and adequately train the loan processing staff.

Views of Responsible Officials and Planned Corrective Actions (Unaudited)

UNR Response

The University agrees with this finding and has revised the delinquency letters to include the notification of the Student Ombudsman Office. The Manager of Student Accounting has obtained the latest update of the FSA Handbook Managing Campus-Based Programs and will use this as a guide for training and updating all the business practices, correspondence and communication efforts with the borrower. Each year that this handbook is updated, we will conduct a review of our business practices, make updates per regulation changes and conduct training with the loan department personnel.

Status

Repeat finding 2011-20.

FINDING 2010-11 - Student Loan Repayments - Perkins Loans

Federal Programs
Department of Education
CFDA 84.038
Award year ending June 30, 2010

Criteria or Specific Requirement

Per 34 CFR 674.45 if a borrower does not respond to the final demand letter or the subsequent telephone contact, the institution shall engage a collection firm to collect the account. If the collection firm does not succeed in converting the account to regular payment status within twelve months, the institution shall place the account with a different firm.

Condition

We noted the University of Nevada, Reno did not attempt to collect using Institutional personnel or a collection firm for the first or second attempt to collect.

Questioned Costs

\$0

Context

During our testing we noted fifteen of fifteen borrowers that should be in the first phase of collection were not referred to a collection firm. Additionally, we noted seven of seven borrowers that should be in the second phase of collection were not referred to a second collection firm.

STATUS OF PRIOR YEAR FINDINGS AND QUESTIONED COSTS - CONTINUED

Year ended June 30, 2011

FINDING 2010-11 - Student Loan Repayments - Perkins Loans - Continued

Effect

The University does not comply with the specific requirements of Federal Regulations with respect to collection efforts.

Cause

University staff failed to actively monitor loan status and engage collection firms or use existing personnel to attempt to collect loans in default.

Recommendation

We recommend the University dedicate additional resources to monitor borrower loan status to help ensure compliance with the Federal Regulations as they relate to collection proceedings.

Views of Responsible Officials and Planned Corrective Actions (Unaudited)

UNR Response

The University agrees with the findings and has taken appropriate steps to ensure that accounts are actively monitored and that delinquent accounts are sent to collections after all University attempts to collect have failed. The loan personnel will print off the Management Assignment Report on the 15th and the 30th of each month to evaluate and verify each delinquent account to determine if appropriate arrangements for repayment, deferment, forbearance, postponement or loan cancellation have been made. For those who have not made appropriate arrangements and have not responded to the final demand letter or the follow-up telephone contact, the loan personnel will report the default to the credit bureau and forward the account to one of the three collection firms that we contract with. If the collection firm cannot convert the account to regular repayment status by the end of 12 months and the borrower does not qualify for forbearance, deferment or cancellation, the collection firm will return the account to the University. At such time, the Manager of Student Accounting will review the account and determine what course of action to take — either litigate or make a second effort to collect. If the second assignment is unsuccessful, then the loans personnel will continue to make yearly efforts to collect until the loan is recovered, assigned to the Department of Education or the loan is written off.

The Manager of Student Accounting will be responsible for reviewing the Management Assignment Reports on a monthly basis to ensure that the loan personnel are following through with the referral of delinquent accounts to collection agencies as required.

Status

Repeat finding 2011-21.

FINDING 2010-12 - Student Loan Repayments - Perkins Loans

Federal Programs
Department of Education
CFDA 84.038
Award year ending June 30, 2010

Criteria or Specific Requirement

Per 34 CFR 674.34, a borrower need not repay principal, and interest does not accrue, for periods of up to one year at a time that, collectively, does not exceed three years, during which the borrower is suffering an economic hardship, if the borrower provides documentation satisfactory to the institution showing that the borrower is within certain categories.

STATUS OF PRIOR YEAR FINDINGS AND QUESTIONED COSTS - CONTINUED

Year ended June 30, 2011

FINDING 2010-12 - Student Loan Repayments - Perkins Loans - Continued

Condition

We noted the University of Nevada, Reno did not maintain deferral documentation for a borrower.

Questioned Costs

\$0

Context

For one of thirty loan deferments selected for testing, we noted no documentation was maintained for why the borrower was in deferment status.

Effect

The University does not consistently comply with the specific requirements of Federal Regulations with respect to loan deferments.

Cause

Documentation was not maintained to verify deferment status.

Recommendation

We recommend the University allocate resources to better maintain student files and communications.

Views of Responsible Officials and Planned Corrective Actions (Unaudited)

UNR Response

We agree with the finding. The Loan Department will ensure that printed or electronic documentation to support the conversion of any account to deferment status will be maintained in the individual student loan files.

Status

Corrective action taken.

FINDING 2010-13 - Student Loan Repayments - Perkins Loans

Federal Programs
Department of Education
CFDA 84.038
Award year ending June 30, 2010

Criteria or Specific Requirement

Per 34 CFR 674.42, an institution must ensure that exit counseling is conducted with each borrower either in person, by audiovisual presentation, or by interactive electronic means. The institution must ensure that exit counseling is conducted shortly before the borrower ceases at least half-time study at the institution.

Condition

We noted the University of Nevada, Reno failed to perform the required exit counseling for certain students.

Questioned Costs

\$0

STATUS OF PRIOR YEAR FINDINGS AND QUESTIONED COSTS - CONTINUED

Year ended June 30, 2011

FINDING 2010-13 - Student Loan Repayments - Perkins Loans - Continued

Context

For four of twelve borrowers chosen for testing we noted that exit counseling had not been performed or documentation was not maintained to verify it had occurred.

Effect

The University is required to provide exit counseling and maintain documentation of it.

Cause

The exit counseling had not been performed.

Recommendation

We recommend the University monitor loans more closely in an effort to ensure compliance with Federal Regulations.

Views of Responsible Officials and Planned Corrective Actions (Unaudited)

UNR Response

The University agrees with the findings and will monitor enrollment and pending graduation of students to ensure that exit interviews are completed. During the fall of 2009, the processes and procedures for reviewing accounts and performing exit interviews were not followed due to lack of training. The University has taken steps to ensure that the loan personnel have been adequately trained and understand the timelines and requirements.

The Manager of Student Accounting will run a report in October and February after the last date to withdraw from courses and in November and March of each year to determine graduating students and students who are no longer enrolled at the University. The loan personnel will send out letters to each student requesting the student to come in to complete their exit interview. The loan personnel will conduct the exit counseling in person with the borrower and will have the borrower sign and date the exit interview verification form and file the original in the borrowers file. If no response is received from the student by the end of December, for the fall semester, or May, for the spring semester, the loan personnel will mail the exit interview material to the last known address of borrower and document when and where sent.

The Manager of Student Accounting will be responsible for providing oversight of this process to ensure that accounts are being reviewed for attendance requirements and that the exit interviews are being conducted as required.

Status

Repeat finding 2011-23.

FINDING 2010-14 - Student Loan Repayments - Perkins Loans

Federal Programs
Department of Education
CFDA 84.038
Award year ending June 30, 2010

STATUS OF PRIOR YEAR FINDINGS AND QUESTIONED COSTS - CONTINUED

Year ended June 30, 2011

FINDING 2010-14 - Student Loan Repayments - Perkins Loans - Continued

Criteria or Specific Requirement

Per 34 CFR 674.42, the institution shall contact the borrower for the first time ninety days after the commencement of any grace period. The institution shall at this time remind the borrower of his or her responsibility to comply with the terms of the loans and shall send the borrower information about the total amount outstanding on the loan, including principal and interest, and the date and amount of the next required payment.

Condition

We noted the University of Nevada, Reno failed to maintain documentation of this communication.

Questioned Costs

\$0

Context

For five of fifteen borrowers selected for testing, we noted documentation of the required communication was not maintained.

Effect

The University does not consistently comply with the specific requirements of Federal Regulations with respect to student loan repayments.

Cause

The communications were not maintained by the University.

Recommendation

We recommend the University allocate resources to better maintain student files and communications.

Views of Responsible Officials and Planned Corrective Actions (Unaudited)

UNR Response

UNR recognizes that the prescribed numbers of communications were not documented or sent to the borrowers who entered into the grace period during the fall of 2009. An error occurred in the recording of the actual last date of attendance instead of the date that the loan personnel became aware of non-attendance. This back-dating was a one-time error and has since been corrected.

To ensure that the prescribed number of communications are generated during the correct time periods, the loan personnel will run reports to monitor enrollment after the withdrawal date and prior to the semester end dates to ensure that the borrowers' accounts reflects an accurate commencement of the grace period. The loan personnel will record the commencement date as the date they become aware of the borrowers' non-attendance or reduction in attendance for those accounts that prior knowledge of non-attendance was not known in advance.

Status

Repeat finding 2011-24.

STATUS OF PRIOR YEAR FINDINGS AND QUESTIONED COSTS - CONTINUED

Year ended June 30, 2011

FINDING 2010-15 - Loan Disbursement Notification Requirements

Federal Programs
Department of Education
CFDA 84.032
Award year ending June 30, 2010

Criteria or Specific Requirement

Per CFR 668.165, before an institution disburses program funds for any award year, the institution must notify a student of the amount of funds that the student or his or her parent can expect to receive under each program, and how and when those funds will be disbursed. If those funds include Direct Loan or FFEL Program funds, the notice must indicate which funds are from subsidized loans and which are from unsubsidized loans.

The institution must provide the notice described in writing:

- No earlier than 30 days before, and no later than 30 days after, crediting the student's account at the institution, if the institution obtains affirmative confirmation from the student under paragraph (a)(6)(i) of this section; or
- No earlier than 30 days before, and no later than seven days after, crediting the student account at the institution, if the institution does not obtain affirmative confirmation from the student under paragraph (a)(6)(i) of this section.

Condition

The College of Southern Nevada was unable to provide documentation support of the required communication for the Fall 2009 semester.

Questioned Costs

\$0

Context

For thirteen of thirteen students selected for testing at the College of Southern Nevada, the required communication documentation could not be supported and therefore concluded that the communication did not occur.

Effect

The University does not comply with the specific requirements of Federal Regulations with respect to communications with students.

Cause

The communications were not sent by the University.

Recommendation

We recommend the University develop policies and procedures to ensure these required communications are sent to all students receiving FFEL funds.

STATUS OF PRIOR YEAR FINDINGS AND QUESTIONED COSTS - CONTINUED

Year ended June 30, 2011

FINDING 2010-15 - Loan Disbursement Notification Requirements - Continued

Views of Responsible Officials and Planned Corrective Actions (Unaudited)

CSN Response

CSN concurs with this recommendation. The department was unable to substantiate that the appropriate student notifications were made due to the fact that e-mail communications had been inadvertently cleared out of the system. To avoid a similar circumstance in the future, the department has developed protocols and procedures to ensure that student notifications are maintained by utilizing a three-pronged redundancy approach to records retention: 1) The e-mail is sent to the student; 2) The e-mail is stored as a Word document and maintained in the department's archive on the system network (easily retrievable); and 3) An Excel worksheet identifying when the student e-mail was sent is maintained by the department.

The revised procedures were implemented Spring semester 2010. Beginning Fall semester 2011, this student notification communication will be maintained in the College's new information system as a part of the recipient's permanent financial aid record.

Status

Repeat finding 2011-15.

FINDING 2010-16 - Eligibility

Federal Programs

Workforce Investment Act Cluster

University of Nevada, Reno: CFDA 17.259 (Award ARRA-09-UNR-OS).

Criteria or Specific Requirement

Per 20 CFR 664.200, eligible youth are those that meet a specific age range, low income, and have certain barriers to employment such as homeless youth, deficient in basic literacy skills or requires additional assistance among others.

Condition

We noted the University of Nevada, Reno allowed youth that did not have barrier to employment join the program.

Questioned Costs

\$2,048

Context

Five of twenty-three program participants that were selected for testing did not show any barriers to employment.

Effect

Failure to properly determine eligibility could lead to loss of grant funding.

STATUS OF PRIOR YEAR FINDINGS AND QUESTIONED COSTS - CONTINUED

Year ended June 30, 2011

FINDING 2010-16 - Eligibility - Continued

Cause

Miscommunication between the prime recipient and University personnel led the responsible party to believe participants may be either low income or have a barrier to employment, instead of requiring both.

Recommendation

We recommend the University implement procedures to compare the grant award to the respective Federal Regulations.

Views of Responsible Officials and Planned Corrective Actions (Unaudited)

UNR Response

We agree with this finding. Our current procedures require signatures of the college dean, department chair and the principal investigator(s) on the internal document, OSP-1, that confirms their acceptance of the scope of work and states that they acknowledge and agree to comply with the terms and conditions of the award upon acceptance of the award by the University. This responsibility is in the P.I. Handbook and a link to this site will be added to the Notice of Award that is sent to the P.I. upon account set-up, effective immediately.

Status

Corrective action taken.

FINDING 2010-17 - Cost Allocation

Federal Programs
TRIO Cluster
University of Nevada, Reno
CFDA 84.047 (Awards P047A070238-10, P047A080239-10

Criteria or Specific Requirement

OMB Circular A-21, Subpart C, 4(a) states that a cost is allocable to a sponsored agreement of it is incurred solely to advance the work under that sponsored agreement.

Condition

We noted the University of Nevada, Reno incorrectly allocated payroll expenses between grants and hours worked under a grant were excluded from expenses.

Questioned Costs

\$112

Context

For three of sixty-nine payroll transactions tested we noted that two were allocated to the wrong grants and one failed to include all of the hours actually worked under the grant.

STATUS OF PRIOR YEAR FINDINGS AND QUESTIONED COSTS - CONTINUED

Year ended June 30, 2011

FINDING 2010-17 - Cost Allocation - Continued

Effect

Failure of the Institution to properly allocate expenses between grants could result in over/understatement of expenses and result in loss of federal grants.

Cause

The University improperly allocated expenses to grants and did not include all hours worked under a grant.

Recommendation

We recommend the Institution implement policies and procedures to ensure there is appropriate review of journal entries prior to posting.

Views of Responsible Officials and Planned Corrective Actions (Unaudited)

UNR Response

The allocation error occurred at the departmental level on student employee timesheets. Specifically, the timesheets that the department submitted to the payroll office did not accurately reflect the number of hours listed on employee timecards per project. This is a separate process from the effort reporting process required of salaried employees.

While the topic of allocation is currently covered in the mandatory effort reporting and grants management training sessions conducted by the Office of Sponsored Projects, the circumstances surrounding this finding will be emphasized and covered in detail to reinforce that wages must be allocated to the correct sponsored project.

Status

Corrective action taken.

FINDING 2010-18 - Special Tests and Provisions

Federal Programs

Workforce Investment Act Cluster

University of Nevada, Reno: CFDA 17.259 (Awards ARRA-09-UNR-OS and ARRA009-UNR).

Criteria or Specific Requirement

Per the 2010 OMB Compliance Supplement, part (3); subpart (M), the University must separately identify to each subrecipient, and document at the time of the sub-award and disbursement of funds, the Federal award number, CFDA number, and the amount of ARRA funds.

Condition

We noted the University of Nevada, Reno did not communicate to the subrecipient the funding was ARRA-related at time of disbursement.

Questioned Costs

\$0

STATUS OF PRIOR YEAR FINDINGS AND QUESTIONED COSTS - CONTINUED

Year ended June 30, 2011

FINDING 2010-18 - Special Tests and Provisions - Continued

Context

For two of two subrecipient payments tested, it was determined the subrecipient was not notified again that the funding source was ARRA.

Effect

The Institution failed to communicate certain required information to its subrecipient.

Cause

Responsible parties did not appear to be aware of the communication requirements related to ARRA.

Recommendation

We recommend the University implement procedures to better train University personnel on communication requirements specific to ARRA.

Views of Responsible Officials and Planned Corrective Actions (Unaudited)

UNR Response

It is the policy of OSP to communicate the ARRA requirements to the sub-recipients upon disbursement of funds in the sub-award agreement. OSP staff is informed and provided with the web links to obtain information on ARRA requirements, staying abreast of any new developments, procedures or reporting. OSP has a designated analyst to receive, disseminate and train staff on ARRA issues, as well as communicate via mail list-servers.

Status

Corrective action taken.